Orber Application

version 3.6

Typeset in \LaTeX from SGML source using the DOCBUILDER 3.3.2 Document System.

Contents

| 1 | The C | Orber Application | 1 |
|---|--------|---|----|
| | 1.1 | Content Overview | 1 |
| | 1.2 | Brief Description of the User's Guide | 1 |
| | | 1.2.1 ORB Kernel and IIOP Support | 2 |
| | | 1.2.2 Interface Repository | 2 |
| | | 1.2.3 IDL to Erlang Mapping | 2 |
| | | 1.2.4 CosNaming Service | 2 |
| | | 1.2.5 Resolving Initial References from Java or C++ | 2 |
| | | 1.2.6 Orber Stub/Skeleton | 2 |
| | | 1.2.7 CORBA Exceptions | 2 |
| | | 1.2.8 Interceptors | 2 |
| | | 1.2.9 OrberWeb | 2 |
| | | 1.2.10 Debugging | 3 |
| 2 | Introd | duction to Orber and the IFR | 5 |
| | 2.1 | Introduction to Orber | 5 |
| | | 2.1.1 Overview | 5 |
| | 2.2 | The Orber Application | 7 |
| | | 2.2.1 ORB Kernel and IIOP | 7 |
| | | 2.2.2 The Object Request Broker (ORB) | 8 |
| | | 2.2.3 Internet Inter-Object Protocol (IIOP) | 9 |
| | 2.3 | | 10 |
| | | | 10 |

| 3 | Instal | nstalling Orber | | | | |
|---|--------|--|----|--|--|--|
| | 3.1 | Installation Process | 11 | | | |
| | | 3.1.1 Preparation | 11 | | | |
| | | 3.1.2 Jump Start Orber | 12 | | | |
| | | 3.1.3 Install Single Node Orber | 12 | | | |
| | | 3.1.4 Install RAM Based Multi Node Orber | 13 | | | |
| | | 3.1.5 Install Disc Based Multi Node Orber | 13 | | | |
| | | 3.1.6 Running Java clients against Orber | 14 | | | |
| | 3.2 | Configuration | 14 | | | |
| | | 3.2.1 Orber Environment Flags | 18 | | | |
| | 3.3 | Firewall Configuration | 20 | | | |
| | 3.4 | Interface Configuration | 21 | | | |
| 4 | OMG | IDL to Erlang Mapping | 23 | | | |
| | 4.1 | OMG IDL to Erlang Mapping - Overview | 23 | | | |
| | 4.2 | OMG IDL Mapping Elements | 23 | | | |
| | 4.3 | Getting Started | 24 | | | |
| | 4.4 | Basic OMG IDL Types | 24 | | | |
| | 4.5 | Template OMG IDL Types and Complex Declarators | 25 | | | |
| | | 4.5.1 String/WString Data Types | 26 | | | |
| | | 4.5.2 Sequence Data Type | 26 | | | |
| | | 4.5.3 Array Data Type | 26 | | | |
| | | 4.5.4 Fixed Data Type | 27 | | | |
| | 4.6 | Constructed OMG IDL Types | 28 | | | |
| | | 4.6.1 Struct Data Type | 28 | | | |
| | | 4.6.2 Enum Data Type | 28 | | | |
| | | 4.6.3 Union Data Type | 29 | | | |
| | 4.7 | Scoped Names and Generated Files | 31 | | | |
| | | 4.7.1 Scoped Names | 31 | | | |
| | | 4.7.2 Generated Files | 33 | | | |
| | 4.8 | Typecode, Identity and Name Access Functions | 34 | | | |
| | 4.9 | References to Constants | 35 | | | |
| | 4.10 | References to Objects Defined in OMG IDL | 35 | | | |
| | 4.11 | Exceptions | 35 | | | |
| | 4.12 | Access to Attributes | 36 | | | |
| | 4.13 | Invocations of Operations | 36 | | | |
| | 4.14 | Implementing the DB Application | 37 | | | |
| | 4.15 | Reserved Compiler Names and Keywords | 42 | | | |
| | 4.16 | Type Code Representation | 43 | | | |

| 5 | CosN | Jaming Service | 45 |
|---|-------|--|----|
| | 5.1 | Overview of the CosNaming Service | 45 |
| | 5.2 | The Basic Use-cases of the Naming Service | 47 |
| | | 5.2.1 Fetch Initial Reference to the Naming Service | 47 |
| | | 5.2.2 Creating a Naming Context | 47 |
| | | 5.2.3 Binding and Unbinding Names to Objects | 48 |
| | | 5.2.4 Resolving a Name to an Object | 48 |
| | | 5.2.5 Listing the Bindings in a NamingContext | 48 |
| | | 5.2.6 Destroying a Naming Context | 49 |
| | 5.3 | Interoperable Naming Service | 49 |
| | | 5.3.1 IOR | 49 |
| | | 5.3.2 corbaloc | 50 |
| | | 5.3.3 corbaname | 51 |
| 6 | How | to use security in Orber | 53 |
| | 6.1 | Security in Orber | 53 |
| | | 6.1.1 Introduction | 53 |
| | | 6.1.2 Enable Usage of Secure Connections | 53 |
| | | 6.1.3 Configurations when Orber is Used on the Server Side | 53 |
| | | 6.1.4 Configurations when Orber is Used on the Client Side | 54 |
| 7 | Servi | ce Implementation | 57 |
| | 7.1 | Orber Examples | 57 |
| | | 7.1.1 A Tutorial on How to Create a SimpleSservice | 57 |
| | | 7.1.2 A Tutorial on How to Start Orber as Lightweight | 65 |
| | 7.2 | Orber Stubs/Skeletons | 66 |
| | | 7.2.1 Orber Stubs and Skeletons Description | 66 |
| 8 | COR | BA System and User Defined Exceptions | 73 |
| | 8.1 | System Exceptions | 73 |
| | | 8.1.1 Status Field | 73 |
| | | 8.1.2 Minor Field | 73 |
| | | 8.1.3 Supported System Exceptions | 74 |
| | 8.2 | User Defined Exceptions | 75 |
| | 8.3 | Throwing Exceptions | 75 |
| | 8.4 | Catching Exceptions | 76 |

| 9 | Orber | Interceptors | 77 |
|----|---------|---|-----|
| | 9.1 | Using Interceptors | 77 |
| | | 9.1.1 Configure Orber to Use Interceptors | 77 |
| | | 9.1.2 Creating Interceptors | 77 |
| | 9.2 | Interceptor Example | 79 |
| 10 | Tools, | Debugging and FAQ | 83 |
| | 10.1 | OrberWeb | 83 |
| | | 10.1.1 Using OrberWeb | 83 |
| | | 10.1.2 Starting OrberWeb | 92 |
| | 10.2 | Debugging | 92 |
| | | 10.2.1 Tools and FAQ | 92 |
| 11 | Orbe | r Reference Manual | 97 |
| | 11.1 | CosNaming | 112 |
| | 11.2 | CosNaming_BindingIterator | 115 |
| | 11.3 | CosNaming_NamingContext | 117 |
| | 11.4 | CosNaming_NamingContextExt | 121 |
| | 11.5 | Module_Interface | 123 |
| | 11.6 | any | 129 |
| | 11.7 | corba | 131 |
| | 11.8 | corba_object | 138 |
| | 11.9 | fixed | 141 |
| | 11.10 | interceptors | 143 |
| | 11.11 | lname | 148 |
| | 11.12 | lname_component | 150 |
| | 11.13 | orber | 152 |
| | 11.14 | orber_acl | 162 |
| | 11.15 | orber_diagnostics | 164 |
| | 11.16 | orber_ifr | |
| | 11.17 | orber_tc | 180 |
| Li | st of F | 'igures | 185 |
| Li | st of T | ables | 187 |
| Gl | lossar | v | 189 |

Chapter 1

The Orber Application

1.1 Content Overview

The Orber documentation is divided into three sections:

- PART ONE The User's Guide
 Description of the Orber Application including IDL-to-Erlang language mapping, services and a small tutorial demonstrating the development of a simple service.
- PART TWO Release Notes A concise history of Orber.
- PART THREE The Reference Manual A quick reference guide, including a brief description, to all the functions available in Orber.

1.2 Brief Description of the User's Guide

The User's Guide contains the following parts:

- ORB kernel and IIOP support
- Interface Repository
- IDL to Erlang mapping
- CosNaming Service
- Resolving initial reference from Java or C++
- Tutorial creating a simple service
- CORBA Exceptions
- Interceptors
- OrberWeb
- Debugging

1.2.1 ORB Kernel and IIOP Support

The ORB kernel which has IIOP support will allow the creation of persistent server objects in Erlang. These objects can also be accessed via Erlang and Java environments. For the moment a Java enabled ORB is needed to generate Java from IDL to use Java server objects (this has been tested using OrbixWeb).

1.2.2 Interface Repository

The IFR is an interface repository used for some type-checking when coding/decoding IIOP. The IFR is capable of storing all interfaces and declarations of OMG IDL.

1.2.3 IDL to Erlang Mapping

The OMG IDL mapping for Erlang, which is necessary to access the functionality of Orber, is described, The mapping structure is included as the basic and the constructed OMG IDL types references, invocations and Erlang characteristics. An example is also provided.

1.2.4 CosNaming Service

Orber contains a CosNaming compliant service.

1.2.5 Resolving Initial References from Java or C++

A couple of classes are added to Orber to simplify initial reference access from Java or C++.

Resolving initial reference from Java

A class with only one method which returns an *IOR* on the external string format to the INIT object (see "Interoperable Naming Service" specification).

Resolving initial reference from C++

A class (and header file) with only one method which returns an IOR on the external string format to the INIT object (see "Interoperable Naming Service" specification).

1.2.6 Orber Stub/Skeleton

An example which describes the API and behavior of Orber stubs and skeletons.

1.2.7 CORBA Exceptions

A listing of all system exceptions supported by Orber and how one should handle them. This chapter also describe how to generate user defined exceptions.

1.2.8 Interceptors

Descibes how to implement and activate interceptors.

1.2.9 OrberWeb

Offers the possibility to administrate and supervise Orber via a GUI.

1.2.10 Debugging

Descibes how to use different tools when debugging and/or developing new applications using Orber. Also includes a FAQ, which deal with the most common mistakes when using Orber.

Chapter 2

Introduction to Orber and the IFR

This chapter contains an introduction to Orber and the IFR (Interface Repository).

2.1 Introduction to Orber

2.1.1 Overview

The Orber application is a CORBA compliant Object Request Brokers (ORB), which provides CORBA functionality in an Erlang environment. Essentially, the ORB channels communication or transactions between nodes in a heterogeneous environment.

CORBA (Common Object Request Broker Architecture) provides an interface definition language allowing efficient system integration and also supplies standard specifications for some services.

The Orber application contains the following parts:

- ORB kernel and IIOP support
- Interface Repository
- Interface Definition Language Mapping for Erlang
- CosNaming Service

Benefits

Orber provides CORBA functionality in an Erlang environment that enables:

Platform interoperability and transparency

Orber enables communication between OTP applications or Erlang environment applications and other platforms; for example, Windows NT, Solaris etc, allowing platform transparency. This is especially helpful in situations where there are many users with different platforms. For example, booking airline tickets would require the airline database and hundreds of travel agents (who may not have the same platform) to book seats on flights.

• Application level interoperability and transparency

As Orber is a CORBA compliant application, its purpose is to provide interoperability and transparency on the application level. Orber simplifies the distributed system software by defining the environment as objects, which in effect, views everything as identical regardless of programming languages.

Previously, time-consuming programming was required to facilitate communication between different languages. However, with CORBA compliant Orber the Application Programmer is relieved of this task. This makes communication on an application level relatively transparent to the user.

Purpose and Dependencies

The system architecture and OTP dependencies of Orber are illustrated in figure 1 below:

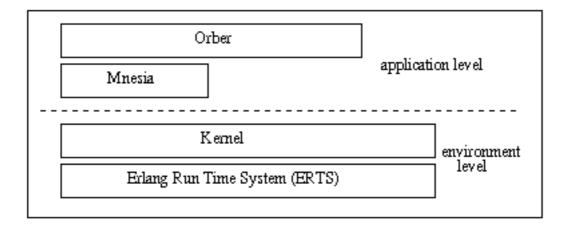


Figure 2.1: Figure 1: Orber Dependencies and Structure.

Orber is dependent on Mnesia (see the Mnesia documentation) - an Erlang database management application used to store object information.

Note:

Although Orber does not have a run-time application dependency to IC (an IDL compiler for Erlang), it is necessary when building services and applications. See the IC documentation for further details.

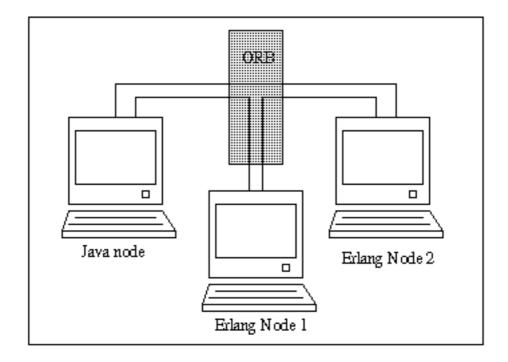


Figure 2.2: Figure 2: ORB interface between Java and Erlang Environment Nodes.

This simplified illustration in figure 2 demonstrates how Orber can facilitate communication in a heterogeneous environment. The Erlang Nodes running OTP and the other Node running applications written in Java can communicate via an *ORB* (Object Request Broker). Using Orber means that CORBA functions can be used to achive this communication.

For example, if one of the above nodes requests an object, it does not need to know if that object is located on the same, or different, Erlang or Java nodes. The ORB will channel the information creating platform and application transparency for the user.

Prerequisites

To fully understand the concepts presented in the documentation, it is recommended that the user is familiar with distributed programming and CORBA (Common Object Request Broker Architecture). Recommended reading includes *Open Telecom Platform Documentation Set* and *Concurrent Programming in Erlang*.

2.2 The Orber Application

2.2.1 ORB Kernel and IIOP

This chapter gives a brief overview of the ORB and its relation to objects in a distributed environment and the usage of Domains in Orber. Also Internet-Inter ORB Protocol (*IIOP*) is discussed and how this protocol facilitates communication between ORBs to allow the accessory of persistent server objects in Erlang.

2.2.2 The Object Request Broker (ORB)

An ORB kernel can be best described as the middle-ware, which creates relationships between clients and servers, but is defined by its interfaces. This allows transparency for the user, as they do not have to be aware of where the requested object is located. Thus, the programmer can work with any other platform provided that an IDL mapping and interfaces exist.

The IDL mapping which is described in a later chapter is the translator between other platforms, and languages. However, it is the ORB, which provides objects with a structure by which they can communicate with other objects.

ORBs intercept and direct messages from one object, pass this message using IIOP to another ORB, which then directs the message to the indicated object.

An ORB is the base on which interfaces, communication stubs and mapping can be built to enable communication between objects. Orber uses *domains* to group objects of different nodes

How the ORB provides communication is shown very simply in figure 1 below:

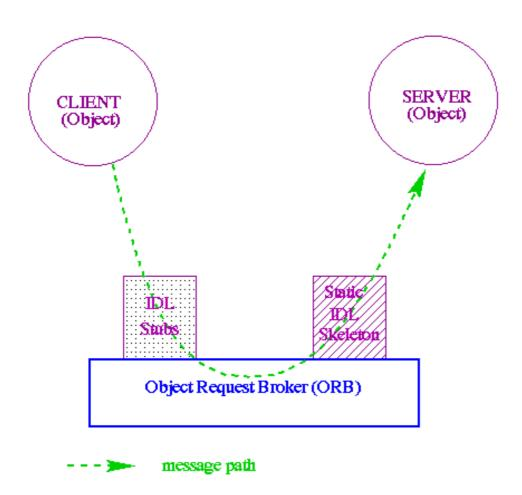


Figure 2.3: Figure 1: How the Object Request Broker works.

The domain in Orber gives an extra aspect to the distributed object environment as each domain has one ORB, but it is distributed over a number of object in different nodes. The domain binds objects on

nodes more closely than distributed objects in different domains. The advantage of a domain is that a faster communication exists between nodes and objects of the same domain. An internal communication protocol (other than IIOP) allows a more efficient communication between these objects.

Note:

Unlike objects, domains can only have one name so that no communication ambiguities exist between domains.

2.2.3 Internet Inter-Object Protocol (IIOP)

IIOP is a communication protocol developed by the OMG to facilitate communication in a distributed object-oriented environment.

Figure 2 below demonstrates how IIOP works between objects:

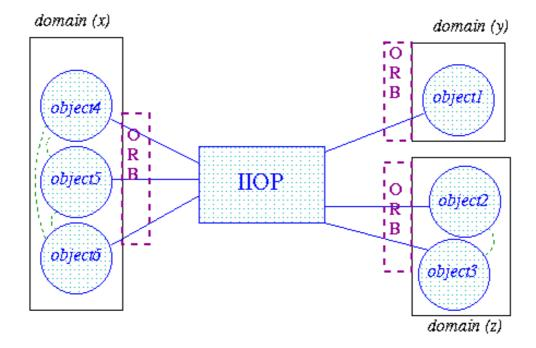


Figure 2.4: Figure 2: IIOP communication between domains and objects.

Note:

Within the Orber domains the objects communicate without using the IIOP. However, the user is unaware of the difference in protocols, as this difference is not visible.

2.3 Interface Repository

2.3.1 Interface Repository(IFR)

The IFR is an interface repository built on the Mnesia application. Orber uses the IFR for some type-checking when coding/decoding IIOP. The IFR is capable of storing all interfaces and declarations of OMG IDL.

The interface repository is mainly used for dynamical interfaces, and as none are currently supported this function is only really used for retrieving information about interfaces.

Functions relating to the manipulation of the IFR including, initialization of the IFR, as well as, locating, creating and destroying initial references are detailed further in the Manual Pages.

Chapter 3

Installing Orber

3.1 Installation Process

This chapter describes how to install Orber in an Erlang Environment.

3.1.1 Preparation

To begin with, you must decide if you want to run Orber as a:

- *Single node (non-distributed)* all communication with other Orber intsances and ORB's supplied by other vendors use the OMG GIOP protocol.
- *Multi node (distributed)* all Orber nodes, within the same domain, communicate via the Erlang distribution protocol. For all other Orber instances, i.e. not part of the same domain, and ORB's supplied by other vendors, the OMG GIOP protocol is used.

Which approach to use is highly implementation specific, but a few things you should consider:

- All nodes within an Orber domain should have the same security level.
- If the capacity is greater than load (volume of traffic) a single-node Orber might be a good solution
- In some cases the distributed system architecture requires a single-node Orber installation .
- A multi-node Orber makes it possible to load balance and create a more fault tolerant system. The Objects can also have a uniform view if you use distributed Mnesia tables.
- Since the GIOP protocol creates a larger overhead than the Erlang distribution protocol, the performance will be better when communicating with Objects within the same Orber domain compared with inter ORB communication (GIOP).

You also have to decide if you want Orber to store internal data using disc_copies and/or ram_copies. Which storage type you should depends if/how you intend to use Mnesia in your application. If you intend to use disc_copies you must start with creating a Mnesia schema, which contain information about the location of the Erlang nodes where Orber is planned to be run. For more background information, see the Mnesia documentation.

In some cases it is absolutely necessary to change the default configuration of Orber. For example, if two Orber-ORB's shall be able to communicate via GIOP, they must have a unique domain domain. Consult the configuration settings [page 14] section. If you encounter any problems; see the chapter about *Debugging* in this User's Guide.

3.1.2 Jump Start Orber

The easiest way to start Orber is to use orber: jump_start(Port), which start a single-node ORB with (most likely) a unique domain (i.e. "IP-number:Port"). This function may only be used during development and testing. For any other situation, install and start Orber as described in the following sections. The listen port, i.e. iiop_port configuration parameter, is set to the supplied Port.

Warning:

How Orber is configured when using orber: jump_start(Port) may change at any time without warning. Hence, this operation must not be used in systems delivered to a customer.

3.1.3 Install Single Node Orber

Since a single node Orber communicate via the OMG GIOP protocol it is not necessary to start the Erlang distribution (i.e. using -name/-sname).

If we use ram_copies there is no need for creating a disc based schema. Simply use:

```
erl> mnesia:start().
erl> corba:orb_init([{domain, "MyRAMSingleNodeORB"}]).
erl> orber:install([node()], [{ifr_storage_type, ram_copies}]).
erl> orber:start().
```

If you installation requires disc_copies you must begin with creating a Mnesia schema. Otherwise, the installation is similar to a RAM installation:

You can still choose to store the IFR data as ram_copies, but then the data must be re-installed (i.e. invoke orber:install/2) if the node is restarted. Hence, since the IFR data is rather static you should use disc_copies. For more information see the orber section in the reference manual.

If you do not need to change Orber's configuration you can skip orb_init/1 [page 131]. But, you *should* at least set the IIOP timeout parameters.

Note:

When starting Orber as lightweight, mnesia and orber:install/* are not required. You must, however, use the configuration [page 14] parameter lightweight.

3.1.4 Install RAM Based Multi Node Orber

Within a domain Orber uses the Erlang distribution protocol. Hence, you *must* start it first by, for example, using:

```
hostA> erl -sname nodeA
```

In this example, we assume that we want to use two nodes; nodeA and nodeB. Since Mnesia must know which other nodes should a part of the distribution we either need to add the Mnesia configuration parameter extra_db_nodes or use mnesia: change_config/2. To begin with, Mnesia must be started on all nodes before we can install Orber:

After that the above have been repeated on nodeB we must first make sure that both nodes will use the same domain name, then we can install Orber:

Note that you can only invoke orber:install/1/2 on one of the nodes. Now we can start Orber on the other node:

```
nodeB@hostB> corba:orb_init([{domain, "MyRAMMultiNodeORB"}]).
nodeB@hostB> orber:start().
```

3.1.5 Install Disc Based Multi Node Orber

As for RAM based multi-node Orber installations, the Erlang distribution must be started (e.g. erl -sname nodeA). The major difference is that when it is disc based a Mnesia schema must be created:

```
nodeA@hostA> mnesia:create_schema([nodeA@hostA, nodeB@hostB]).
nodeA@hostA> mnesia:start().
```

In this example, we assume that we want to use two nodes; nodeA and nodeB. Since it is not possible to create a schema on more than one node. Hence, all we have to do is to start Mnesia (i.e. invoke mnesia:start()) on nodeB.

After Mnesia have been started on all nodes, you must confirm that all nodes have the same domain name, then Orber is ready to be installed:

Note that you can only invoke orber:install/1/2 on one of the nodes. Now we can start Orber on the other node:

```
nodeB@hostB> corba:orb_init([{domain, "MyDiscMultiNodeORB"}]).
nodeB@hostB> orber:start().
```

3.1.6 Running Java clients against Orber.

If you intend to run Java clients and your Java ORB does not support the Interoperable Naming Service (INS), a specific

<OTP_INSTALLPATH>/lib/orber-<current-version>/priv

must be added to your *CLASSPATH* variable to allow Orber support for the initial references. For more information about INS, see the Name Service chapter in this User's Guide.

3.2 Configuration

It is essential that one configure Orber properly, to avoid, for example, malicious attacks and automatically terminate IIOP connections no longer in use. An easy way to extract information about Orber's configuration parameters is to invoke the operation orber: $\inf(1/2)$ [page 152]. Orber offer the following configuration parameters:

| Key | Range | Default |
|-------------------------------|-------------------------------------|----------------------------------|
| domain | string() | "ORBER" |
| iiop_port | integer() >= 0 | 4001 |
| nat_iiop_port | integer() > 0 | The same as iiop_port |
| iiop_out_ports | 0 {integer(),integer()} | 0 |
| iiop_max_fragments | $integer() > 0 \mid infinity$ | infinity |
| iiop_max_in_requests | $integer() > 0 \mid infinity$ | infinity |
| iiop_max_in_connections | integer() > 0 | infinity |
| iiop_backlog | integer() > 0 | 5 |
| iiop_packet_size | $integer() > 0 \mid infinity$ | infinity |
| ip_address | string() {multiple, [string()]} | All interfaces |
| ip_address_local | string() | Defined by the underlying system |
| nat_ip_address | string() {multiple, [string()]} | The same as ip_address |
| objectkeys_gc_time | $integer() > 0 \mid infinity$ | infinity |
| giop_version | $\{1,0\} \mid \{1,1\} \mid \{1,2\}$ | {1,1} |
| iiop_setup_connection_timeout | $integer() > 0 \mid infinity$ | infinity |
| iiop_connection_timeout | $integer() > 0 \mid infinity$ | infinity |
| iiop_in_connection_timeout | integer() > 0 infinity | infinity |
| iiop_timeout | integer() > 0 infinity | infinity |
| interceptors | {native, [atom()]} | - |
| local_interceptors | {native, [atom()]} | - |

continued ...

... continued

| lightweight | [string()] false | false |
|---------------------------|---|----------------------------------|
| orbInitRef | [string()] undefined | undefined |
| orbDefaultInitRef | string() undefined | undefined |
| orber_debug_level | 0 - 10 | 0 |
| flags | integer() >= 0 | 0 |
| iiop_acl | [{atom(), string()}] [{atom(), string(), [string()]}] | |
| secure | no ssl | no |
| iiop_ssl_port | integer() >= 0 | 4002 |
| iiop_ssl_backlog | integer() > 0 | 5 |
| iiop_ssl_ip_address_local | string() | Defined by the underlying system |
| nat_iiop_ssl_port | integer() > 0 | The same as iiop_ssl_port |
| ssl_server_cacertfile | string() | - |
| ssl_server_certfile | string() | - |
| ssl_server_verify | 0 1 2 | - |
| ssl_server_depth | integer() | - |
| ssl_server_password | string() | - |
| ssl_server_keyfile | string() | - |
| ssl_server_ciphers | string() | - |
| ssl_server_cachetimeout | integer() infinity | infinity |
| ssl_client_cacertfile | string() | - |
| ssl_client_certfile | string() | - |
| ssl_client_verify | 0 1 2 | - |
| ssl_client_depth | integer() | - |
| ssl_client_password | string() | - |
| ssl_client_keyfile | string() | - |
| ssl_client_ciphers | string() | - |
| ssl_client_cachetimeout | integer() infinity | infinity |

Table 3.1: Orber Configuration Parameters

Comments on the table 'Orber Configuration Parameters':

domain Since Orber domains, they are supposed to communicate via IIOP, *MUST* have unique names, communication will fail if two domains have the same name. The domain name *MAY NOT* contain ^G (i.e. \007).

iiop_port If set to 0 the OS will pick any vacant port.

*Note:*On a UNIX system it is preferable to have a IIOP port higher than 1023, since it is not recommended to run Erlang as a root user.

nat_iiop_port See also Firewall Configuration [page 20].

iiop_out_ports When set to 0 any available port will be used. If a range is specified, Orber will only use the local ports within the interval when trying to connect to another ORB (Orber acts as a client ORB). If all ports are in use communication will fail. Hence, it is *absolutely necessary* to set

iiop_connection_timeout as well. Otherwise, connections no longer in use will block further communication. If one use, for example, erl -orber iiop_out_ports "{5000,5020}", Orber will only use port 5000 to 5020 when connecting. If communicating via SSL, make sure you use a version that supports the local {port, Port} option. See also Firewall Configuration [page 20].

iiop_max_fragments Limits the number of IIOP fragments allowed per request.

iiop_max_in_requests Limits the number of concurrent incoming requests.

iiop_max_in_connections Limits the number of concurrent incoming connnections.

iiop_backlog Defines the maximum length the queue of pending incoming connections may grow to.

iiop_packet_size Defines the maximum size of incoming requests. If this limit is exceeded, the connection is closed.

- **ip_address** This option is used if orber only should listen on a specific ip interface on a multi-interface host or if exported IOR:s should contain multiple components. The value is the IPv4 or IPv6 address as a string.
- ip_address_local This option defines the default local interface Orber will use when connecting to another ORB via IIOP, i.e., Orber act as the client side ORB. The value is a IPv4 or IPv6 address as a string. It is possible to override ip_address_local by defining iiop_acl or passing the Orber generic interface Context. If this option is not used, the underlying will choose which interface to use. For more information, see the Interface Configuration [page 21] section.
- **nat_ip_address** The value is the ip address as a string (IPv4 or IPv6) or {multiple, IPList}. See also Firewall Configuration [page 20].
- **giop_version** Defines the default GIOP protocol version.
- *iiop_setup_connection_timeout* The value is an integer (seconds) or the atom infinity. This option is only valid for client-side connections. If this option is set, attempts to connect to other ORB's will timeout after the given time limit. Note, if the time limit is large the TCP protocol may timeout before the supplied value.
- iiop_connection_timeout The value is an integer (timeout in seconds between 0 and 1000000) or the atom infinity. This option is only valid for client object connections, i.e., will have no effect on server connections. Setting this option will cause client connections to be terminated, if and only if, there are no pending requests. If there are a client still waiting for a reply, Orber will try again after the given seceonds have passed. The main purpose for this option is to reduce the number of open connections; it is, for example, not necessary to keep a connection, only used once a day, open at all time.
- **iiop_in_connection_timeout** The same as for iiop_connection_timeout. The only difference is that this option only affects incoming connections (i.e. Orber act as server-side ORB.
- **iiop_timeout** The value is an integer (timeout in seconds between 0 and 1000000) or the atom infinity. This option is only valid on the client side. Setting this option, cause all intra-ORB requests to timeout and raise a system exception, e.g. TIMEOUT, if no replies are delivered within the given time limit.
- **local_interceptors** If defined, its value will be used when activating local interceptors via Orber Environment Flags [page 18]. If not defined, but the flag is set, Orber will use the value of the interceptors parameter.

- **lightweight** This option must be set if Orber is supposed to be started as lightweight. The value is a list of RemoteModifiers, equal to the orber:resolve_initial_references_remote/2 argument. The list must contain Orber nodes addresses, to which we have access and are not started as lightweight.
- orbInitRef Setting this option, e.g., erl -orber orbInitRef
 - [\"NameService=corbaloc::host.com/NameService\"], will alter the location from where corba:resolve_initial_references(Key) tries to find an object matching the given Key. The keys will also appear when invoking corba:list_initial_services(). This variable overrides orbDefaultInitRef
- orbDefaultInitRef If a matching Key for orbInitRef is not found, and this variable is set, it determines the location from where orber:resolve_initial_references(Key) tries to find an object matching the given Key. Usage: erl -orber orbDefaultInitRef \"corbaloc::host.com\".
- **orber_debug_level** The range is 0 to 10. Using level 10 is the most verbose configuration. This option will generate reports, using the error_logger, for abnormal situations. It is not recommended to use this option for delivered systems since some of the reports is not to be considered as errors. The main puropse is to assist during development.
- **flags** No flags are activated in the default case. The available configuration settings are described in Orber Environment Flags [page 18].
- iiop_acl This option must be actived by setting Orber Environment Flags [page 18] parameter. The value of this parameter shall be a list of [{Direction, Filter}] and/or [{Direction, Filter, [Interfaces]}]. The Direction, tcp_in, ssl_in, tcp_out or ssl_out, determines if the Access Control List (ACL) applies to incoming or outgoing connections and IIOP or IIOP over SSL. The Filter uses a extended format of Classless Inter Domain Routing (CIDR). For example, "123.123.10" limits the connection to that particular host, while "123.123.123.10/17" allows connections to or from any host equal to the 17 most significant bits. Orber also allow the user to specify a certain port or port range, for example, "123.123.10/17#4001" and "123.123.123.10/17#4001/5001" respectively. IPv4 or none compressed IPv6 strings are accepted.

The list of Interfaces, IPv4 or IPv6 strings, are currently only used for outgoing connections and may only contain *one* address. If set and access is granted, Orber will use that local interface when connecting to the other ORB. The module orber_acl provides operations for evaluating the access control for filters and addresses.

- **secure** Determines the security mode Orber will use, which is either no if it is an insecure domain or the type of security mechanism used. Currently, per default, Orber is compliant with CSIv1 level 0, which means IIOP via SSL/TLS. The security chapter later in this manual describes how to get security in Orber and how the options are used.
- *iiop_ssl_port* If set, the value must be an integer greater than zero and not equal to *iiop_port*.
- *iiop_ssl_backlog* Defines the maximum length the queue of pending incoming connections may grow to.
- iiop_sslip_address_local This option defines the default local interface Orber will use when connecting to another ORB via IIOP SSL, i.e., Orber act as the client side ORB. The value is a IPv4 or IPv6 address as a string. It is possible to override iiop_ssl_ip_address_local by defining iiop_acl or passing the Orber generic interface Context. If this option is not used, the underlying will choose which interface to use. For more information, see the Interface Configuration [page 21] section.

nat_iiop_ssl_port If set, the value must be an integer greater than zero.

ssl_server_cacertfile the file path to a server side CA certificate.

ssl_server_certfile The path to a file containing a chain of PEM encoded certificates.

ssl_server_verify The type of verification used by SSL during authentication of the other peer for incoming calls.

ssl_server_depth The SSL verification depth for outgoing calls.

ssl_server_password The server side key string.

ssl_server_keyfile The file path to a server side key.

ssl_server_ciphers The server side cipher string.

ssl_server_cachetimeout The server side cache timeout.

ssl_client_cacertfile The file path to a client side CA certificate.

ssl_client_certfile The path to a file containing a chain of PEM encoded certificates.

ssl_client_verify The type of verification used by SSL during authentication of the other peer for outgoing calls.

ssl_client_depth The SSL verification depth for incoming calls.

ssl_client_password The client side key string.

ssl_client_keyfile The file path to a client side key.

ssl_client_ciphers The client side cipher string.

ssl_client_cachetimeout The client side cache timeout.

It is possible to invoke operations using the extra timeout parameter:

```
erl> module_interface:function(ObjRef, Timeout, ..Arguments..).
erl> module_interface:function(ObjRef, [{timeout, Timeout}], ..Arguments..).
erl> module_interface:function(ObjRef, ..Arguments..).
```

The extra Timeout argument will override the configuration parameter <code>iiop_timeout</code>. It is, however, not possible to use <code>infinity</code> to override the Timeout parameter. The Timeout option is also valid for objects which resides within the same <code>Orber domain</code>.

The iiop_setup_connection_timeout, iiop_timeout, iiop_connection_timeout and iiop_in_connection_timeout variables should be used. The specified values is implementation specific, i.e., WAN or LAN, but they should range from iiop_setup_connection_timeout to iiop_connection_timeout.

To change these settings in the configuration file, the -config flag must be added to the erl command. See the Reference Manual config(4) for further information. The values can also be sent separately as options to the Erlang node when it is started, see the Reference Manual erl(1) for further information.

3.2.1 Orber Environment Flags

The Environment Flags allows the user to activate debugging facilities or change Orber's behavior. The latter may result in that Orber is no longer compliant with the OMG standard, which may be necessary when communicating with a non-compliant ORB.

| Hexadecimal Value | OMG Compliant | Description |
|-------------------|---------------|------------------------------|
| 0001 | no | Exclude CodeSet Component |
| 0002 | yes | Local Typechecking |
| 0004 | yes | Use Host Name in IOR |
| 0008 | yes | Enable NAT |
| 0020 | yes | Local Interceptors |
| 0080 | yes | Light IFR |
| 0100 | yes | Use IPv6 |
| 0200 | yes | EXIT Tolerance |
| 0400 | yes | Enable Incoming ACL |
| 0800 | yes | Enable Outgoing ACL |
| 1000 | yes | Use Current Interface in IOR |

Table 3.2: Orber Environment Flags

Any combination of the flags above may be used and changes the behavior as follows:

- Exclude CodeSet Component instruct Orber to exclude the CodeSet component in exported IOR:s. When activated, no negotiating regarding character and wide character conversions between the client and the server will occur. This flag will, most likely, cause problems if your IDL specification contains the datatypes wchar and/or wstring.
- Local Typechecking If activated, parameters, replies and raised exceptions will be checked to ensure that the data is correct. If an error occurs, the errorlogger is used to generate reports. One MAY NOT use this option for delivered systems due to the extra overhead. Since this option activates typechecking for all objects generated on the target node, it is also possible to use the option {local_typecheck, boolean()}, when invoking oe_create/2, oe_create_link/2, corba:create/4 or corba:create_link/4, to override the configuration parameter.
- *Use Host Name in IOR* normally Orber inserts the IP-number in IOR:s when they are exported. In some cases, this will cause the clients to open two connections instead of one.
- Enable NAT if this flag is set, it is possible to use the NAT (Network Address Translation) configuration parameters (nat_iiop_port, nat_iiop_ssl_port and nat_ip_address).
- Local Interceptors use interceptors for local invocations.
- *Light IFR* if the IFR is not explicitly used and this flag is set, Orber will use a minimal IFR to reduce memory usage and installation time.
- Use IPv6 when this option is activated, Orber will use IPv6 for inter-ORB communication.
- EXIT Tolerance servers will survive even though the call-back module caused an EXIT.
- *Enable Incoming ACL* activates access control for incoming connections.
- Enable Outgoing ACL activates access control for outgoing connections.
- *Use Current Interface in IOR* when set, Orber will add the interface the request came via to exported local IOR:s.

Invoking the operation orber:info/1/2 [page 152] will display the currently set flags in a readable way.

3.3 Firewall Configuration

Firewalls are used to protect objects from clients in other networks or sub-networks, but also to restrict which hosts internal objects may connect to (i.e. inbound protection and outbound protection). A firewall can limit access based on:

- Transport Level performs access control decisions based on address information in TCP headers.
- *Application Level* understands GIOP messages and the specific transport level inter-ORB Protocol supported e.g. IIOP.

This section describes how to configure a Transport Level firewall. It must have prior knowledge of the source to destination mappings, and conceptually has a configuration table containing tuples of the form: ({inhost:inport}, {outhost:outport}). If there are no port restrictions it is rather easy to configure the firewall. Otherwise, we must consider the following alternatives:

- *Incoming Requests* Orber only uses the port-numbers specified by the configration parameters *iiop_port* and *iiop_ssl_port*. Other ORB's may use several ports but it should be possible to change this behavior. Consult the other ORBs documentation.
- Outgoing Requests Most ORB's, Orber included, ask the OS to supply a vacant local port when connecting to the server-side ORB. It is possible to change this behavior when using Orber (i.e. set the configuration parameter <code>iiop_out_ports</code>).

Warning:

Using the option <code>iiop_out_ports</code> may result in that Orber runs out of valid ports numbers. For example, other applications may steal some of the ports or the number of concurrent outgoing connections to other ORBs may be higher than expected. To reduce, but not eliminate, the risk you should use <code>iiop_connection_timeout</code>.

Firewall configuration example:

If the communication take place via a TCP Firewall with NAT [page 21] (Network Address Translation), we must active this behavior and define the external address and/or ports.

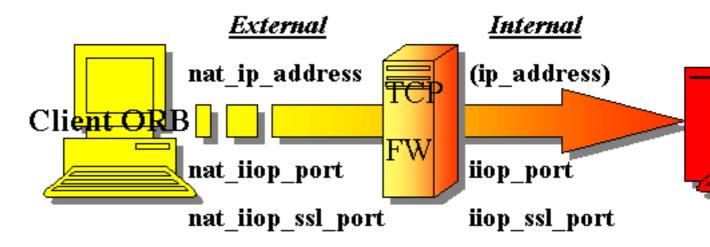


Figure 3.1: TCP Firewall With NAT

Using NAT makes it possible to use different host data for different network domains. This way we can share Internet Protocol address resources or obscure resources. To enable this feature the Enable NAT [page 18] flag must be set and nat_iiop_port, nat_iiop_ssl_port and nat_ip_address configured, which maps to iiop_port, iiop_ssl_port and ip_address respectively. Hence, the firewall must be configured to translate the external to the internal representation correctly.

3.4 Interface Configuration

In many cases it is sufficient to simply configre the undelying OS which local interfaces shall be used for all applications. But, in some cases it is required, due to, for example, the firewall configuration, that different local interfaces are used for different applications. Some times, it is even necessary to use a specific interface for a single CORBA object. This section describe how one can alter this in different ways.

The default behavior is that Orber lets the OS configuration decide which interface will be added in IOR:s exported to another ORB and the local interface used when connecting to another ORB (Orber act as client side ORB). The latter can be overridden by setting the configuration parameters <code>iiop_ssl_ip_address_local</code> and/or <code>ip_address_local</code>, which will affect IIOP via SSL and IIOP respectively. These parameters can be overridden by using the Orber generic <code>interface</code> Context or defining an ACL (Access Control List). The latter always takes precedence if a local interface is included (e.g. <code>[{tcp_out, "10.0.0.0/8", ["10.0.0.1"]}]</code>). If the interface is excluded (e.g. <code>[{tcp_out, "10.0.0.0/8"}]</code>), the interface chosen will, in the following order, be determined by <code>#'ServiceContext'{}</code>, <code>ip_address_local/iiop_ssl_ip_address_local</code> or the configuration of the underlying system.

Adding the interface context, for generated stubs/skeletons, is done in the following way:

It is also possible to add the context to corba:string_to_object/2, corba:resolve_initial_references/2, corba:resolve_initial_references_remote/3, corba:list_initial_services_remote/2, corba_object:not_existent/2, corba_object:not_existent/2 and corba_object:is_a/3. The operations exported by corba_object are affected if the supplied IOR is external. The function corba:string_to_object/2 might require the interface context if a corbaloc or a corbaloc string is passed (See the INS [page 49] chapter), while corba:resolve_initial_references_remote/3 and corba:list_initial_services_remote/2 always connect to another ORB and it might be necessary to add the context. The remaining corba operations are affected if calls are re-directed by setting the orbInitRef and/or orbDefaultInitRef configuration parameters. For more information, see the Reference Manual for each module.

Configuring which interface(s) that shall be used when exporting an IOR to another ORB, is determined by nat_ip_address, setting the flag 16#1000 [page 18] and ip_address, in that order. Orber listens for incoming connections either via all interfaces or the interface defined by ip_address. It is also possible to add and remove extra listen interfaces by using orber:add_listen_interface/2/3 and orber:remove_listen_interface/1. In this case one should set the 16#1000 flag and avoid using NAT parameters.

Chapter 4

OMG IDL to Erlang Mapping

4.1 OMG IDL to Erlang Mapping - Overview

The purpose of OMG IDL, *Interface Definition Language*, mapping is to act as translator between platforms and languages. An IDL specification is supposed to describe data types, object types etc.

CORBA is independent of the programming language used to construct clients or implementations. In order to use the ORB, it is necessary for programmers to know how to access ORB functionality from their programming languages. It translates different IDL constructs to a specific programming language. This chapter describes the mapping of OMG IDL constructs to the Erlang programming language.

4.2 OMG IDL Mapping Elements

A complete language mapping will allow the programmer to have access to all ORB functionality in a way that is convenient for a specified programming language.

All mapping must define the following elements:

- All OMG IDL basic and constructed types
- References to constants defined in OMG IDL
- References to objects defined in OMG IDL
- Invocations of operations, including passing of parameters and receiving of results
- Exceptions, including what happens when an operation raises an exception and how the exception parameters are accessed
- · Access to attributes
- Signatures for operations defined by the ORB, such as dynamic invocation interface, the object adapters etc.
- Scopes; OMG IDL has several levels of scopes, which are mapped to Erlang's two scopes.

4.3 Getting Started

To begin with, we should decide which type of objects (i.e. servers) we need and if two, or more, should export the same functionality. Let us assume that we want to create a system for DB (database) access for different kind of users. For example, anyone with a valid password may extract data, but only a few may update the DB. Usually, an application is defined within a module, and all global datatypes are defined on the top-level. To begin with we create a module and the interfaces we need:

```
// DB IDL
#ifndef _DB_IDL_
#define _DB_IDL_
// A module is simply a container
module DB {

    // An interface maps to a CORBA::Object.
    interface CommonUser {

    };

    // Inherit the Consumer interface
    interface Administrator : CommonUser {

    };

    interface Access {

    };

#endif
```

Since the Administrator should be able to do the same things as the CommonUser, the previous inherits from the latter. The Access interface will grant access to the DB. Now we are ready to define the functionality and data types we need. But, this requires that we know a little bit more about the OMG IDL.

Note:

The OMG defines a set of reserved case insensitive key-words, which may *NOT* be used as identifiers (e.g. module name). For more information, see Reserved Compiler Names and Keywords [page 42]

4.4 Basic OMG IDL Types

The OMG IDL mapping is strongly typed and, even if you have a good knowledge of CORBA types, it is essential to read carefully the following mapping to Erlang types.

The mapping of basic types is straightforward. Note that the OMG IDL double type is mapped to an Erlang float which does not support the full double value range.

| OMG IDL type | Erlang type | Note |
|--------------------|------------------------|---------------------------|
| float | Erlang float | |
| double | Erlang float | value range not supported |
| short | Erlang integer | -2^15 2^15-1 |
| unsigned short | Erlang integer | 0 2^16-1 |
| long | Erlang integer | -2^31 2^31-1 |
| unsigned long | Erlang integer | 0 2^32-1 |
| long long | Erlang integer | -2^63 2^63-1 |
| unsigned long long | Erlang integer | 0 2^64-1 |
| char | Erlang integer | ISO-8859-1 |
| wchar | Erlang integer | UTF-16 (ISO-10646-1:1993) |
| boolean | Erlang atom | true/false |
| octet | Erlang integer | |
| any | Erlang record | #any{typecode, value} |
| long double | Not supported | |
| Object | Orber object reference | Internal Representation |
| void | Erlang atom | ok |

Table 4.1: OMG IDL basic types

The any value is written as a record with the field typecode which contains the *Type Code* representation, see also the Type Code table [page 43], and the value field itself. Functions with return type void will return the atom ok.

4.5 Template OMG IDL Types and Complex Declarators

Constructed types all have native mappings as shown in the table below.

| Туре | IDL code | Maps to | Erlang code |
|----------|---|-------------------------|--|
| string | typedef string S; void op(in S a); | Erlang string | ok = op(Obj, "Hello World"), |
| wstring | typedef wstring S; void op(in S a); | Erlang list of Integers | ok = op(Obj, "Hello World"), |
| sequence | typedef sequence <long, 3=""> S; void op(in S a);</long,> | Erlang list | ok = op(Obj, [1, 2, 3]), |
| array | typedef string S[2]; void op(in S a); | Erlang tuple | ok = op(Obj, {"one", "two"}), |
| fixed | typedef fixed<3,2> myFixed; void op(in myFixed a); | Erlang tuple | MF = fixed:create(3, 2, 314), ok = op(Obj, MF), |

Table 4.2: OMG IDL Template and Complex Declarators

4.5.1 String/WString Data Types

A string consists of all possible 8-bit quantities except null. Most ORB:s uses, including Orber, the character set Latin-1 (ISO-8859-1). The wstring type is represented as a list of integers, where each integer represents a wide character. In this case Orber uses, as most other ORB:s, the UTF-16 (ISO-10646-1:1993) character set.

When defining a a string or wstring they can be of limited length or null terminated:

```
// Null terminated
typedef string myString;
typedef wstring myWString;
// Maximum length 10
typedef string<10> myString10;
typedef wstring<10> myWString10;
```

If we want to define a char/string or wchar/wstring constant, we can use octal (\OOO - one, two or three octal digits), hexadecimal (\xHH - one or two hexadecimal digits) and unicode (\uHHHH - one, two, three or four hexadecimal digits.) representation as well. For example:

```
const string SwedensBestSoccerTeam = "\101" "\x49" "\u004B";
const wstring SwedensBestHockeyTeam = L"\101\x49\u004B";
const char aChar = '\u004B';
const wchar aWchar = L'\u004C';
```

Naturally, we can use "Erlang", L"Rocks", 'A' and L'A' as well.

4.5.2 Sequence Data Type

A sequence can be defined to be of a maximum length or unbounded, and may contain Basic and Template types and scoped names:

```
typedef sequence <short, 1> aShortSequence;
typedef sequence <long> aLongSequence;
typedef sequence <aLongSequence> anEvenLongerSequence;
```

4.5.3 Array Data Type

Arrays are multidimensional, fixed-size arrays. The indices is language mapping specific, which is why one should not pass them as arguments to another ORB.

```
typedef long myMatrix[2][3];
```

4.5.4 Fixed Data Type

A Fixed Point literal consists of an integer part (decimal digits), decimal point and a fraction part (decimal digits), followed by a D or d. Either the integer part or the fraction part may be missing; the decimal point may be missing, but not d/D. The integer part must be a positive integer less than 32. The Fraction part must be a positive integer less than or equal to the Integer part.

```
const fixed myFixed1 = 3.14D;
const fixed myFixed2 = .14D;
const fixed myFixed3 = 0.14D;
const fixed myFixed4 = 3.D;
const fixed myFixed5 = 3D;

It is also possible to use unary (+-) and binary (+-*/) operators:
const fixed myFixed6 = 3D + 0.14D;
const fixed myFixed7 = -3.14D;
```

The Fixed Point examples above are, so called, *anonymous* definitions. In later CORBA specifications these have been deprecated as function parameters or return values. Hence, we strongly recommend that you do not use them. Instead, you should use:

```
typedef fixed<5,3> myFixed53;
const myFixed53 myFixed53constant = 03.140d;
typedef fixed<3,2> myFixed32;
const myFixed32 myFixed32constant = 3.14d;
myFixed53 foo(in myFixed32 MF); // OK
void bar(in fixed<5,3> MF); // Illegal
```

For more information, see Fixed [page 141] in Orber's Reference Manual.

Now we continue to work on our IDL specification. To begin with, we want to limit the size of the logon parameters (Id and password). Since the UserID and Password paremeters, only will be used when invoking operations on the Access interface, we may choose to define them within the scope that interface. To keep it simple our DB will contain employee information. Hence, as the DB key we choose an integer (EmployeeNo).

```
// DB IDL
#ifndef _DB_IDL_
#define _DB_IDL_
module DB {
   typedef unsigned long EmployeeNo;
   interface CommonUser {
      any lookup(in EmployeeNo ENo);
   };
   interface Administrator : CommonUser {
```

```
void delete(in EmployeeNo ENo);
};
interface Access {
    typedef string<10> UserID;
    typedef string<10> Password;
    CommonUser logon(in UserID ID, in Password PW);
};
#endif
```

But what should, for example, the lookup operation return? One option is to use the any data type. But, depending on what kind of data it encapsulates, this datatype can be rather expensive to use. We might find a solution to our problems among the Constructed IDL types.

4.6 Constructed OMG IDL Types

Constructed types all have native mappings as shown in the table below.

| Туре | IDL code | Maps to | Erlang code |
|--------|--|---------------|--|
| struct | struct myStruct { long a; short b; }; void op(in myStruct a); | Erlang record | ok = op(Obj, #'myStruct' {a=300, b=127}), |
| union | union myUnion switch(long) { case 1: long a; }; void op(in myUnion a); | Erlang record | ok = op(Obj, #'myUnion'{label=1, value=66}), |
| enum | enum myEnum {one, two}; void op(in myEnum a); | Erlang atom | ok = op(Obj, one), |

Table 4.3: OMG IDL constructed types

4.6.1 Struct Data Type

A struct may have Basic, Template, Scoped Names and Constructed types as members.

4.6.2 Enum Data Type

The maximum number of identifiers which may defined in an enumeration is 2. The order in which the identifiers are named in the specification of an enumeration defines the relative order of the identifiers.

4.6.3 Union Data Type

A union may consist of:

- Identifier
- Switch may be an integer, char, boolean, enum or scoped name.
- Body with or without a default case; may appear at most once.

A case label must match the defined type of the discriminator, and may only contain a default case if the values given in the non-default labels do not cover the entire range of the union's discriminant type. For example:

```
// Illegal default; all cases covered by
// non-default cases.
union BooleanUnion switch(boolean) {
  case TRUE: long TrueValue;
  case FALSE: long FalseValue;
  default: long DefaultValue;
};
// OK
union BooleanUnion2 switch(boolean) {
  case TRUE: long TrueValue;
  default: long DefaultValue;
};
```

It is not necessary to list all possible values of the union discriminator in the body. Hence, the value of a union is the value of the discriminator and, in given order, one of the following:

- 1. If the discriminator match a label, explicitly listed in a case statement, the value must be of the same type.
- 2. If the union contains a default label, the value must match the type of the default label.
- 3. No value. Orber then inserts the Erlang atom undefined in the value field when receiving a union from an external ORB.

The above can be summed up to:

```
// If the discriminator equals 1 or 2 the value
// is a long. Otherwise, the atom undefined.
union LongUnion switch(long) {
  case 1:
    case 2: long TrueValue;
};
// If the discriminator equals 1 or 2 the value
// is a long. Otherwise, a boolean.
union LongUnion2 switch(long) {
  case 1:
  case 2: long TrueValue;
  default: boolean DefaultValue;
};
```

Warning:

Every field in, for example, a struct must be initiated. Otherwise it will be set to the atom undefined, which Orber cannot encode when communicating via IIOP. In the example above, invoking the opertion with $\#'myStruct'\{a=300\}$ will fail (equal to $\#'myStruct'\{a=300\}$) b=undefined $\}$)

Now we can continue to work on our IDL specification. To begin with, we should determine the return value of the lookup operation. Since the any type can be rather expensive we can use a struct or a union instead. If we intend to return the same information about a employee every time we can use a struct. Let us assume that the DB contains the name, address, employee number and department.

```
// DB IDL
#ifndef _DB_IDL_
#define _DB_IDL_
module DB {
  typedef unsigned long EmployeeNo;
  enum Department {Department1, Department2};
  struct employee {
        EmployeeNo No;
        string Name;
        string Address;
        Department Dpt;
  };
  typedef employee EmployeeData;
  interface CommonUser {
     EmployeeData lookup(in EmployeeNo ENo);
  };
  interface Administrator : CommonUser {
     void delete(in EmployeeNo ENo);
  };
  interface Access {
      typedef string<10> UserID;
      typedef string<10> Password;
      // Since Administrator inherits from CommonUser
      // the returned Object can be of either type.
      CommonUser logon(in UserID ID, in Password PW);
  };
```

```
};
#endif
```

We can also define exceptions (i.e. not system exception) thrown by each interface. Since exceptions are thoroughly described in the chapter System and User Defined Exceptions [page 73], we choose not to. Hence, we are now ready to compile our IDL-file by invoking:

\$ erlc DB.idl

```
or:

$ erl
Erlang (BEAM) emulator version 5.1.1 [threads:0]

Eshell V5.1.1 (abort with ^G)
1> ic:gen('DB').
ok
2> halt().
```

The next step is to implement our servers. But, to be able to do that, we need to know how we can access data type definitions. For example, since a struct is mapped to an Erlang record we must include an hrl-file in our callback module.

4.7 Scoped Names and Generated Files

4.7.1 Scoped Names

Within a scope all identifiers must be unique. The following kinds of definitions form scopes in the OMG IDL:

- module
- interface
- operation
- valuetype
- struct
- union
- exception

For example, since enumerants do not form a scope, the following IDL code is not valid:

```
module MyModule {
    // 'two' is not unique
    enum MyEnum {one, two};
    enum MyOtherEnum {two, three};
};
```

But, since Erlang only has two levels of scope, *module* and *function*, the OMG IDL scope is mapped as follows:

- Function Scope used for constants, operations and attributes.
- Erlang Module Scope the Erlang module scope handles the remaining OMG IDL scopes.

An Erlang module, corresponding to an IDL global name, is derived by converting occurencies of "::" to underscore, and eliminating the leading "::". Hence, accessing MyEnum from another module, one use MyModule::MyEnum

For example, an operation foo defined in interface I, which is defined in module M, would be written in IDL as M::I::foo and as 'M_I':foo in Erlang - foo is the function name and 'M_I' is the name of the Erlang module. Applying this knowledge to a stripped version of the DB.idl gives:

```
// DB IDL
#ifndef _DB_IDL_
#define _DB_IDL_
// ++ topmost scope ++
// IC generates oe_XX.erl and oe_XX.hrl.
// XX is equal to the name of the IDL-file.
// Tips: create one IDL-file for each top module
// and give the file the same name (DB.idl).
// The oe_XX.erl module is used to register data
// in the IFR.
module DB {
  // ++ Module scope ++
  // To access 'EmployeeNo' from another scope, use:
  // DB::EmployeeNo, DB::Access etc.
  typedef unsigned long EmployeeNo;
  enum Department {Department1, Department2};
  // Definitions of this struct is contained in:
  // DB.hrl
  // Access functions exported by:
  // DB_employee.erl
  struct employee {
     ... CUT ...
  };
  typedef employee EmployeeData;
  ... CUT ...
  // If this interface should inherit an interface
  // in another module (e.g. OtherModule) use:
  // interface Access : OtherModule::OtherInterface
  interface Access {
      // ++ interface scope ++
      // Types within this scope is accessible via:
      // DB::Access::UserID
      // The Stub/Skeleton for this interface is
```

```
// placed in the module:
    // DB_Access.erl
    typedef string<10> UserID;
    typedef string<10> Password;

    // Since Administrator inherits from CommonUser
    // the returned Object can be of either type.
    // This operation is exported from:
    // DB_Access.erl
    CommonUser logon(in UserID ID, in Password PW);
};

#endif
```

Using underscores in IDL names can lead to ambiguities due to the name mapping described above. It is advisable to avoid the use of underscores in identifiers. For example, the following definition would generate two structures namned x_y_z .

4.7.2 Generated Files

Several files can be generated for each scope.

- An Erlang source code file (.erl) is generated for top level scope as well as the Erlang header file.
- An Erlang header file (.hrl) will be generated for each scope. The header file will contain record definitions for all struct, union and exception types in that scope.
- Modules that contain at least one constant definition, will produce Erlang source code files (.erl).
 That Erlang file will contain constant functions for that scope. Modules that contain no constant
 definitions are considered empty and no code will be produced for them, but only for their
 included modules/interfaces.
- Interfaces will produce Erlang source code files (.erl), this code will contain all operation stub code and implementation functions.
- In addition to the scope-related files, an Erlang source file will be generated for each definition of the types struct, union and exception (these are the types that will be represented in Erlang as records). This file will contain special access functions for that record.

• The top level scope will produce two files, one header file (.hrl) and one Erlang source file (.erl). These files are named as the IDL file, prefixed with oe...

After compiling DB.idl, the following files have been generated:

- oe_DB.hrl and oe_DB.erl for the top scope level.
- DB.hrl for the module DB.
- DB_Access.hrl and DB_Access.erl for the interface DB_Access.
- DB_CommonUser.hrl and DB_CommonUser.erl for the interface DB_CommonUser.
- DB_Administrator.hrl and DB_Administrator.erl for the interface DB_Administrator.
- DB_employee.erl for the structure employee in module DB.

Since the employee struct is defined in the top level scope, the Erlang record definition is found in DB.hrl. IC also generates stubs/skeletons (e.g. DB_CommonUser.erl) and access functions for some datatypes (e.g. DB_employee.erl). How the stubs/skeletons are used is thoroughly described in Stubs/Skeletons [page 66] and Module_Interface [page 123].

4.8 Typecode, Identity and Name Access Functions

As mentioned in a previous section, struct, union and exception types yield record definitions and access code for that record. For struct, union, exception, array and sequence types, a special file is generated that holds access functions for TypeCode, Identity and Name. These functions are put in the file corresponding to the scope where they are defined. For example, the module DB_employee.erl, representing the employee struct, exports the following functions:

- tc/0 returns the type code for the struct.
- id/O returns the IFR identity of the struct. In this case the returned value is "IDL:DB/employee:1.0", but if the struct was defined in the scope of CommonUser, the result would be "IDL:DB/CommonUser/employee:1.0". However, the user usually do not need to know the Id, just which Erlang module contains the correct Id.
- name/0 returns the scoped name of the struct. The employee struct name is "DB_employee".

Type Codes are, for example, used in Any [page 129] values. Hence, we can encapsulate the employee struct in an any type by:

For more information, see the Type Code listing [page 43].

4.9 References to Constants

Constants are generated as Erlang functions, and are accessed by a single function call. The functions are put in the file corresponding to the scope where they are defined. There is no need for an object to be started to access a constant.

Example:

```
// m.idl
module m {
   const float pi = 3.14;

   interface i {
      const float pi = 3.1415;
   };
};
```

Since the two constants are defined in different scopes, the IDL code above is valid, but not necessarily a good approach. After compiling m.idl, the constant definitions can be extracted by invoking:

```
$ erlc m.idl
$ erlc m.erl
$ erl
Erlang (BEAM) emulator version 5.1.1 [threads:0]
Eshell V5.1.1 (abort with `G)
1> m:pi().
3.14000
2> m_i:pi().
3.14150
3> halt().
```

4.10 References to Objects Defined in OMG IDL

Objects are accessed by object references. An object reference is an opaque Erlang term created and maintained by the ORB.

Objects are implemented by providing implementations for all operations and attributes of the Object, see operation implementation [page 36].

4.11 Exceptions

Exceptions are handled as Erlang catch and throws. Exceptions are translated to messages over an IIOP bridge but converted back to a throw on the receiving side. Object implementations that invoke operations on other objects must be aware of the possibility of a non-local return. This includes invocation of ORB and IFR services. See also the Exceptions [page 73] section.

Exception parameters are mapped as an Erlang record and accessed as such.

An object implementation that raises an exception will use the corba:raise/1 function, passing the exception record as parameter.

4.12 Access to Attributes

Attributes are accessed through their access functions. An attribute implicitly defines the _get and _set operations. These operations are handled in the same way as normal operations. The _get operation is defined as a readonly attribute.

```
readonly attribute long RAttribute;
attribute long RWAttribute;
```

The RAttribute requires that you implement, in your call-back module, _get_RAttribute. For the RWAttribute it is necessary to implement _get_RWAttribute and _set_RWAttribute.

4.13 Invocations of Operations

A standard Erlang gen_server behavior is used for object implementation. The gen_server state is then used as the object internal state. Implementation of the object function is achieved by implementing its methods and attribute operations. These functions will usually have the internal state as their first parameter, followed by any in and inout parameters.

Do not confuse the object internal state with its object reference. The object internal state is an Erlang term which has a format defined by the user.

Note:

It is is not always the case that the internal state will be the first parameter, as stubs can use their own object reference as the first parameter (see the IC documentation).

A function call will invoke an operation. The first parameter of the function should be the object reference and then all in and inout parameters follow in the same order as specified in the IDL specification. The result will be a return value unless the function has inout or out parameters specified; in which case, a tuple of the return value, followed by the parameters will be returned.

Example:

```
// IDL
module m {
   interface i {
      readonly attribute long RAttribute;
      attribute long RWAttribute;
      long foo(in short a);
      long bar(in char c, inout string s, out long count);
      void baz(out long Id);
   };
};
```

Is used in Erlang as:

Note how the inout parameter is passed and returned. There is no way to use a single occurrence of a variable for this in Erlang. Also note, that ok, Orber's representation of the IDL-type void, must be returned by baz and '_set_RWAttribute'. These operations can be implemented in the call-back module as:

```
'_set_RWAttribute'(State, Long) ->
          {reply, ok, State}.

'_get_RWAttribute'(State) ->
          {reply, Long, State}.

'_get_RAttribute'(State) ->
          {reply, Long, State}.

foo(State, AShort) ->
          {reply, ALong, State}.

bar(State, AShort, AString) ->
          {reply, {ALong, "MyString", ALong}, State}.

baz(State) ->
          {reply, {ok, AId}, State}.
```

The operations may require more arguments (depends on IC options used). For more information, see Stubs/Skeletons [page 66] and Module_Interface [page 123].

Warning:

A function can also be defined to be oneway, i.e. asynchronous. But, since the behavior of a oneway operation is not defined in the OMG specifications (i.e. the behavior can differ depending on which other ORB Orber is communicating with), one should avoid using it.

4.14 Implementing the DB Application

Now we are ready to implement the call-back modules. There are three modules we must create:

- DB_Access_impl.erl
- DB_CommonUser_impl.erl
- DB_Administrator_impl.erl

An easy way to accomplish that, is to use the IC backend erl_template, which will generate a complete call-back module. One should also add the same compile options, for example this or from, used when generating the stub/skeleton modules:

```
$> erlc +"{be,erl_template}" DB.idl
```

We begin with implementing the DB_Access_impl.erl module, which, if we used erl_template, will look like the following. All we need to do is to add the logic to the logon operation.

```
%% <LICENSE>
%%
%%
  $Id$
%%
%%------
%% Module
     : DB_Access_impl.erl
%%
%% Source : /home/user/example/DB.idl
%%
%% Description :
%% Creation date: 2005-05-20
%%
%%------
-module('DB_Access_impl').
-export([logon/3]).
%%-----
%% Internal Exports
°/°/______
-export([init/1,
   terminate/2,
   code_change/3,
   handle_info/2]).
%%------
%% Include Files
%%-----
%%------
%% Macros
%%______
%%-----
%% Records
-record(state, {}).
%% API Functions
```

```
%%-----
%%-----
%% Function : logon/3
%% Arguments : State - term()
       ID = String()
PW = String()
\% Returns : ReturnValue = OE_Reply
%% OE_Reply = Object_Ref()
%% Raises :
%% Description:
%%-----
logon(State, ID, PW) ->
     %% Check if the ID/PW is valid and what
     %% type of user it is (Common or Administrator).
     OE_Reply
       = case check_user(ID, PW) of
          {ok, administrator} ->
            'DB_Administrator':oe_create();
          {ok, common} ->
            'DB_CommonUser':oe_create();
          error ->
            %% Here we should throw an exception
            corba:raise(....)
     end,
     {reply, OE_Reply, State}.
%% Internal Functions
%%-----
%% Function : init/1
%% Arguments : Env = term()
%% Returns : {ok, State}
        {ok, State, Timeout} |
%%
%%
        ignore
%%
         {stop, Reason}
%% Raises : -
%% Description: Initiates the server
0/0/_____
init(_Env) ->
     {ok, #state{}}.
0/0/_____
%% Function : terminate/2
%% Arguments : Reason = normal | shutdown | term()
%%
     State = term()
%% Returns : ok
%% Raises : -
%% Description: Invoked when the object is terminating.
%%-----
terminate(_Reason, _State) ->
     ok.
```

```
%% Function : code_change/3
%% Arguments : OldVsn = undefined | term()
%% State = NewState = term()
%% Extra = term()
%% Returns : {ok, NewState}
%% Raises : -
"" Description: Invoked when the object should update its internal state
   due to code replacement.
%%-----
code_change(_OldVsn, State, _Extra) ->
      {ok, State}.
%%-----
%% Function : handle_info/2
%% Arguments : Info = normal | shutdown | term()
           State = NewState = term()
%% Returns : {noreply, NewState}
%% {noreply, NewState, Timeout} | %% {stop, Reason, NewState}
%% Raises : -
%% Description: Invoked when, for example, the server traps exits.
handle_info(_Info, State) ->
      {noreply, State}.
```

Since DB_Administrator inherits from DB_CommonUser, we must implement delete in the DB_Administrator_impl.erl module, and lookup in DB_Administrator_impl.erl and DB_CommonUser_impl.erl. But wait, is that really necessary? Actually, it is not. We simple use the IC compile option *impl*:

```
$ erlc +'{{impl, "DB::CommonUser"}, "DBUser_impl"}'
$ erlc *.erl
+'{{impl, "DB::Administrator"}, "DBUser_impl"}'
```

Instead of creating, and not the least, maintaining two call-back modules, we only have to deal with DBUser_impl.erl. If we generated the templates, we simply rename DB_Administrator_impl.erl to DBUser_impl.erl. See also the Exceptions [page 73] chapter. In the following example, only the implementation of the API functios are shown:

```
%% Description:
%%-----
delete(State, ENo) ->
       \% How we access the DB, for example mnesia, is not shown here.
       case delete_employee(No) of
           ok ->
              {reply, ok, State};
           error ->
              \%\% Here we should throw an exception if
              %% there is no match.
              corba:raise(....)
       end.
%%-----
%% Function : lookup/2
%% Arguments : State - term()
       ENo = unsigned_Long()
%% Returns : ReturnValue = OE_Reply
            OE_Reply = #'DB_employee'{No,Name,Address,Dpt}
%%
%%
             No = unsigned_Long()
           No = unsigned_Long
Name = String()
Address = String()
Dpt = Department
%%
%%
%%
%%
             Department = 'Department1' | 'Department2'
%% Raises
%% Description:
%/_____
lookup(State, ENo) ->
       %% How we access the DB, for example mnesia, is not shown here.
       case lookup_employee(ENo) of
           \mbox{\ensuremath{\mbox{\%}}{\mbox{\ensuremath{\mbox{\sc We}}}} We assume that we receive a 'DB_employee' struct
           {ok, Employee} ->
              OE_Reply = Employee,
              {reply, OE_Reply, State};
           error ->
              \mbox{\%} Here we should throw an exception if
              %% there is no match.
              corba:raise(....)
       end.
```

After you have compiled both call-back modules, and implemented the missing functionality (e.g. lookup_employee/1), we can test our application:

```
%% Erlang code
....

%% Create an Access object
Acc = 'DB_Access':oe_create(),

%% Login is Common user and Administrator
Adm = 'DB_Access':logon(A, "admin", "pw"),
Com = 'DB_Access':logon(A, "comm", "pw"),

%% Lookup existing employee
```

```
Employee = 'DB_Administrator':lookup(Adm, 1),
Employee = 'DB_CommonUser':lookup(Adm, 1),

%% If we try the same using the DB_CommonUser interface
%% it result in an exit since that operation is not exported.
{'EXIT', _} = (catch 'DB_CommonUser':delete(Adm, 1)),

%% Try to delete the employee via the CommonUser Object
{'EXCEPTION', _} = (catch 'DB_Administrator':delete(Com, 1)),

%% Invoke delete operation on the Administrator object
ok = 'DB_Administrator':delete(Adm, 1),
....
```

4.15 Reserved Compiler Names and Keywords

The use of some names is strongly discouraged due to ambiguities. However, the use of some names is prohibited when using the Erlang mapping , as they are strictly reserved for IC.

IC reserves all identifiers starting with OE_ and oe_ for internal use.

Note also, that an identifier in IDL can contain alphabetic, digits and underscore characters, but the first character *must* be alphabetic.

The OMG defines a set of reserved words, shown below, for use as keywords. These may *not* be used as, for example, identifiers. The keywords which are not in bold face was introduced in the OMG CORBA-3.0 specification.

| abstract | exception | inout | provides | truncatable |
|-----------|-----------|------------|-----------|-------------|
| any | emits | interface | public | typedef |
| attribute | enum | local | publishes | typeid |
| boolean | eventtype | long | raises | typeprefix |
| case | factory | module | readonly | unsigned |
| char | FALSE | multiple | setraises | union |
| component | finder | native | sequence | uses |
| const | fixed | Object | short | ValueBase |
| consumes | float | octet | string | valuetype |
| context | getraises | oneway | struct | void |
| custom | home | out | supports | wchar |
| default | import | primarykey | switch | wstring |
| double | in | private | TRUE | |

Table 4.4: OMG IDL keywords

The keywords listed above must be written exactly as shown. Any usage of identifiers that collide with a keyword is illegal. For example, *long* is a valid keyword; *Long* and *LONG* are illegal as keywords and identifiers. But, since the OMG must be able to expand the IDL grammar, it is possible to use *Escaped Identifiers*. For example, it is not unlikely that native have been used in IDL-specifications as identifiers.

One option is to change all occurances to myNative. Usually, it is necessary to change programming language code that depends upon that IDL as well. Since Escaped Identifiers just disable type checking (i.e. if it is a reserved word or not) and leaves everything else unchanged, it is only necessary to update the IDL-specification. To escape an identifier, simply prefix it with _. The following IDL-code is illegal:

```
typedef string native;
interface i {
    void foo(in native Arg);
    };
```

With Escaped Identifiers the code will look like:

```
typedef string _native;
interface i {
   void foo(in _native Arg);
   };
};
```

4.16 Type Code Representation

Type Codes are used in any values. To avoid mistakes, you should use access functions exported by the Data Types modules (e.g. struct, union etc) or the orber_tc [page 180] module.

| Type Code | Example |
|--------------|---------|
| tk_null | |
| tk_void | |
| tk_short | |
| tk_long | |
| tk_longlong | |
| tk_ushort | |
| tk_ulong | |
| tk_ulonglong | |
| tk_float | |
| tk_double | |
| tk_boolean | |
| tk_char | |
| tk_wchar | |
| tk_octet | |

continued ...

... continued

| tk_any | | |
|--|--|--|
| tk_TypeCode | | |
| tk_Principal | | |
| {tk_objref, IFRId, Name} | {tk_objref, "IDL:M1\I1:1.0", "I1"} | |
| {tk_struct, IFRId, Name, [{ElemName, ElemTC}]} | {tk_struct, "IDL:M1\S1:1.0", "S1", [{"a", tk_long}, {"b", tk_char}]} | |
| {tk_union, IFRId, Name, DiscrTC, DefaultNr, [{Label, ElemName, ElemTC}]} Note: DefaultNr tells which of tuples in the case list that is default, or -1 if no default | {tk_union, "IDL:U1:1.0", "U1", tk_long, 1, [{1, "a", tk_long}, {default, "b", tk_char}]} | |
| {tk_enum, IFRId, Name, [ElemName]} | {tk_enum, "IDL:E1:1.0", "E1", ["a1", "a2"]} | |
| {tk_string, Length} | {tk_string, 5} | |
| {tk_wstring, Length} | {tk_wstring, 7} | |
| {tk_fixed, Digits, Scale} | {tk_fixed, 3, 2} | |
| {tk_sequence, ElemTC, Length} | {tk_sequence, tk_long, 4} | |
| {tk_array, ElemTC, Length} | {tk_array, tk_char, 9} | |
| {tk_alias, IFRId, Name, TC} | {tk_alias, "IDL:T1:1.0", "T1", tk_short} | |
| {tk_except, IFRId, Name, [{ElemName, ElemTC}]} | {tk_except, "IDL:Exc1:1.0", "Exc1", [{"a", tk_long}, {"b", {tk_string, 0}}]} | |

Table 4.5: Type Code tuples

Chapter 5

CosNaming Service

5.1 Overview of the CosNaming Service

The CosNaming Service is a service developed to help users and programmers identify objects by human readable names rather than by a reference. By binding a name to a naming context (another object), a contextual reference is formed. This is helpful when navigating in the object space. In addition, identifying objects by name allows you to evolve and/or relocate objects without client code modification.

The CosNaming service has some concepts that are important:

- name binding a name to object association.
- *naming context* is an object that contains a set of name bindings in which each name is unique. Different names can be bound to the same object.
- to bind a name is to create a name binding in a given context.
- *to resolve a name* is to determine the object associated with the name in a given context.

A name is allways resolved in a context, there no absolute names exist. Because a context is like any other object, it can also be bound to a name in a naming context. This will result in a naming graph (a directive graph with notes and labeled edges). The graph allows more complex names to refer to an object. Given a context, you can use a sequence to reference an object. This sequence is henceforth refered to as *name* and the individual elements in the sequence as *name components*. All but the last name component are bound to naming contexts.

The diagram in figure 1 illustrates how the Naming Service provides a contextual relationship between objects, NamingContexts and NameBindings to create an object locality,as the object itself, has no name.

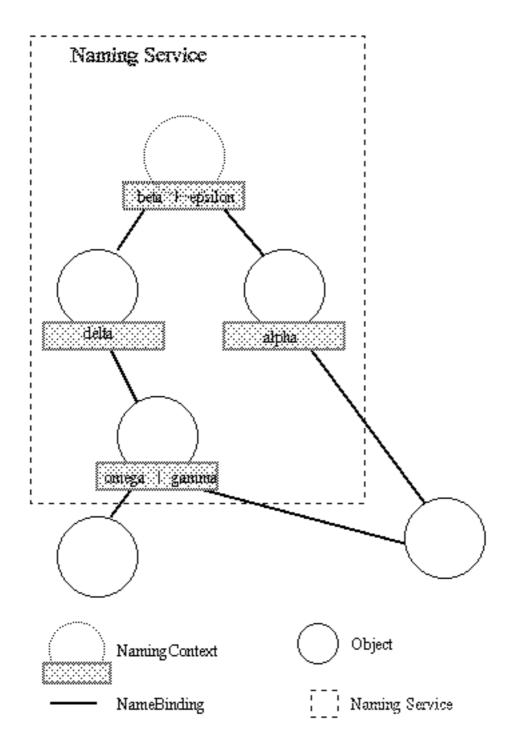


Figure 5.1: Figure 1: Contextual object relationships using the Naming Service.

The naming contexts provide a directory of contextual reference and naming for objects (an object can appear to have more than one name).

In figure 1 the object to the right can either be called alpha from one context or gamma from another.

The Naming Service has an initial naming context, which is shown in the diagram as the top-most object in the naming graph. It has two names beta and epsilon, which are bound to other naming contexts. The initial naming context is a well known location used to share a common name space between multiple programs. You can traverse the naming graph until you reach a name, which is bound to an object, which is not a naming context.

We recommend reading *chapter 12, CORBA Fundamentals and Programming*, for detailed information regarding the Naming Service.

5.2 The Basic Use-cases of the Naming Service

The basic use-cases of the Naming Service are:

- Fetch initial reference to the naming service.
- Creating a naming context.
- Binding and unbinding names to objects.
- Resolving a name to an object.
- · Listing the bindings of a naming context.
- Destroying a naming context.

5.2.1 Fetch Initial Reference to the Naming Service

In order to use the naming service you have to fetch an initial reference to it. This is done with:

```
NS = corba:resolve_initial_reference("NameService").
```

Note:

NS in the other use-cases refers to this initial reference.

5.2.2 Creating a Naming Context

There are two functions for creating a naming context. The first function, which only creates a naming context object is:

```
NC = 'CosNaming_NamingContext':new_context(NS).
```

The other function creates a naming context and binds it to a name in an already existing naming context (the initial context in this example):

```
NC = 'CosNaming_NamingContext':bind_new_context(NS, lname:new(["new"])).
```

5.2.3 Binding and Unbinding Names to Objects

The following steps illustrate how to bind/unbind an object reference to/from a name. For the example below, assume that the NamingContexts in the path are already bound to the name /workgroup/services, and that reference to the services context are in the variable Sc.

1. Use the naming library functions to create a name

```
Name = lname:new(["object"]).
```

- 2. Use CosNaming::NamingContext::bind() to bind a name to an object
 - 'CosNaming_NamingContext':bind(Sc, Name, Object).
- 3. Use CosNaming::NamingContext::unbind() to remove the NameBinding from an object
 - 'CosNaming_NamingContext':unbind(Sc, Name).

Note:

Objects can have more than one name, to indicate different paths to the same object.

5.2.4 Resolving a Name to an Object

The following steps show how to retrieve the object reference to the service context above (/workgroup/services).

1. Use the naming library functions to create a name path:

```
Name = lname:new(["workgroup", "services"]).
```

2. Use CosNaming::NamingContext::resolve() to to resolve the name to an object

```
Sc = 'CosNaming_NamingContext':resolve(NS, Name).
```

An alternative is to use:

```
Sc = corba:string_to_object("corbaname:rir:/NameService#workgroup/services/").
```

The corbaname schema is described further in the Interoperable Naming Service section.

5.2.5 Listing the Bindings in a NamingContext

1. Use CosNaming::NamingContext::list() to list all the bindings in a context The following code retrieves and lists up to 10 bindings from a context.

```
{BList, BIterator} = 'CosNaming_NamingContext':list(Sc, 10).
```

Note:

Normally a *BindingIterator* is helpful in situations where you have a large number of objects in a list, as the programmer then can traverse it more easily. In Erlang it is not needed, because lists are easily handled in the language itself.

Warning:

Remember that the BindingIterator (BIterator in the example) is an object and therefore *must be removed* otherwise dangling processes will occur. Use CosNaming::BindingIterator::destroy() to remove it.

'CosNaming_NamingContext':destroy(BIterator).

5.2.6 Destroying a Naming Context

The naming contexts are persistent and must be explicitly removed. (they are also removed if all Orber nodes in the domain are stopped).

1. Use CosNaming::NamingContext::destroy() to remove a NamingContext

'CosNaming_NamingContext':destroy(Sc).

5.3 Interoperable Naming Service

The OMG specifies URL schemes, which represent a CORBA object and a CORBA object bound in a NamingContext, for resolving references from other ORB:s. As of today, three schemes are defined:

- IOR
- corbaloc
- corbaname

5.3.1 IOR

A stringified IOR is a valid URL format but difficult for humans to handle through non-electronic means. This URL format does not depeend on a specific Name Service and, thus, is robust and insulates the client from the encapsulated transport information and object key used to reference the object.

5.3.2 corbaloc

The notation of this scheme is similar to the more well known URL http, and the full corbaloc BNF is:

```
<corbaloc>
              = "corbaloc:"<obj_addr_list>["/"<key_string>]
<obj_addr_list> = [<obj_addr>","]*<obj_addr>
<rir_prot_addr> = <rir_prot_token>":"
<rir_prot_token> = rir
<future_prot_addr> = <future_prot_id><future_prot_addr>
<future_prot_id> = <future_prot_token>":"
<iiop_prot_addr> = <iiop_id><iiop_addr>
<iiop_prot_token> = "iiop"
<iiop_addr> = <version><host>[":"<port>]
<host>
             = DNS-style Host Name | ip_address
             = <major>"."<minor>"@" | empty_string
<version>
<port>
              = number
<major>
              = number
<minor>
              = number
<key_string> = for example NameService
```

The corbaloc scheme consists of 3 parts:

- Protocol as of today iiop or rir is supported. Using rir means that we will resolve the given Key locally, i.e., the same as using corba:resolve_initial_references("NameService").
- IIOP address this address can be divided into Version, Host and Port. If the version or port are left out they will be set to the default values 1.0 and 2809 respectively.
- KeyString an object key, e.g., "NameService". If no Key is supplied the default value "NameService" will be used.

A corbaloc can be passed used together with

corba:string_to_object("corbaloc::1.0@erlang.org:4001/NameService") or set as the configuration variables orbInitilRef or orbDefaultInitilRef and calling corba:resolve_initial_references("NameService"). For more information see the Orber installation chapter. corbaloc can also be used together with corbaname to gain an easy access to a Name Service.

Currently, the OMG defines a set of reserved keys and the type of object, listed below, they should be associated with. The NameService key may *not* be changed in Orber. If you want to add one of the reserved keys as an initial service, simply use:

```
1> Factory = cosNotificationApp:start_global_factory().
2> corba:add_initial_service("NotificationService", Factory).
```

This object can then be easily resolved by any other ORB, supporting the Interoperable Naming Service, by using:

```
3> NF = corba:string_to_object("corbaloc::1.0@erlang.org:4001/NotificationService").
```

| String Name | Object Type |
|--------------------------|--|
| RootPOA | PortableServer::POA |
| POACurrent | PortableServer::Current |
| InterfaceRepository | CORBA::Repository |
| NameService | CosNaming::NamingContext |
| TradingService | CosTrading::Lookup |
| SecurityCurrent | SecurityLevel1::Current/SecurityLevel2::Current |
| TransactionCurrent | CosTransaction::Current |
| DynAnyFactory | DynamicAny::DynAnyFactory |
| ORBPolicyManager | CORBA::PolicyManager |
| PolicyCurrent | CORBA::PolicyCurrent |
| NotificationService | CosNotifyChannelAdmin::EventChannelFactory |
| TypedNotificationService | CosTypedNotifyChannelAdmin::TypedEventChannelFactory |
| CodecFactory | IOP::CodecFactory |
| PICurrent | PortableInterceptors::Current |

Table 5.1: Currently reserved key strings

5.3.3 corbaname

The corbaname URL scheme is an extension of the corbaloc scheme, and the full corbaname BNF is:

```
<corbaname> = "corbaname:"<obj_addr_list>["/"<key_string>]["#"<string_name>]
<obj_addr_list> = as described above.
<key_string> = as described above.
```

The string_name, concatenated to the corbaloc string, identifies a binding in a naming context. A name component consists of two parts, i.e., id and kind, which is represented as follows:

| String Name | Name Sequence | Comment |
|-------------------|--------------------------------------|--|
| "id1/./id3.kind3" | [{"id1",""},{"",""},{"id3","kind3"}] | The first component has no kind defined while the second component's both fields are empty. |
| "id1//id3.kind3" | ERROR | Not allowed, must insert a '.' between the '//'. |
| "id1.kind1/." | [{"id1","kind1"},{"",""}] | The first component's fields are both set while the second component's both fields are empty. |
| "id1.kind1/id2." | ERROR | An Id with a trailing '.' is not allowed. |
| "i\\/d1/i\\.d2" | [{"i/d1",""},{"i.d2",""}] | Since '.' and '/' are used to separate the components, these tokens must be escaped to be correctly converted. |

Table 5.2: Stringified Name represenation

After creating a stringified Name we can either use:

Using the first alternative, the configuration variables orbInitilRef and orbDefaultInitilRef, will determine which other ORB's or the local Name Service Orber will try to resolve the given string from. The second alternative allows us to override any settings of the configuration variables.

```
The function to_ur1/3 will perform any necessary escapes compliant with IETF/RFC 2396. US-ASCII alphanumeric characters and "," | "/" | ":" | "?" | "@" | "&" | "=" | "+" | "$" | ";" | "-" | "." | "." | "*" | "*" | "(" | ")" are not escaped.
```

Chapter 6

How to use security in Orber

6.1 Security in Orber

6.1.1 Introduction

Orber SSL provides authentication, privacy and integrity for your Erlang applications. Based on the Secure Sockets Layer protocol, the Orber SSL ensures that your Orber clients and servers can communicate securely over any network. This is done by tunneling IIOP through an SSL connection. To get the node secure you will also need to have a firewall which only lets through connections to certain ports.

6.1.2 Enable Usage of Secure Connections

To enable a secure Orber domain you have to set the configuration variable *secure* which currently only can have one of two values; *no* if no security for IIOP should be used and *ssl* if secure connections is needed (*ssl* is currently the only supported security mechanism).

The default is no security.

Setting of a CA certificate file with an option does not work due to weaknesses in the SSLeay package. A work-around in the ssl application is to set the OS environment variable SSL_CERT_FILE before SSL is started. However, then the CA certificate file will be global for all connections (both incomming and outgoing calls).

6.1.3 Configurations when Orber is Used on the Server Side

The following three configuration variables can be used to configure Orber's SSL behavior on the server side.

- *ssl_server_certfile* which is a path to a file containing a chain of PEM encoded certificates for the Orber domain as server.
- *ssl_server_cacertfile* which is a path to a file containing a chain of PEM encoded certificates for the Orber domain as server.
- *ssl_server_verify* which specifies type of verification: 0 = do not verify peer; 1 = verify peer, verify client once, 2 = verify peer, verify client once, fail if no peer certificate. The default value is 0.

- *ssl_server_depth* which specifies verification depth, i.e. how far in a chain of certificates the verification process shall proceed before the verification is considered successful. The default value is 1.
- *ssl_server_keyfile* which is a path to a file containing a PEM encoded key for the Orber domain as server.
- ssl_server_password only used if the private keyfile is password protected.
- ssl_server_ciphers which is string of ciphers as a colon separated list of ciphers.
- ssl_server_cachetimeout which is the session cache timeout in seconds.

There also exist a number of API functions for accessing the values of these variables:

- orber:ssl_server_certfile/0
- orber:ssl_server_cacertfile/0
- orber:ssl_server_verify/0
- orber:ssl_server_depth/0
- orber:ssl_server_keyfile/0
- orber:ssl_server_password/0
- orber:ssl_server_ciphers/0
- orber:ssl_server_cachetimeout/0

6.1.4 Configurations when Orber is Used on the Client Side

When the Orber enabled application is the client side in the secure connection the different configurations can be set per client process instead and not for the whole domain as for incoming calls. One can use configuration variables to set default values for the domain but they can be changed per client process. Below is the list of client configuration variables.

- *ssl_client_certfile* which is a path to a file containing a chain of PEM encoded certificates used in outgoing calls in the current process.
- *ssl_client_cacertfile* which is a path to a file containing a chain of PEM encoded CA certificates used in outgoing calls in the current process.
- *ssl_client_verify* which specifies type of verification: 0 = do not verify peer; 1 = verify peer, verify client once, 2 = verify peer, verify client once, fail if no peer certificate. The default value is 0.
- *ssl_client_depth* which specifies verification depth, i.e. how far in a chain of certificates the verification process shall proceed before the verification is considered successful. The default value is 1.
- ssl_client_keyfile which is a path to a file containing a PEM encoded key when Orber act as client side ORB.
- *ssl_client_password* only used if the private keyfile is password protected.
- ssl_client_ciphers which is string of ciphers as a colon separated list of ciphers.
- ssl_client_cachetimeout which is the session cache timeout in seconds.

There also exist a number of API functions for accessing and changing the values of this variables in the client processes.

Access functions:

• orber:ssl_client_certfile/0

- orber:ssl_client_cacertfile/0
- orber:ssl_client_verify/0
- \bullet orber:ssl_client_depth/0
- orber:ssl_client_keyfile/0
- orber:ssl_client_password/0
- orber:ssl_client_ciphers/0
- $\bullet \ orber:ssl_client_cachetimeout/0 \\$

Modify functions:

- orber:set_ssl_client_certfile/1
- orber:set_ssl_client_cacertfile/1
- $\bullet \ orber: set_ssl_client_verify/1 \\$
- orber:set_ssl_client_depth/1

Chapter 7

Service Implementation

This chapter describe how to implement Orber based CORBA services.

7.1 Orber Examples

7.1.1 A Tutorial on How to Create a SimpleSservice

Interface Design

This example uses a very simple stack server. The specification contains two interfaces: the first is the Stack itself and the other is the StackFactory which is used to create new stacks. The specification is in the file stack.idl.

```
#ifndef _STACK_IDL
#define _STACK_IDL
module StackModule {
  exception EmptyStack {};
  interface Stack {
    long pop() raises(StackModule::EmptyStack);
    void push(in long value);
    void empty();
  };
  interface StackFactory {
    StackModule::Stack create_stack();
    void destroy_stack(in StackModule::Stack s);
  };
```

```
};
#endif
```

Generating Erlang Code

Run the IDL compiler on this file by calling the ic:gen/1 function

```
1> ic:gen("stack").
```

This will produce the client stub and server skeleton. Among other files a stack API module named StackModule_Stack.erl will be produced. This will produce among other files a stack API module called StackModule_Stack.erl which contains the client stub and the server skeleton.

Implementation of Interface

After generating the API stubs and the server skeletons it is time to implement the servers and if no special options are sent to the IDl compiler the file name should be <global interface name>_impl.erl, in our case StackModule_Stack_impl.erl.

```
%% StackModule_Stack_impl example file.
-module('StackModule_Stack_impl').
-include_lib("orber/include/corba.hrl").
-include_lib("orber/examples/Stack/StackModule.hrl").
-export([pop/1, push/2, empty/1, init/1, terminate/2]).
init(Env) ->
    {ok, []}.
terminate(From, Reason) ->
    ok.
push(Stack, Val) ->
    {reply, ok, [Val | Stack]}.
pop([Val | Stack]) ->
    {reply, Val, Stack};
pop([]) ->
    corba:raise(#'StackModule_EmptyStack'{}).
empty(_) ->
    {reply, ok, []}.
```

We also have the factory interface which is used to create new stacks and that implementation is in the file StackModule_StackFactory_impl.erl.

```
%% StackModule_StackFactory_impl example file.
-module('StackModule_StackFactory_impl').
-include_lib("orber/include/corba.hrl").
-export([create_stack/1, destroy_stack/2, init/1, terminate/2]).
init(Env) ->
    {ok, []}.
terminate(From, Reason) ->
    οk
create_stack(State) ->
    %% Just a create we don't want a link.
    {reply, 'StackModule_Stack':oe_create(), State}.
destroy_stack(State, Stack) ->
    {reply, corba:dispose(Stack), State}.
To start the factory server one executes the function StackModule_StackFactory:oe_create/0 which
in this example is done in the module stack_factory.erl where the started service is also registered in
the name service.
%% stack_factory example file.
-module('stack_factory').
-include_lib("orber/include/corba.hrl").
-include_lib("orber/COSS/CosNaming/CosNaming.hrl").
-include_lib("orber/COSS/CosNaming/lname.hrl").
-export([start/0]).
start() ->
    SFok = 'StackModule_StackFactory':oe_create(),
    NS = corba:resolve_initial_references("NameService"),
    NC = lname_component:set_id(lname_component:create(), "StackFactory"),
    N = lname:insert_component(lname:create(), 1, NC),
    'CosNaming_NamingContext':bind(NS, N, SFok).
Writing a Client in Erlang
At last we will write a client to access our service.
%% stack_client example file.
-module('stack_client').
-include_lib("orber/include/corba.hrl").
-include_lib("orber/COSS/CosNaming/CosNaming.hrl").
-include_lib("orber/COSS/CosNaming/lname.hrl").
-export([run/0, run/1]).
```

```
run() ->
    NS = corba:resolve_initial_references("NameService"),
    run_1(NS).
run(HostRef) ->
    NS = corba:resolve_initial_references_remote("NameService", HostRef),
    run_1(NS).
run_1(NS) ->
    NC = lname_component:set_id(lname_component:create(), "StackFactory"),
    N = lname:insert_component(lname:create(), 1, NC),
    case catch 'CosNaming_NamingContext':resolve(NS, N) of
        {'EXCEPTION', E} ->
            io:format("The stack factory server is not registered~n",[]);
        SF ->
            %% Create the stack
            SS = 'StackModule_StackFactory':create_stack(SF),
            %% io:format("SS pid ~w~n",[iop_ior:get_key(SS)]),
            'StackModule_Stack':push(SS, 4),
            'StackModule_Stack':push(SS, 7),
            'StackModule_Stack':push(SS, 1),
            'StackModule_Stack':push(SS, 1),
            Res = 'StackModule_Stack':pop(SS),
            io:format("~w~n", [Res]),
            Res1 = 'StackModule_Stack':pop(SS),
            io:format("~w~n", [Res1]),
            Res2 = 'StackModule_Stack':pop(SS),
            io:format("~w~n", [Res2]),
            Res3 = 'StackModule_Stack':pop(SS),
            io:format("~w~n", [Res3]),
            %% Remove the stack
            'StackModule_StackFactory':destroy_stack(SF, SS)
    end.
```

Writing a Client in Java

To write a Java client for Orber you must have another ORB that uses IIOP for client-server communication and supports a Java language mapping. It must also have support for IDL:CosNaming/NamingContext or IDL:CosNaming/NamingContextExt. If the client ORB support Interoperable Naming Service the Java Client can look like:

```
/*
  * Stack example using Interoperable Naming Service.
  */
package StackModule;
```

```
import org.omg.CORBA.*;
import org.omg.CORBA.SystemException;
import org.omg.CORBA.ORB.*;
public class StackClient
 public static void main(String args[])
    {
      org.omg.CORBA.Object objRef;
      StackFactory sfRef = null;
      Stack sRef = null;
      // The argument can look like
      // "corbaname::host:4001/#StackFactory"
      String corbaName = new String(args[0]);
      try{
          ORB orb = ORB.init(args, null);
          objRef = orb.string_to_object(corbaName);
          sfRef = StackFactoryHelper.narrow(objRef);
                 = sfRef.create_stack();
          sRef
          sRef.push(4);
          sRef.push(7);
          sRef.push(1);
          sRef.push(1);
          try{
              System.out.println(sRef.pop());
              System.out.println(sRef.pop());
              System.out.println(sRef.pop());
              System.out.println(sRef.pop());
              // The following operation shall
              // return an EmptyStack exception
              System.out.println(sRef.pop());
            }
          catch(EmptyStack es) {
              System.out.println("Empty stack");
            };
          sfRef.destroy_stack(sRef);
        }
     catch(SystemException se)
         System.out.println("Unexpected exception: " + se.toString());
         return;
    }
}
```

If the Client ORB does not support Interoperable Naming Service, a Java package named Orber is included with our product. It contains just one class, InitialReference which can be used to get the initial reference to Orber's naming service. The Java client will then look like this:

```
/*
 * Stack example.
package StackModule;
import org.omg.CosNaming.*;
import org.omg.CORBA.*;
import org.omg.CORBA.SystemException;
import org.omg.CORBA.ORB.*;
public class StackClient
  public static void main(String args[])
    {
      NamingContext nsContext;
      org.omg.CORBA.Object objRef;
      StackFactory sfRef = null;
      Stack sRef = null;
      org.omg.CORBA.Object nsRef, initRef;
      NameComponent[] name = new NameComponent[1];
      Orber.InitialReference ir = new Orber.InitialReference();
      Orber.InitialReferences init;
      String srvHost = new String(args[0]);
      Integer srvPort = new Integer(args[1]);
      try
        {
          ORB orb = ORB.init(args, null);
          // Create Initial reference (objectkey "INIT").
           String s = ir.stringified_ior(srvHost, srvPort.intValue());
           initRef = orb.string_to_object(s);
           init = Orber.InitialReferencesHelper.narrow(initRef);
           // Fetch name service reference.
           nsRef = init.get("NameService");
           nsContext = NamingContextHelper.narrow(nsRef);
           // Create a name
           name[0] = new NameComponent("StackFactory", "");
           try
               objRef = nsContext.resolve(name);
           catch(Exception n)
             {
               System.out.println("Unexpected exception: " + n.toString());
          sfRef = StackFactoryHelper.narrow(objRef);
          sRef = sfRef.create_stack();
```

```
sRef.push(4);
          sRef.push(7);
          sRef.push(1);
          sRef.push(1);
          try
              System.out.println(sRef.pop());
              System.out.println(sRef.pop());
              System.out.println(sRef.pop());
              System.out.println(sRef.pop());
              // The following operation shall return an EmptyStack exception
              System.out.println(sRef.pop());
          catch(EmptyStack es)
            {
              System.out.println("Empty stack");
            };
          sfRef.destroy_stack(sRef);
        }
      catch(SystemException se)
          System.out.println("Unexpected exception: " + se.toString());
          return;
        }
    }
}
```

Note:

If an ORB does not support CosNaming at all the cos_naming.idl file must be compiled and imported.

Building the Example

To build the example for access from a Java client you need a Java enabled ORB. The build log below, using OrbixWeb's IDL compiler, describes the scenario where the Client ORB does not support Naming Service.

```
fingolfin 127> erl
Erlang (BEAM) emulator version 4.9

Eshell V4.9 (abort with ^G)
1> ic:gen(stack).
Erlang IDL compiler version 20
ok
2> make:all().
Recompile: oe_stack
```

```
Recompile: StackModule_StackFactory
Recompile: StackModule_Stack
Recompile: StackModule
Recompile: stack_client
Recompile: stack_factory
Recompile: StackModule_StackFactory_impl
Recompile: StackModule_Stack_impl
up_to_date
3>
BREAK: (a)bort (c)ontinue (p)roc info (i)nfo (l)oaded
       (v)ersion (k)ill (D)b-tables (d)istribution
a
fingolfin 128> idl stack.idl
fingolfin 129> idl InitialReferences.idl
fingolfin 130> idl <OTP_INSTALLATIONPATH>/lib/orber-<Orber Version>/COSS/
                   CosNaming/cos_naming.idl
fingolfin 131>
fingolfin 132> cd java_output/
fingolfin 133> javac *.java
fingolfin 134> cd CosNaming/
fingolfin 135> javac *.java
fingolfin 136> cd ../_NamingContext/
fingolfin 137> cd javac *.java
fingolfin 138> cd ../../Orber/
fingolfin 139> javac *.java
fingolfin 140> cd ../StackModule/
fingolfin 141> javac *.java
fingolfin 142> cd ../..
fingolfin 143> javac *.java
fingolfin 144> cp StackClient.class java_output/StackModule/.
```

How to Run Everything

Below is a short transcript on how to run Orber. The commands for starting the new socket communication package will not be necessary when it is used as default in OTP R3A. In R2 it is only available unsupported, and without documentation but Orber uses this for better IIOP performance. An example .inetrc can also be found in Orber's example directory and is named inetrc (without the starting .).

```
fingolfin 143> erl
Erlang (BEAM) emulator version 4.9

Eshell V4.9 (abort with ^G)
1> mnesia:create_schema([]).
ok
2> orber:install([]).
ok
3> orber:start().
ok
4> oe_stack:oe_register().
ok
```

```
5> stack_factory:start().
ok
6> stack_client:run().
1
1
7
4
ok
7>
```

Before testing the Java part of this example generate and compile Java classes for orber/examples/stack.idl, orber/examples/InitialReferences.idl and orber/COSS/CosNaming/cos_naming.idl as seen in the build example. We have tested with OrbixWeb.

To run the Java client use the following command (the second parameter is the port number for the bootstrap port):

```
fingolfin 38> java StackModule.StackClient fingolfin 4001
[New Connection (fingolfin,4001, null,null,pid=0) ]
[New Connection (fingolfin.du.etx.ericsson.se,4001, null,null,pid=0) ]
1
1
7
4
Empty stack
fingolfin 39>
```

7.1.2 A Tutorial on How to Start Orber as Lightweight

Preparation

When starting Erlang the configuration parameter lightweight must be used. The value is set to a list of remote modifiers, equal to the orber:resolve_initial_references_remote/2 argument, i.e., "iiop://host:port". On these given nodes, all necessary oe_X:oe_register() calls must be done before running a Orber lightweight.

Lightweight Orber do not allow us to:

- · Create objects locally
- Accept incoming requests
- Access local NameService
- Register data in the IFR

With lightweight Orber we do not:

- Start Mnesia
- Run orber:install/1

To be able to start objects we must supply a factory on a non-lightweight node(s) which can start necessary objects. One way to accomplish this is:

Now we have a factory we can access from, hence, we can now start a lightweight Orber:

It is not necessary to start both Orber types using the configuration parameter domain, but at least one of them.

7.2 Orber Stubs/Skeletons

7.2.1 Orber Stubs and Skeletons Description

This example describes the API and behavior of Orber stubs and skeletons.

Server Start

Orber servers can be started in several ways. The chosen start functions determines how the server can be accessed and its behavior.

Using Module_Interface:oe_create() or oe_create_link():

- No initial data can be passed.
- Cannot be used as a supervisor child start function.
- Only accessible through the object reference returned by the start function. The object reference is no longer valid if the server dies and is restarted.

Using Module_Interface:oe_create(Env) or oe_create_link(Env):

• Initial data can be passed using Env.

- Cannot be used as a supervisor child start function.
- Only accessible through the object reference returned by the start function. The object reference is no longer valid if the server dies and is restarted.

Using Module_Interface:oe_create(Env, Options):

- Initial data can be passed using Env.
- Cannot be used as a supervisor child start function.
- Accessible through the object reference returned by the start function. If the option {regname, RegName} is used the object reference stays valid even if the server has been restarted.
- If the options {persistent, true} and {regname, {global, Name}} is used, the result from an object invocation will be the exception 'OBJECT_NOT_EXIST' only if the object has terminated with reason normal or shutdown. If the object is in the process of restarting, the result will be {error, Reason} or a system exception is raised.
- The option {pseudo, true} makes it possible to start create non-server objects. There are, however, some limitations, which are further described in the Pseudo objects section.

Using Module_Interface:oe_create_link(Env, Options):

- Initial data can be passed using Env.
- Can be used as a supervisor child start function if the option {sup_child, true} used.
- Accessible through the object reference returned by the start function. If the option {regname, RegName} is used the object reference stays valid even if the server has been restarted.
- If the options {persistent, true} and {regname, {global, Name}} is used, the result from an object invocation will be the exception 'OBJECT_NOT_EXIST' only if the object has terminated with reason normal or shutdown. If the object is in the process of restarting, the result will be {error, Reason} or a system exception is raised.
- For starting a server as a supervisor child you should use the options [{persistent, true}, {regname, {global, Name}}, {sup_child, true}] and of type transient. This configuration allows you to delegate restarts to the supervisor and still be able to use the same object reference and be able to see if the server is permanently terminated. Please note you must use supervisor/stdlib-1.7 or later and that the it returns {ok, Pid, Object} instead of just Object.
- Using the option {pseudo, true} have the same effect as using oe_create/2.

Warning:

To avoid flooding Orber with old object references start erlang using the flag *-orber objectkeys_gc_time Time*, which will remove all object references related to servers being dead for Time seconds. To avoid extra overhead, i.e., performing garbage collect if no persistent objects are started, the objectkeys_gc_time default value is *infinity*. For more information, see the orber and corba documentation.

Warning:

Orber still allow oe_create(Env, {Type,RegName}) and oe_create_link(Env, {Type,RegName}) to be used, but may not in future releases.

Pseudo Objects

This section describes Orber pseudo objects.

The Orber stub can be used to start a pseudo object, which will create a non-server implementation. A pseudo object introduce some limitations:

- The functions oe_create_link/2 is equal to oe_create/2, i.e., no link can or will be created.
- The BIF:s self() and process_flag(trap_exit,true) behaves incorrectly.
- The IC option {{impl, "M::I"}, "other_impl"} has no effect. The call-back functions must be implemented in a file called M_I_impl.erl
- The call-back functions must be implemented as if the IC option {this, "M::I"} was used.
- The gen_server State changes have no effect. The user can provide information via the Env start parameter and the State returned from init/2 will be the State passed in following invocations.
- The server reply Timeout has no effect.
- The compile option from has no effect.
- The option {pseudo, true} overrides all other start options.
- Only the functions, besides own definitions, init/2 (called via oe_create*/2) and terminate/2 (called via corba:dispose/1) must be implemented.

By adopting the rules for pseudo objects described above we can use oe_create/2 to create server or pseudo objects, by excluding or including the option {pseudo, true}, without changing the call-back module.

To create a pseudo object do the following:

```
fingolfin 127> erl
Erlang (BEAM) emulator version 4.9

Eshell V4.9 (abort with ^G)
1> ic:gen(myDefinition, [{this, "MyModule::MyInterface"}]).
Erlang IDL compiler version 20
ok
2> make:all().
Recompile: oe_MyDefinition
Recompile: MyModule_MyInterface
Recompile: MyModule_MyInterface-impl
up_to_date
3> PseudoObj = MyModule_MyInterface:oe_create(Env, [{pseudo, true}]).
```

The call-back functions must be implemented as MyFunction(OE_THIS, State, Args), and called by MyModule_MyInterface:MyFunction(PseudoObj, Args).

Call-back Module

This section provides an example of how a call-back module may be implemented.

Note:

Arguments and Replies are determined by the IDL-code and, hence, not further described here.

```
0/0/0/_____
%%% File : Module_Interface_impl.erl
%%% Author :
%%% Purpose :
%%% Created :
-module('Module_Interface_impl').
-include_lib("orber/include/corba.hrl").
-include_lib("...").
%%----- EXPORTS-----
\%\% Arity depends on IC configuration parameters and the IDL
%% specification.
-export([own_function/X]).
%%----- gen_server specific -----
-export([init/1, terminate/2, code_change/3, handle_info/2]).
%% function : server specific
%,,______
init(InitialData) ->
   %% 'trap_exit' optional (have no effect if pseudo object).
   process_flag(trap_exit,true),
   %%--- Possible replies ---
   %% Reply and await next request
   {ok, State}.
   \%\% Reply and if no more requests within Time the special
   \%\% timeout message should be handled in the
   \label{eq:module_Interface_impl:handle_info/2} call-back function (use the
   %% IC option {{handle_info, "Module::Interface"}, true}).
   {ok, State, Timeout}
   %% Return ignore in order to inform the parent, especially if it is a
   %% supervisor, that the server, as an example, did not start in
   %% accordance with the configuration data.
   ignore
   %% If the initializing procedure fails, the reason
   %% is supplied as StopReason.
   {stop, StopReason}
terminate(Reason, State) ->
   ok.
code_change(OldVsn, State, Extra) ->
   {ok, NewState}.
```

```
%% If use IC option {{handle_info, "Module::Interface"}, true}.
%% (have no effect if pseudo object).
handle_info(Info, State) ->
    %%--- Possible replies ---
    \ensuremath{\text{\%\%}} Await the next invocation.
    {noreply, State}.
    %% Stop with Reason.
    {stop, Reason, State}.
%%--- two-way ------------
%% If use IC option {this, "Module:Interface"}
%% (Required for pseudo objects)
own_function(This, State, .. Arguments ..) ->
%% IC options this and from
own_function(This, From, State, .. Arguments ..) ->
%% IC option from
own_function(From, State, .. Arguments ..) ->
    %% Send explicit reply to client.
    corba:reply(From, Reply),
    %%--- Possible replies ---
    {noreply, State}
    {noreply, State, Timeout}
%% If not use IC option {this, "Module:Interface"}
own_function(State, .. Arguments ..) ->
    %%--- Possible replies ---
    %% Reply and await next request
    {reply, Reply, State}
    \% Reply and if no more requests within Time the special
    %% timeout message should be handled in the
    %% Module_Interface_impl:handle_info/2 call-back function (use the
    %% IC option {{handle_info, "Module::Interface"}, true}).
    {reply, Reply, State, Timeout}
    %% Stop the server and send Reply to invoking object.
    {stop, StopReason, Reply, State}
    %% Stop the server and send no reply to invoking object.
    {stop, StopReason, State}
    %% Raise exception. Any changes to the internal State is lost.
    corba:raise(Exception).
%%--- one-way ------
%% If use IC option {this, "Module:Interface"}
%% (Required for pseudo objects)
own_function(This, State, .. Arguments ..) ->
%% If not use IC option {this, "Module:Interface"}
own_function(State, .. Arguments ..) ->
    %%--- Possible results ---
```

Chapter 8

CORBA System and User Defined Exceptions

8.1 System Exceptions

Orber, or any other ORB, may raise a System Exceptions. These exceptions contain status- and minor-fields and may not appear in the operation's raises exception IDL-definition.

8.1.1 Status Field

The status field indicates if the request was completed or not and will be assigned one of the following erlang atoms:

| Status | Description |
|-------------------|---|
| 'COMPLETED_YES' | The operation was invoked on the target object but an error occured after the object replied. This occur, for example, if a server replies but Orber is not able to marshal and send the reply to the client ORB. |
| 'COMPLETED_NO' | Orber failed to invoke the operation on the target object. This occur, for example, if the object no longer exists. |
| 'COMPLETED_MAYBE' | Orber invoked the operation on the target object but an error occured and it is impossible to decide if the request really reached the object or not. |

Table 8.1: Table 1: System Exceptions Status

8.1.2 Minor Field

The minor field contains an integer (VMCID), which is related to a more specific reason why an invocation failed. The function orber:exception_info/1 can be used to map the minor code to a string. Note, for VMCID:s not assigned by the OMG or Orber, the documentation for that particular ORB must be consulted.

8.1.3 Supported System Exceptions

The OMG CORBA specification defines the following exceptions:

- 'BAD_CONTEXT' if a request does not containt a correct context this exception is raised.
- 'BAD_INV_ORDER' this exception indicates that operations has been invoked operations in the wrong order, which would cause, for example, a dead-lock.
- 'BAD_OPERATION' raised if the target object exists, but that the invoked operation is not supported.
- 'BAD_PARAM' is thrown if, for example, a parameter is out of range or otherwise considered illegal.
- 'BAD_TYPECODE' if illegal type code is passed, for example, encapsulated in an any data type the 'BAD_TYPECODE' exception will be raised.
- 'BAD_QOS' raised whenever an object cannot support the required quality of service.
- 'CODESET_INCOMPATIBLE' raised if two ORB's cannot communicate due to different representation of, for example, char and/or wchar.
- 'COMM_FAILURE' raised if an ORB is unable to setup communication or it is lost while an operation is in progress.
- 'DATA_CONVERSION' raised if an ORB cannot convert data received to the native representation. See also the 'CODESET_INCOMPATIBLE' exception.
- 'FREE_MEM' the ORB failed to free dynamic memory and failed.
- 'IMP_LIMIT' an implementation limit was exceeded in the ORB at run time. A object factory may, for example, limit the number of object clients are allowed to create.
- 'INTERNAL' an internal failure occured in an ORB, which is unrecognized. You may consider contacting the ORB provider's support.
- 'INTF_REPOS' the ORB was not able to reach the interface repository, or some other failure relating to the interface repository is detected.
- 'INITIALIZE' the ORB initialization failed due to, for example, network or configuration error.
- 'INVALID_TRANSACTION' is raised if the request carried an invalid transaction context.
- 'INV_FLAG' an invalid flag was passed to an operation, which caused, for example, a connection to be closed.
- 'INV_IDENT' this exception indicates that an IDL identifier is incorrect.
- 'INV_OBJREF' this exception is raised if an objet reference is malformed or a nil reference (see also corba:create_nil_objref/0).
- 'INV_POLICY' the invocation cannot be made due to an incompatibility between policy overrides that apply to the particular invocation.
- 'MARSHAL' this exception may be raised by the client- or server-side when either ORB is unable to marshal/unmarshal requests or replies.
- 'NO_IMPLEMENT' if the operation exists but no implementation exists, this exception is raised.
- 'NO_MEMORY' the ORB has run out of memory.
- 'NO_PERMISSION' the caller has insufficient privileges, such as, for example, bad SSL certificate.
- 'NO_RESOURCES' a general platform resource limit exceeded.
- 'NO_RESPONSE' no response available of a deferred synchronous request.

- 'OBJ_ADAPTER' indicates administrative mismatch; the object adapter is not able to associate an object with the implementation repository.
- 'OBJECT_NOT_EXIST' the object have been disposed or terminated; clients should remove all copies of the object reference and initiate desired recovery process.
- 'PERSIST_STORE' the ORB was not able to establish a connection to its persistent storage or data contained in the the storage is corrupted.
- 'REBIND' a request resulted in, for example, a 'LOCATION_FORWARD' message; if the policies are incompatible this exception is raised.
- 'TIMEOUT' raised if a request fail to complete within the given time-limit.
- 'TRANSACTION_MODE' a transaction policy mismatch detected.
- 'TRANSACTION_REQUIRED' a transaction is required for the invoked operation but the request contained no transaction context.
- 'TRANSACTION_ROLLEDBACK' the transaction associated with the request has already been rolled back or will be.
- 'TRANSACTION_UNAVAILABLE' no transaction context can be supplied since the ORB is unable to contact the Transaction Service.
- 'TRANSIENT' the ORB could not determine the current status of an object since it could not be reached. The error may be temporary.
- 'UNKNOWN' is thrown if an implementation throws a non-CORBA, or unrecognized, exception.

8.2 User Defined Exceptions

User exceptions is defined in IDL-files and is listed in operation's raises exception listing. For example, if we have the following IDL code:

```
module MyModule {
  exception MyException {};
  exception MyExceptionMsg { string ExtraInfo; };
  interface MyInterface {
    void foo()
      raises(MyException);
    void bar()
      raises(MyException, MyExceptionMsg);
    void baz();
    };
};
```

8.3 Throwing Exceptions

To be able to raise MyException or MyExceptionMsg exceptions, the generated MyModule.hrl must be included, and typical usage is:

8.4 Catching Exceptions

Depending on which operation we invoke we must be able to handle:

- foo MyException or a system exception.
- bar MyException, MyExceptionMsg or a system exception.
- baz a system exception.

Catching and matching exceptions can bee done in different ways:

Chapter 9

Orber Interceptors

9.1 Using Interceptors

For Inter-ORB communication, e.g., via IIOP, it is possible to intercept requests and replies. To be able to use Inteceptors Orber the configuration parameter interceptors must be defined.

9.1.1 Configure Orber to Use Interceptors

The configuration parameter interceptors must be defined, e.g., as command line option:

```
erl -orber interceptors "{native, ['myInterceptor']}"
```

It is possible to use more than one interceptor; simply add them to the list and they will be invoked in the same order as they appear in the list.

9.1.2 Creating Interceptors

Each supplied interceptor *must* export the following functions:

- new_out_connection/3 this operation is called when a client application calls an object residing on remote ORB.
- *new_in_connection/3* invoked when a client side ORB tries to set up a connection to the target ORB.
- out_request/6 supplies all request data on the client side ORB.
- out_request_encoded/6 similar to out_request but the request body is encode.
- *in_request_encoded/6* after a new request arrives at the target ORB the request data is passed to the inteceptor in encoded format.
- *in_request/6* prior to invoking the operation on the target object, the interceptor in_request is called.
- out_reply/6 after the target object replied the out_reply operation is called with the result of the object invocation.
- *out_reply_encoded/6* before sending a reply back to the client side ORB this operation is called with the result in encoded format.

- *in_reply_encoded/6* after the client side ORB receives a reply this function is called with the reply in encoded format.
- *in_reply/6* before delivering the reply to the client this operation is invoked.
- closed_in_connection/1 when a connection is terminated on the client side this function is called.
- *closed_out_connection/1* if an outgoing connection is terminated this operation will be invoked.

The operations new_out_connection, new_in_connection, closed_in_connection and closed_out_connection operations are only invoked *once* per connection. The remaining operations are called, as shown below, for every Request/Reply to/from remote CORBA Objects.

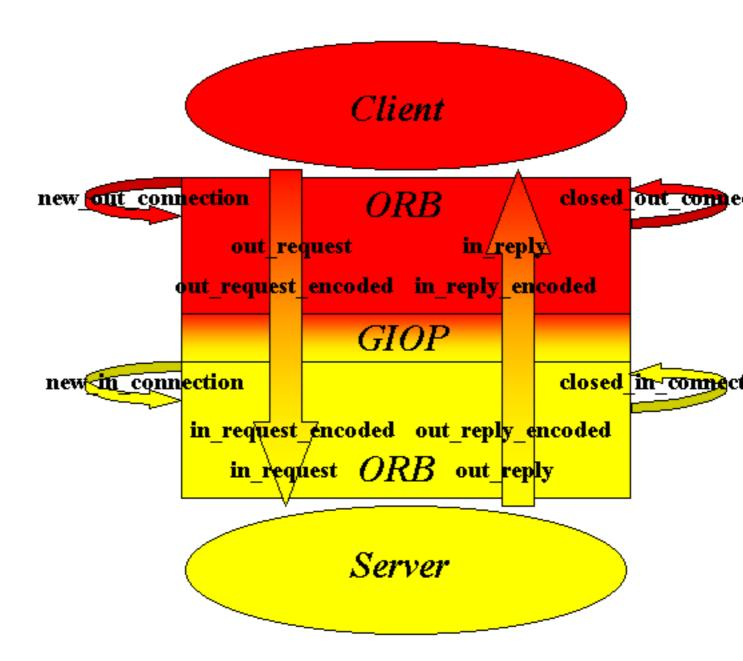


Figure 9.1: The Invocation Order of Interceptor Functions.

9.2 Interceptor Example

Assume we want to create a simple access service which purpose is to:

- Only allow incoming request from ORB's residing on a certain set of nodes.
- Restict the objects any client may invoke operations on.
- Only allow outgoing requests to call a limited set of external ORB's.
- Add a checksum to each binary request/reply body.

To restricts the access we use a protected and named ets-table holding all information. How the ets-table is initiated and maintained is implementation specific, but it contain {Node, ObjectTable, ChecksumModule} where Node is used as ets-key, ObjectTable is a reference to another ets-table in which we store which objects the clients are allowed to invoke operations on and ChecksumModule determines which module we should use to handle the checksums.

The returned tuple, i.e., {ObjTable, ChecksumModule}, will be passed as the first argument whenever invoking one of the interceptor functions. Unless the connection attempt did not fail we are now ready for receiving requests from the client side ORB.

When a new request comes in the first interceptor function to be invoked is in_request_encoded. We will remove the checksum from the coded request body in the following way:

```
in_request_encoded({ObjTable, ChecksumModule}, ObjKey, Ctx, Op, Bin, Extra) ->
   NewBin = ChecksumModule:remove_checksum(Bin),
   {NewBin, Extra}.
```

If the checksum check fails the ChecksumModule should invoke exit/1. But if the check succeeded we are now ready to check if the client-ORB objects are allowed to invoke operations on the target object. Please note, it is possible to run both checks in in_request_encoded. Please note, the checksum calculation must be relatively fast to ensure a good throughput.

If we want to we can restrict any clients to only use a subset of operations exported by a server:

```
in_request({ObjTable, ChecksumModule}, ObjKey, Ctx, Op, Params, Extra) ->
    case ets:lookup(ObjTable, {ObjKey, Op}) of
    [] ->
        exit("Client tried to invoke illegal operation");
    [SomData] ->
        {Params, Extra}
    end.
```

At this point Orber are now ready to invoke the operation on the target object. Since we do not care about what the reply is the out_reply function do nothing, i.e.:

```
out_reply(_, _, _, _, Reply, Extra) ->
     {Reply, Extra}.
```

If the client side ORB expects a checksum to be added to the reply we add it by using:

```
out_reply_encoded({ObjTable, ChecksumModule}, ObjKey, Ctx, Op, Bin, Extra) ->
   NewBin = ChecksumModule:add_checksum(Bin),
   {NewBin, Extra}.
```

Warning:

If we manipulate the binary as above the behaviour *must* be Bin == remove_checksum(add_checksum(Bin)).

For outgoing requests the principle is the same. Hence, it is not further described here. The complete interceptor module would look like:

```
-module(myInterceptor).
%% Interceptor functions.
-export([new_out_connection/3,
         new_in_connection/3,
         closed_in_connection/1,
         closed_out_connection/1,
         in_request_encoded/6,
         in_reply_encoded/6,
         out_reply_encoded/6,
         out_request_encoded/6,
         in_request/6,
         in_reply/6,
         out_reply/6,
         out_request/6]).
new_in_connection(Arg, Host, Port) ->
    %% Since we only use one interceptor we do not care about the
    %% input Arg since it is set do undefined by Orber.
    case ets:lookup(in_access_table, Host) of
         [] ->
            %% We may want to log the Host/Port to see if someone tried
            %% to hack in to our system.
            exit("Access not granted");
         [{Host, ObjTable, ChecksumModule}] ->
            {ObjTable, ChecksumModule}
    end.
new_out_connection(Arg, Host, Port) ->
    case ets:lookup(out_access_table, Host) of
```

```
[] ->
            exit("Access not granted");
         [{Host, ObjTable, ChecksumModule}] ->
            {ObjTable, ChecksumModule}
    end.
in_request_encoded({_, ChecksumModule}, ObjKey, Ctx, Op, Bin, Extra) ->
    NewBin = ChecksumModule:remove_checksum(Bin),
    {NewBin, Extra}.
in_request({ObjTable, _}, ObjKey, Ctx, Op, Params, Extra) ->
    case ets:lookup(ObjTable, {ObjKey, Op}) of
            exit("Client tried to invoke illegal operation");
         [SomData] ->
            {Params, Extra}
    end.
out_reply(_, _, _, Reply, Extra) ->
    {Reply, Extra}.
out_reply_encoded({_, ChecksumModule}, ObjKey, Ctx, Op, Bin, Extra) ->
    NewBin = ChecksumModule:add_checksum(Bin),
    {NewBin, Extra}.
out_request({ObjTable, _}, ObjKey, Ctx, Op, Params, Extra) ->
    case ets:lookup(ObjTable, {ObjKey, Op}) of
            exit("Client tried to invoke illegal operation");
         [SomeData] ->
            {Params, Extra}
    end.
out_request_encoded({_, ChecksumModule}, ObjKey, Ctx, Op, Bin, Extra) ->
    NewBin = ChecksumModule:add_checksum(Bin),
    {NewBin, Extra}.
in_reply_encoded({_, ChecksumModule}, ObjKey, Ctx, Op, Bin, Extra) ->
    NewBin = ChecksumModule:remove_checksum(Bin),
    {NewBin, Extra}.
in_reply(_, _, _, Reply, Extra) ->
    {Reply, Extra}.
closed_in_connection(Arg) ->
    %% Nothing to clean up.
    Arg.
closed_out_connection(Arg) ->
    %% Nothing to clean up.
    Arg.
```

Note:

One can also use interceptors for debugging purposes, e.g., print which objects and operations are invoked with which arguments and the outcome of the operation. In conjunction with the configuration parameter orber_debug_level it is rather easy to find out what went wrong or just to log the traffic.

Chapter 10

Tools, Debugging and FAQ

This chapter describe the available tools and debugging facilities for Orber. Also contain a FAQ listing of the most common mistakes.

10.1 OrberWeb

10.1.1 Using OrberWeb

OrberWeb is intended to make things easier when developing and testing applications using Orber. The user is able to interact with Orber via a GUI by using a web browser.

OrberWeb requires that the application WebTool is available and started on at least one node; if so OrberWeb can usually be used to to access Orber nodes supporting the Interoperable Naming Service. How to start OrberWeb is described in Starting OrberWeb [page 92]

The OrberWeb GUI consists of a Menu Frame and a Data Frames.

The Menu Frame

The menu frame consists of:

- Node List which node to access.
- *Configuration* see how Orber on the current node is configured.
- Name Service browse the NameService and add/remove a Context/Object.
- IFR Types see which types are registered in IFR.
- Create Object create a new object and, possibly, store it in the NameService.



Figure 10.1: The Menu Frame.

Which nodes we can access is determined by what is returned when invoking <code>[node()|nodes()]</code>. If you cannot see a desired node in the list, you have to call <code>net_adm:ping(Node)</code>. But this requires that the node is started with the distribution switched on (e.g. <code>erl -sname myNode)</code>; this also goes for the node <code>OrberWeb</code> is running on.

The Configuration Data Frame

When accessing the *Configuration* page OrberWeb presents a table containing the configuration settings [page 14] for the target node.

| Key | Value |
|-------------------------------|----------------|
| IIOP Request Timeout | infinity |
| IIOP Connection Timeout | infinity |
| IIOP Setup Connection Timeout | infinity |
| IIOP Port | 4001 |
| Bootstrap Port | 4001 |
| Orber Domain | MyDomain |
| Nodes in Domain | [main@shagrat] |
| Default GIOP Version | {1,1} |
| Objectkeys GC | infinity |
| Using Interceptors | false |
| Debug Level | 10 |
| ORBInitRef | undefined |
| ORBDefaultInitRef | undefined |
| [[{Key, Value}] | Change it |

Figure 10.2: Configuration Settings.

It is also possible to change those configuration parameters which can be changed when Orber is already started. The Key-Value pairs is given as a list of tuples, e.g., $[\{orber_debug_level, 5\}, \{iiop_timeout, 60\}, \{giop_version, \{1,2\}\}]$. If one tries to update a parameter which may not be changed an error message will be displayed.

The IFR Data Frame

All types registered in the IFR (Interface Repository) which have an associated IFR-id can be viewed via the IFR Data Frame. This gives the user an easy way to confirm that all necessary IDL-specifications have been properly registered. All available types are listed when choosing IFR Types in the menu fram:

Interface Repository Modules Interfaces Structs Vnions Exceptions Constants Enumerants Aliases Attributes Operations Contained Typedef

Figure 10.3: Select Type.

After selecting a type all defintions of that particular type will be displayed. If no such bindings exists the table will be empty.

Since Orber adds defintions to the IFR when it is installed (e.g. CosNaming), not only types defined by the user will show up in the table. In the figure below you find the NameService exceptions listed.

Interface Repository

ir_ExceptionDef

IDL:omg.org/CosNaming/NamingContext/AlreadyBound:1.0

IDL:omg.org/CosNaming/NamingContext/CannotProceed:1.0

IDL:omg.org/CosNaming/NamingContext/InvalidName:1.0

IDL:omg.org/CosNaming/NamingContext/NotEmpty:1.0

IDL:omg.org/CosNaming/NamingContext/NotFound:1.0

IDL:omg.org/CosNaming/NamingContextExt/InvalidAddress:1.0

Go Back

Figure 10.4: List Registered Exceptions.

The NameService Data Frame

The NameService main purpose is to make possible to bind object refrences, which can client applications can resolve and invoke operations on. Initially, the NameService is empty. The most common scenario, is that user applications create Contexts and add objects in the NameService. OrberWeb allows the user to do the very same thing.

When referencing an object or context you must use stringified NameComponents. For more information see the Interoperable Naming Service [page 45]. In the following example we will use the string <code>org/erlang/TheObjectName</code>, where <code>org</code> and <code>erlang</code> will be contexts and <code>TheObjectName</code> the name the object will be bound to.

Since the NameService is empty in the beginning, the only thing we can do is creating a new context. Simply write *org* in the input field and press New Context. If OrberWeb was able to create the context or not, is shown in the completion message. If succesfull, just press the Go Back button. Now, a link named *org* should be listed in the table. In the right column the context type is displayed. Contexts are associated with *ncontext* and objects with *nobject*.

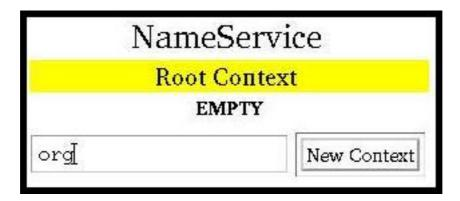


Figure 10.5: Add a New Context.

To create the next level context (i.e. erlang), simply follow the link and repeat the procedure. If done correctly, a table containing the same data as the following figure should be the result if you follow the *erlang* link. Note, that the path is displayed in the yellow field.

If a context does not contain any sub-contexts or object bindings, it is possible to delete the context. If these requirements are met, a Delete Context button will appear. A completion status message will be displayed after deleting the context.

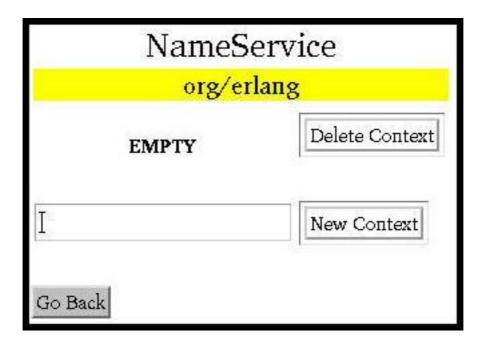


Figure 10.6: Delete Context.

Now it is possible to bind an object using the complete name string. To find out how this is done using OrberWeb see Object Creation [page 90]. For now, we will just assume that an object have been created and bound as *TheObjectName*.



Figure 10.7: Object Stored in the NameService.

If you follow the *TheObjectName* link, data about the bound object will be presented. Note, depending on which type of object it is, the information given differs. It would, for example, not be possible to display a Pid for all types of objects since it might reside on a Java-ORB. In the figure below a CosNotification FilterFactory have been bound under the name *org/erlang/TheObjectName*.

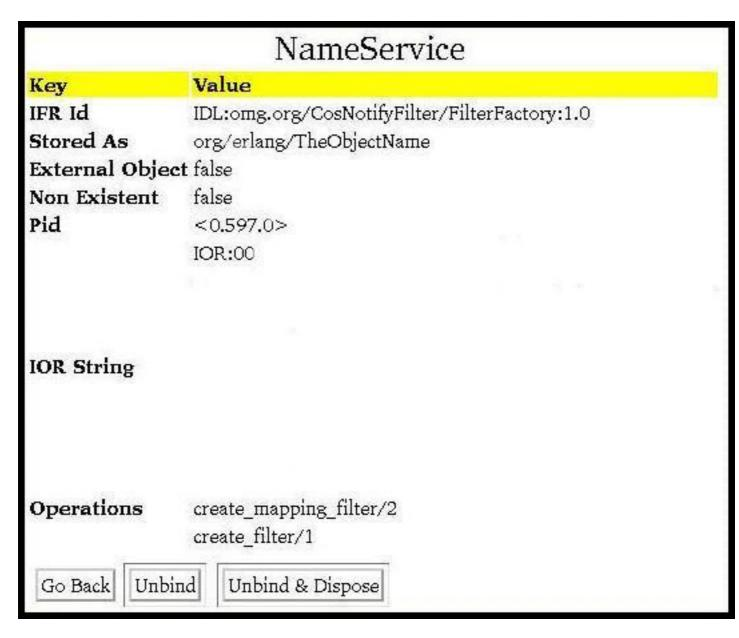


Figure 10.8: Object Data.

OrberWeb also makes it possible to remove a binding and dispose the associated object. Pressing *Unbind* the binding will be removed but the object will still exist. But, if the *Unbind & Dispose* button is pressed, the binding will be removed and the object terminated.

The Object Creation Data Frame

This part makes it possible to create a new object and, if wanted, store it the NameService.

| | Create a New Object |
|----------------|--|
| Module | Module_Interface |
| Arguments | ["String", {logfile, "/tmp/MyLoggFile"}] |
| Options | [{regname, {global, "TheObjectName } }] |
| Name String | org/erlang/TheObjectName |
| Operation to u | se Bind Rebind |
| | Create it |

Figure 10.9: Create a New Object.

- *Module* simply type the name of the module of the object type you want to create. If the module begins with a capital letter, we normally must write 'Module_Interface'. But, when using OrberWeb, you shall *NOT*. Since we cannot create linked objects this is not an option.
- Arguments the supplied arguments must be written as a single Erlang term. That is, as a list or tuple containing other Erlang terms. The arguments will be passed to the init function of the object. It is, however, not possible to use Erlang records. If OrberWeb is not able to parse the arguments, an error message will be displayed. If left empty, an empty list will be passed.
- *Options* the options can be the ones listed under Module_Interface [page 123] in Orber's Reference manual. Hence, they are not further described here. But, as an example, in the figure above we started the object as globally registered. If no options supplied the object will be started as default.
- Name String if left empty the object will not be registered in the NameService. Hence, it is important that you can access the object in another way, otherwise a zombie process is created. In the previous section we used the name string org/erlang/TheObjectName. If we choose the same name here, the listed contexts (i.e. org and erlang) must be created before we can create and bind the object to TheObjectName. If this requirement is not met, OrberWeb cannot bind the object. Hence, the object will be terminated and an error message displayed.
- *Operation to use* which option choosed will determine the behaviour of OrberWeb. If you choose *bind* and a binding already exists an error message will be displayed and the newly started object terminated. But if you choose *rebind* any existing binding will over-written.

10.1.2 Starting OrberWeb

You may choose to start OrberWeb on node, on which Orber is running or not. But the Erlang distribution must be started (e.g. by using -sname aNodeName). Now, all you have to do is to invoke:

```
erl> webtool:start().
WebTool is availible at http://localhost:8888/
Or http://127.0.0.1:8888/
```

Type one of the URL:s in your web-browser. If you want to access the WebTool application from different machine, just replace localhost with its name. For more information, see the WebTool documentation.

10.2 Debugging

10.2.1 Tools and FAQ

Persons who use Orber for the first time may find it hard to tell what goes wrong when tryong to setup communication between an Orber-ORB and ORB:s supplied by another vendor or another Orber-ORB. The purpose of this chapter is to inform about the most common mistakes and what tools one can use to overcome these problems.

Tools

To begin with, Orber can be configured to run in debug mode. There are four ways to set this parameter:

- erl -orber orber_debug_level 10 can be added to a start-script.
- corba:orb_init([{orber_debug_level, 10}]) this operation must be invoked before starting Orber.
- orber:configure(orber_debug_level, 10) this operation can be invoked at any time.
- OrberWeb via the Configuration menu one can easily change the configuration. For more information, se the OrberWeb chapter in this User's Guide.

When Orber runs i debug mode, printouts will be generated if anything abnormal occurs (not necessarily an error). An error message typically looks like:

In the example above, we tried to create an object with an incorrect option (i.e. should have been {pseudo,true}).

If you are not able to solve the problem, you should include all generated reports when contacting support or using the erlang-questions mailing list.

It is easy to forget to, for example, set all fields in a struct, which one may not discover when developing an application using Orber. When using a typed language, such faults would cause a compile time error. To avoid these mistakes, Orber allows the user to activate automatic typechecking of all local invocations of CORBA Objects. For this feature to be really useful, the user must create test suites

which cover as much as possible. For example, invoking an operation with invalid or incorrect arguments should also be tested. This option can be activated for one object or all object via:

- 'MyModuyle_MyInterface':oe_create(Env, [{local_typecheck, true}]) This approach will only activate, or deactivate, typechecking for the returned instance. Naturally, this option can also be passed to oe_create_link/2, corba:create/4 and corba:create_link/4.
- *erl -orber flags 2* can be added to a start-script. All object invocations will be typechecked, unless overridden by the previous option.
- *corba:orb_init([{flags, 16#0002}])* this operation must be invoked *before* starting Orber. Behaves as the previous option.

If incorrect data is passed or returned, Orber uses the error_logger to generate logs, which can look like:

Note, that the arity is equivalent to the IDL-file. In the example above, an undefined enumerant was used. In most cases, it is usefull to set the configuration parameter orber_debug_level 10 as well. Due to the extra overhead, this option *MAY ONLY* be used during testing and development. For more information, see also configuration settings [page 14].

It is also possible to trace all communication between an Orber-ORB and, for example, a Java-ORB, communicating via IIOP. All you need to do is to activate an interceptor [page 77]. Normally, the users must implement the interceptor themselves, but for your convenience Orber includes two pre-compiled interceptors called orber_iiop_tracer and orber_iiop_tracer_silent.

Warning:

Logging all traffic is *expensive*. Hence, only use the supplied interceptors during test and development.

The orber_iiop_tracer and orber_iiop_tracer_silent interceptors uses the error_logger module to generate the logs. If the traffic is intense you probably want to write the reports to a log-file. This is done by, for example, invoking:

```
erl> error_logger:tty(false).
erl> error_logger:logfile({open, "/tmp/IIOPTrace"}).
```

The IIOPTrace file will contain, if you use the orber_iiop_tracer interceptor, reports which looks like:

The orber_iiop_tracer_silent will not log GIOP encoded data. To activate one the interceptors, you have two options:

- erl -orber interceptors "{native, [orber_iiop_tracer]}" can be added to a start-script.
- *corba:orb_init([{interceptors, {native, [orber_iiop_tracer_silent]}}}])* this operation must be invoked *before* starting Orber.

FAO

Q: When my client, typically written in C++ or Java, invoke narrow on an Orber object reference it fails?

A: You must register your application in the IFR by invoking oe_register(). If the object was created by a COS-application, you must run install (e.g. cosEventApp:install()).

A: Confirm, by consulting the IDL specifications, that the received object reference really inherit from the interface you are trying to narrow it to.

Q: I am trying to register my application in the IFR but it fails. Why?

A: If one, or more, interface in your IDL-specification inherits from other interface(s), you must register them before registering your application. Note, this also apply when you inherit interfaces supported by a COS-application. Hence, they must be installed prior to registration of your application.

Q: I have a Orber client and server residing on two different Orber instances but I only get the 'OBJECT_NOT_EXIST' exception, even though I am sure that the object is still alive?

A: If the two Orber-ORB's are not intended to be a part of multi-node ORB, make sure that the two Orber-ORB's have different *domain* names set (see configuration settings [page 14]). The easiest way to confirm this is to invoke orber:info() on each node.

Q: When I'm trying to install and/or start Orber it fails?

A: Make sure that no other Orber-ORB is already running on the same node. If so, change the iiop_port configuration parameter (see configuration settings [page 14]).

Q: My Orber server is invoked via IIOP but Orber cannot marshal the reply?

A: Consult your IDL file to confirm that your replies are of the correct type. If it is correct and the return type is, for exapmle, a struct, make sure you have set every field in the struct. If you do not do that it will be set to the atom 'undefined', which most certainly is not correct.

A: Check that you handle inout and out parameters correctly (see the IDL specification). For example, a function which have one out-parameter and should return void, then your call-back module should return {reply, {ok, OutParam}, State}. Note, even though the return value is void (IDL) you must reply with ok.

Q: I cannot run Orber as a multi-node ORB?

A: Make sure that the Erlang distribution have been started for each node and the cookies are correct. For more information, consult the Sytem Documentation

Orber Reference Manual

Short Summaries

- Erlang Module CosNaming [page 112] The CosNaming service is a collection of interfaces that together define the naming service.
- Erlang Module **CosNaming_BindingIterator** [page 115] This interface supports iteration over a name binding list.
- Erlang Module **CosNaming_NamingContext** [page 117] This interface supports different bind and access functions for names in a context.
- Erlang Module **CosNaming_NamingContextExt** [page 121] This interface contains operation for converting a Name sequence to a string and back.
- Erlang Module Module_Interface [page 123] Orber generated stubs/skeletons.
- Erlang Module any [page 129] the corba any type
- Erlang Module corba [page 131] The functions on CORBA module level
- Erlang Module corba_object [page 138] The CORBA Object interface functions
- Erlang Module **fixed** [page 141] the corba fixed type
- Erlang Module **interceptors** [page 143] Describe the functions which must be exported by any supplied Orber native interceptor.
- Erlang Module **Iname** [page 148] Interface that supports the name pseudo-objects.
- Erlang Module **Iname_component** [page 150] Interface that supports the name pseudo-objects.
- Erlang Module orber [page 152] The main module of the Orber application
- Erlang Module orber_acl [page 162] Orber ACL operations
- Erlang Module orber_diagnostics [page 164] Diagnostics API for Orber
- Erlang Module **orber_ifr** [page 165] The Interface Repository stores representations of IDL information
- Erlang Module orber_tc [page 180] Help functions for IDL typecodes

CosNaming

No functions are exported.

CosNaming_BindingIterator

The following functions are exported:

- next_one(BindinIterator) -> Return [page 115] Return a binding
- next_n(BindinIterator, HowMany) -> Return [page 115] Return a binding list
- destroy(BindingIterator) -> Return [page 115] Destroy the iterator object

CosNaming_NamingContext

The following functions are exported:

- bind(NamingContext, Name, Object) -> Return [page 118] Bind a Name to an Object
- rebind(NamingContext, Name, Object) -> Return [page 118] Bind an Object to the Name even if the Name already is bound
- bind_context(NamingContext1, Name, NamingContex2) -> Return [page 118] Bind a Name to an NamingContext
- rebind_context(NamingContext1, Name, NamingContex2) -> Return [page 118] Bind an NamingContext to the Name even if the Name already is bound
- resolve(NamingContext, Name) -> Return [page 118] Retrieve an Object bound to Name
- unbind(NamingContext, Name) -> Return [page 119] Remove the binding for a Name
- new_context(NamingContext) -> Return [page 119] Create a new NamingContext
- bind_new_context(NamingContext, Name) -> Return [page 119] Create a new NamingContext and bind it to a Name
- destroy(NamingContext) -> Return [page 119] Destroy a NamingContext
- list(NamingContext, HowMany) -> Return [page 119] List returns a all bindings in the context

CosNaming_NamingContextExt

- to_string(NamingContext, Name) -> Return [page 121] Stringify a Name sequence to a string
- to_name(NamingContext, NameString) -> Return [page 121] Convert a stringified Name to a Name sequence
- to_url(NamingContext, AddressString, NameString) -> Return [page 121] Return an URL string constructed from the given Address and Name strings
- resolve_str(NamingContext, NameString) -> Return [page 121] Return the object associated, if any, with the given name string

Module Interface

- Module_Interface:typeID() -> TypeId [page 124] Return the Type ID related to this stub/skeleton
- Module_Interface:oe_create() -> ObjRef [page 124] Start a Orber server.
- Module_Interface:oe_create_link() -> ObjRef [page 124] Start a linked Orber server.
- Module_Interface:oe_create(Env) -> ObjRef [page 124] Start a Orber server.
- Module_Interface:oe_create_link(Env) -> ObjRef [page 124] Start a linked Orber server.
- Module_Interface:oe_create(Env, Options) -> ObjRef [page 124] Start a Orber stub/skeleton
- Module_Interface:oe_create_link(Env, Options) -> Return [page 125] Start a Orber stub/skeleton
- Module_Interface:own_functions(ObjRef, Arg1, ..., ArgN) -> Reply [page 126] User defined function which is not a part of Orber
- Module_Interface:own_functions(ObjRef, Options, Arg1, ..., ArgN) ->
 Reply
 [page 126] User defined function which is not a part of Orber
 - [page 126] User defined function which is not a part of Orber
- Module_Interface_impl:init(Env) -> CallReply [page 126] User defined function which is not a part of Orber
- Module_Interface_impl:terminate(Reason, State) -> ok [page 127] User defined function which is not a part of Orber
- Module_Interface_impl:code_change(OldVsn, State, Extra) -> CallReply [page 127] User defined function which is not a part of Orber
- Module_Interface_impl:handle_info(Info, State) -> CallReply [page 127] User defined function which is not a part of Orber
- Module_Interface_impl:own_functions(State, Arg1, ..., ArgN) ->
 CallReply
 [page 127] User defined function which is not a part of Orber
- Module_Interface_impl:own_functions(This, State, Arg1, ..., ArgN) ->
 CallReply
 [page 127] User defined function which is not a part of Orber
- Module_Interface_impl:own_functions(This, From, State, Arg1, ..., ArgN) -> ExtCallReply
 [page 127] User defined function which is not a part of Orber
- Module_Interface_impl:own_functions(From, State, Arg1, ..., ArgN) ->
 ExtCallReply
 [nage 127] Hear defined function which is not a part of Orber
 - [page 127] User defined function which is not a part of Orber
- Module_Interface_impl:own_functions(State, Arg1, ..., ArgN) -> CastReply
 - [page 127] User defined function which is not a part of Orber
- Module_Interface_impl:own_functions(This, State, Arg1, ..., ArgN) ->
 CastReply
 [page 127] User defined function which is not a part of Orber

any

The following functions are exported:

- create() -> Result [page 129] Create an any record
- create(Typecode, Value) -> Result [page 129] Create an any record
- set_typecode(A, Typecode) -> Result [page 129] Set the typecode field
- get_typecode(A) -> Result [page 129] Fetch the typecode
- set_value(A, Value) -> Result [page 130] Set the value field
- get_value(A) -> Result [page 130] Fetch the value

corba

- create(Module, TypeID) -> Object [page 131] Create and start a new server object
- create(Module, TypeID, Env) -> Object [page 131] Create and start a new server object
- create(Module, TypeID, Env, Optons1) -> Object [page 131] Create and start a new server object
- create_link(Module, TypeID) -> Object [page 131] Create and start a new server object
- create_link(Module, TypeID, Env) -> Object [page 131] Create and start a new server object
- create_link(Module, TypeID, Env, Options2) -> Reply [page 131] Create and start a new server object
- dispose(Object) -> ok [page 132] Stop a server object
- create_nil_objref() -> Object [page 132] Stop a server object
- create_subobject_key(Object, Key) -> Result [page 132] Add an Erlang term to a private key field
- get_subobject_key(Object) -> Result [page 133] Fetch the contents of the private key field
- get_pid(Object) -> Result [page 133] Get the process id from an object key
- raise(Exception)
 [page 133] Generate an Erlang throw
- reply(To, Reply) -> true [page 133] Send explicit reply to client

- resolve_initial_references(ObjectId) -> Object [page 133] Return the object reference for the given object id
- resolve_initial_references(ObjectId, Contexts) -> Object [page 133] Return the object reference for the given object id
- add_initial_service(ObjectId, Object) -> boolean() [page 134] Add a new initial service and associate it with the given id
- remove_initial_service(ObjectId) -> boolean() [page 134] Remove association between the given id and service
- list_initial_services() -> [ObjectId] [page 134] Return a list of supported object id's
- resolve_initial_references_remote(ObjectId, Address) -> Object [page 134] Return the object reference for the given object id
- resolve_initial_references_remote(ObjectId, Address, Contexts) -> Object [page 134] Return the object reference for the given object id
- list_initial_services_remote(Address) -> [ObjectId] [page 135] Return a list of supported object id's
- list_initial_services_remote(Address, Contexts) -> [ObjectId] [page 135] Return a list of supported object id's
- object_to_string(Object) -> IOR_string [page 135] Convert the object reference to the external string representation
- string_to_object(IOR_string) -> Object
 [page 135] Convert the external string representation to an object reference
- string_to_object(IOR_string, Contexts) -> Object [page 135] Convert the external string representation to an object reference
- print_object(Data [, Type]) -> ok | {'EXCEPTION', E} | {'EXIT', R} |
 string()
 [page 136] Print the supplied object
- add_alternate_iiop_address(Object, Host, Port) -> NewObject |
 {'EXCEPTION', E}
 [page 136] Add ALTERNATE_HOP_ADDRESS component to the supplied local object
- orb_init(KeyValueList) -> ok | {'EXIT', Reason} [page 137] Configure Orber before starting it

corba_object

- get_interface(Object) -> InterfaceDef [page 138] Fetch the interface description
- is_nil(Object) -> boolean()
 [page 138] Return true, if the given object is a NIL object reference, otherwise false
- is_a(Object, Logical_type_id) -> Return [page 138] Return true if the target object is an, or inherit from, object of the given type

- is_a(Object, Logical_type_id, Contexts) -> Return [page 138] Return true if the target object is an, or inherit from, object of the given type
- is_remote(Object) -> boolean()
 [page 139] Determine whether or not an object reference is remote
- non_existent(Object) -> Return [page 139] Return false if the target object do not exist, otherwise true
- non_existent(Object, Contexts) -> Return [page 139] Return false if the target object do not exist, otherwise true
- not_existent(Object) -> Return [page 139] Return false if the target object do not exist, otherwise true
- not_existent(Object, Contexts) -> Return [page 139] Return false if the target object do not exist, otherwise true
- is_equivalent(Object, OtherObject) -> boolean() [page 139] Return true if the target object and the supplied object easily can be determined to be equal, otherwise false
- hash(Object, Maximum) -> int() [page 140] Return a hash value based on the target object

fixed

The following functions are exported:

- create(Digits, Scale, Value) -> Result [page 142] Create a fixed type
- get_typecode(Fixed) -> Result
 [page 142] Create TypeCode representing the supplied fixed type
- add(Fixed1, Fixed2) -> Result [page 142] Add the supplied Fixed types
- subtract(Fixed1, Fixed2) -> Result [page 142] Subtract Fixed2 from Fixed1
- multiply(Fixed1, Fixed2) -> Result [page 142] Multiply Fixed1 with Fixed2
- divide(Fixed1, Fixed2) -> Result [page 142] Divide Fixed1 with Fixed2
- unary_minus(Fixed) -> Result [page 142] Negate the supplied Fixed Type

interceptors

- new_in_connection(Ref, Host, Port) -> NewRef [page 144] Invoke when a new client ORB wants to setup a connection
- new_out_connection(Ref, Host, Port) -> NewRef [page 144] Invoke when setting up a new connection to a server side ORB

- closed_in_connection(Ref) -> NewRef
 [page 144] Invoke when an existing connection to a client side ORB have been terminated
- closed_out_connection(Ref) -> NewRef [page 144] Invoke when an existing connection to a server side ORB have been terminated
- in_reply(Ref, Obj, Ctx, Op, Data, Extra) -> Reply [page 145] Invoke when replies arrives at the client side ORB
- in_reply_encoded(Ref, Obj, Ctx, Op, Bin, Extra) -> Reply [page 145] Invoke when replies arrives at the client side ORB with undecoded reply body
- in_request(Ref, Obj, Ctx, Op, Args, Extra) -> Reply [page 145] Invoke when requests arrive at the server side ORB
- in_request_encoded(Ref, Obj, Ctx, Op, Bin, Extra) -> Reply [page 145] Invoke when requests arrive at the server side ORB with undecoded request body
- out_reply(Ref, Obj, Ctx, Op, Data, Extra) -> Reply [page 146] Invoke after the target object replied
- out_reply_encoded(Ref, Obj, Ctx, Op, Bin, Extra) -> Reply [page 146] Invoke after the target object replied with the reply encoded
- out_request(Ref, Obj, Ctx, Op, Args, Extra) -> Reply [page 146] Invoke on the client side ORB before encoding and sending the request
- out_request_encoded(Ref, Obj, Ctx, Op, Bin, Extra) -> Reply [page 146] Invoke on the client side ORB before sending the request

Iname

- create() -> Return [page 148] Create a new name
- insert_component(Name, N, NameComponent) -> Return [page 148] Insert a new name component in a name
- get_component(Name, N) -> Return
 [page 148] Get a name component from a name
- delete_component(Name, N) -> Return [page 149] Delete a name component from a name
- num_components(Name) -> Return
 [page 149] Count the number of name components in a name
- equal(Name1, Name2) -> Return [page 149] Test if two names are equal
- less_than(Name1, Name2) -> Return [page 149] Test if one name is lesser than the other
- to_idl_form(Name) -> Return
 [page 149] Transform a pseudo name to an IDL name
- from_idl_form(Name) -> Return [page 149] Transform an IDL name to a pseudo name

Iname_component

The following functions are exported:

- create() -> Return
 [page 150] Create a new name component
- get_id(NameComponent) -> Return
 [page 150] Get the id field of a name component
- set_id(NameComponent, Id) -> Return [page 150] Set the id field of a name component
- get_kind(NameComponent) -> Return [page 150] Get the kind field of a name component
- set_kind(NameComponent, Kind) -> Return [page 151] Set the kind field of a name component

orber

- start() -> ok [page 152] Start the Orber application
- start(Type) -> ok [page 152] Start the Orber application
- startlightweight() -> ok [page 152] Start the Orber application as lightweight
- start_lightweight(Addresses) -> ok [page 152] Start the Orber application as lightweight
- jump_start(Port) -> ok | {'EXIT', Reason} [page 153] Start the Orber application during tests
- stop() -> ok [page 153] Stop the Orber application
- info() -> ok [page 153] Generate Info Report, which contain Orber's configuration settings
- info(IoType) -> ok | {'EXIT', Reason} | string() [page 153] Generate Info Report, which contain Orber's configuration settings
- exception_info(Exception) -> {ok, string()} | {error, Reason} [page 153] Return a printable string, which describes the supplied exception
- is_lightweight() -> boolean()
 [page 153] Is the application started as lightweight?
- get_lightweight_nodes() -> RemoteModifierList | false [page 153] Get the Remote Modifier list.
- get_tables() -> [Tables]
 [page 153] Get the Mnesia tables Orber uses.
- get_ORBInitRef() -> string() | undefined [page 153] Get the initial reference address.
- get_ORBDefaultInitRef() -> string() | undefined [page 154] Get the initial reference address.

- domain() -> string()
 [page 154] Display the Orber domain name
- iiop_port() -> int()
 [page 154] Display the IIOP port number
- iiop_out_ports() -> 0 | {Min, Max} [page 154] Display the ports Orber may use when connecting to another ORB
- iiop_ssl_port() -> int() [page 154] Display the IIOP port number used for secure connections
- iiop_timeout() -> int() (milliseconds) [page 154] Display the IIOP timeout value
- iiop_connection_timeout() -> int() (milliseconds) [page 154] Display the IIOP connection timeout value
- iiop_connections() -> Result [page 155] List all existing connections to/from other ORB's
- iiop_connections(Direction) -> Result [page 155] List all existing connections to/from other ORB's
- iiop_connections_pending() -> Result [page 155] List all connections to another ORB currently being set up
- iiop_in_connection_timeout() -> int() (milliseconds) [page 155] Display the IIOP connection timeout value for incoming connections
- iiop_acl() -> Result
 [page 155] Return the ACL configuration
- activate_audit_trail() -> Result [page 156] Activate IIOP audit/trail
- activate_audit_trail(Verbosity) -> Result [page 156] Activate IIOP audit/trail
- deactivate_audit_trail() -> Result [page 156] Deactivate IIOP audit/trail
- add_listen_interface(IP, Type) -> Result [page 156] Add a new listen process for incoming connection
- add_listen_interface(IP, Type, Port) -> Result [page 156] Add a new listen process for incoming connection
- remove_listen_interface(Ref) -> ok [page 157] Terminate listen process for incoming connection
- secure() -> no | ssl [page 157] Display the security mode Orber is running in
- ssl_server_certfile() -> string()
 [page 157] Display the path to the server certificate
- ssl_client_certfile() -> string()
 [page 157] Display the path to the client certificate
- set_ssl_client_certfile(Path) -> ok [page 157] Set the value of the client certificate
- ssl_server_verify() -> 0 | 1 | 2 [page 157] Display the SSL verification type for incoming calls
- ssl_client_verify() -> 0 | 1 | 2 [page 157] Display the SSL verification type for outgoing calls

- set_ssl_client_verify(Value) -> ok [page 158] Set the value of the SSL verification type for outgoing calls
- ssl_server_depth() -> int()
 [page 158] Display the SSL verification depth for incoming calls
- ssl_client_depth() -> int() [page 158] Display the SSL verification depth for outgoing calls
- set_ssl_client_depth(Depth) -> ok [page 158] Sets the value of the SSL verification depth for outgoing calls
- objectkeys_gc_time() -> int() (seconds)
 [page 158] Display the Object Keys GC time value
- orber_nodes() -> RetVal [page 158] Displays which nodes that this orber domain consist of.
- install(NodeList) -> ok [page 158] Install the Orber application
- install(NodeList, Options) -> ok [page 158] Install the Orber application
- uninstall() -> ok [page 159] Uninstall the Orber application
- add_node(Node, Options) -> RetVal [page 159] Add a new node to a group of Orber nodes.
- remove_node(Node) -> RetVal [page 160] Removes a node from a group of Orber nodes.
- configure(Key, Value) -> ok | {'EXIT', Reason} [page 160] Change Orber configuration.

orber_acl

The following functions are exported:

- match(IP, Direction) -> boolean()
 [page 162] Verify if the IP address versus the current configuration
- match(IP, Direction, GetInfo) -> Reply [page 162] Verify if the IP address versus the current configuration
- verify(IP, Filter, Family) -> Reply [page 162] Verify if the IP address versus the Filter
- range(Filter, Family) -> Reply [page 163] Get range of Filter

orber_diagnostics

- nameservice() -> Result [page 164] Display all objects stored in the Name Serivce
- nameservice(Flags) -> Result [page 164] Display all objects stored in the Name Serivce
- missing_modules() -> Count [page 164] Echo missing modules required by Orber

orber ifr

- init(Nodes, Timeout) -> ok [page 165] Intialize the IFR
- find_repository() -> #IFR_Repository_objref [page 165] Find the IFR object reference for the Repository
- get_def_kind(Objref) -> Return [page 166] Return the definition kind of the IFR object
- destroy(Objref) -> Return
 [page 166] Destroy, except IRObject, Contained and Container, target object and
 its contents
- get_id(Objref) -> Return [page 166] Return the target object's repository id
- set_id(Objref,Id) -> ok [page 166] Set the target object's repository id
- get_name(Objref) -> Return [page 166] Return the name of the target object
- set_name(Objref,Name) -> ok [page 166] Set given name to target object
- get_version(Objref) -> Return [page 167] Return the version of the target object
- set_version(Objref, Version) -> ok [page 167] Set given version of the target object
- get_defined_in(Objref) -> Return [page 167] Return the Container the target object is contained in
- get_absolute_name(Objref) -> Return [page 167] Return the absolute name of the target object
- get_containing_repository(Objref) -> Return [page 167] Get the most derived Contained object associated with the target object
- describe(Objref) -> Return [page 167] Return a tuple which describe the target object
- move(Objref,New_container,New_name,New_version) -> Return [page 168] Move the target object from its current location to given Container, name and version
- lookup(Objref,Search_name) -> Return [page 168] Return the IFR object identified by the given name
- contents(Objref,Limit_type,Exclude_inherited) -> Return [page 168] Return the content of the target object limited by the given constraints
- lookup_name(Objref,Search_name,Levels_to_search, Limit_type, Exclude_inherited) -> Return [page 168] Return a list of IFR objects matching the given name
 - describe_contents(Objref,Limit_type,Exclude_inherited,Max_returned_objs)
 -> Return
 [page 169] Return a list of descriptions of the IFR objects contained by the target
 Container object

- create_module(Objref,Id,Name,Version) -> Return [page 169] Create an IFR object of given type
- create_constant(Objref,Id,Name,Version,Type,Value) -> Return [page 169] Create a ConstantDef IFR object
- create_struct(Objref,Id,Name,Version,Members) -> Return [page 169] Create a StructDef IFR object
- create_union(Objref,Id,Name,Version,Discriminator_type,Members) -> Return
 [page 170] Create a UnionDef IFR object
- create_enum(Objref,Id,Name,Version,Members) -> Return [page 170] Create a EnumDef IFR object
- create_alias(Objref,Id,Name,Version,Original_type) -> Return [page 170] Create a AliasDef IFR object
- create_interface(Objref,Id,Name,Version,Base_interfaces) -> Return [page 170] Create a InterfaceDef IFR object
- create_exception(Objref,Id,Name,Version,Members) -> Return [page 171] Create a ExceptionDef IFR object
- get_type(Objref) -> Return [page 171] Return the typecode of the target object
- lookup_id(Objref,Search_id) -> Return [page 171] Return the IFR object matching the given id
- get_primitive(Objref,Kind) -> Return [page 171] Return a PrimitiveDef of the specified kind
- create_string(Objref,Bound) -> Return
 [page 171] Create an IFR objref of the type StringDef
- create_wstring(Objref,Bound) -> Return [page 172] Create an IFR objref of the type WstringDef
- create_fixed(Objref,Digits,Scale) -> Return [page 172] Create an IFR objref of the type FixedDef
- create_sequence(Objref,Bound,Element_type) -> Return [page 172] Create an IFR objref of the type SequenceDef
- create_array(Objref,Length,Element_type) -> Return [page 172] Create an IFR objref of the type ArrayDef
- create_idltype(Objref,Typecode) -> Return [page 172] Create an IFR objref of the type IDLType
- get_type_def(Objref) -> Return
 [page 172] Return an IFR object of the type IDLType describing the type of the
 target object
- set_type_def(Objref,TypeDef) -> Return [page 173] Set given TypeDef of the target object
- get_value(Objref) -> Return [page 173] Return the value attribute of the target ConstantDef object
- set_value(Objref, Value) -> Return
 [page 173] Set the value attribute of the target ConstantDef object
- get_members(Objref) -> Return [page 173] Return the members of the target object

- set_members(Objref, Members) -> Return [page 173] Set the members attribute of the target object
- get_discriminator_type(Objref) -> Return [page 174] Get the discriminator typecode of the target object
- get_discriminator_type_def(Objref) -> Return
 [page 174] Return IDLType object describing the discriminator type of the target object
- set_discriminator_type_def(Objref,TypeDef) -> Return [page 174] Set the attribute discriminator_type_def for the target object to the given TypeDef
- get_original_type_def(Objref) -> Return [page 174] Return an IFR object of the type IDLType describing the original type
- set_original_type_def(Objref,TypeDef) -> Return [page 174] Set the original_type_def attribute which describes the original type
- get_kind(Objref) -> Return [page 174] Return an atom describing the primitive type
- get_bound(Objref) -> Return
 [page 175] Get the maximum size of the target object
- set_bound(Objref,Bound) -> Return
 [page 175] Set the maximum size of the target object
- get_element_type(Objref) -> Return [page 175] Return the typecode of the elements in the IFR object
- get_element_type_def(Objref) -> Return [page 175] Return an IFR object of the type IDLType describing the type of the elements in Objref
- set_element_type_def(Objref,TypeDef) -> Return [page 175] Set the element_type_def attribute of the target object to the given TypeDef
- get_length(Objref) -> Return [page 175] Return the number of elements in the array
- set_length(Objref,Length) -> Return [page 176] Set the number of elements in the array
- get_mode(Objref) -> Return
 [page 176] Get the mode of the target object (AttributeDef or OperationDef)
- set_mode(Objref,Mode) -> Return [page 176] Set the mode of the target object (AttributeDef or OperationDef) to the given mode
- get_result(Objref) -> Return [page 176] Return typecode describing the type of the value returned by the operation
- get_result_def(Objref) -> Return [page 176] Return an IFR object of the type IDLType describing the type of the result
- set_result_def(Objref,ResultDef) -> Return [page 176] Set the type_def attribute of the target object to the given ResultDef
- get_params(Objref) -> Return [page 177] Return a list of parameter description records describing the parameters of the target OperationDef

- set_params(Objref,Params) -> Return
 [page 177] Set the params attibute of the target object to the given
 parameterdescription records
- get_contexts(Objref) -> Return
 [page 177] Return a list of context identifiers for the operation
- set_contexts(Objref,Contexts) -> Return [page 177] Set the context attribute for the operation
- get_exceptions(Objref) -> Return
 [page 177] Return a list of exception types that can be raised by the target object
- set_exceptions(Objref,Exceptions) -> Return [page 177] Set the exceptions attribute for the target object
- get_base_interfaces(Objref) -> Return [page 178] Return a list of InterfaceDefs from which the target InterfaceDef object inherit
- set_base_interfaces(Objref,BaseInterfaces) -> Return [page 178] Set the BaseInterfaces attribute
- is_a(Objref,Interface_id) -> Return [page 178] Return a boolean if the target InterfaceDef match or inherit from the gievn id
- describe_interface(Objref) -> Return [page 178] Return a full interface description record describing the InterfaceDef
- create_attribute(Objref,Id,Name,Version,Type,Mode) -> Return [page 178] Create an IFR object of the type AttributeDef contained in the target InterfaceDef object
- create_operation(Objref,Id,Name,Version,Result,Mode,Params, Exceptions,Contexts) -> Return
 [page 178] Create an IFR object of the type OperationDef contained in the target InterfaceDef object

orber_tc

- null() -> TC [page 180] Return the IDL typecode
- void() -> TC [page 180] Return the IDL typecode
- short() -> TC [page 180] Return the IDL typecode
- unsigned_short() -> TC [page 180] Return the IDL typecode
- long() -> TC [page 180] Return the IDL typecode
- unsignedlong() -> TC [page 180] Return the IDL typecode
- long_long() -> TC [page 180] Return the IDL typecode

- unsigned_long_long() -> TC [page 180] Return the IDL typecode
- wchar() -> TC [page 180] Return the IDL typecode
- float() -> TC [page 180] Return the IDL typecode
- double() -> TC
 [page 180] Return the IDL typecode
- boolean() -> TC [page 180] Return the IDL typecode
- char() -> TC [page 180] Return the IDL typecode
- octet() -> TC [page 180] Return the IDL typecode
- any() -> TC [page 180] Return the IDL typecode
- typecode() -> TC [page 180] Return the IDL typecode
- principal() -> TC [page 180] Return the IDL typecode
- object_reference(Id, Name) -> TC [page 180] Return the object_reference IDL typecode
- struct(Id, Name, ElementList) -> TC [page 180] Return the struct IDL typecode
- union(Id, Name, DiscrTC, Default, ElementList) -> TC [page 181] Return the union IDL typecode
- enum(Id, Name, ElementList) -> TC [page 181] Return the enum IDL typecode
- string(Length) -> TC [page 181] Return the string IDL typecode
- wstring(Length) -> TC [page 182] Return the wstring IDL typecode
- fixed(Digits, Scale) -> TC [page 182] Return the fixed IDL typecode
- sequence(ElemTC, Length) -> TC [page 182] Return the sequence IDL typecode
- array(ElemTC, Length) -> TC [page 182] Return the array IDL typecode
- alias(Id, Name, AliasTC) -> TC [page 182] Return the alias IDL typecode
- exception(Id, Name, ElementList) -> TC [page 182] Return the exception IDL typecode
- get_tc(Object) -> TC [page 183] Fetch typecode
- get_tc(Id) -> TC [page 183] Fetch typecode
- check_tc(TC) -> boolean()
 [page 183] Check syntax of an IDL typecode

CosNaming

Erlang Module

The naming service provides the principal mechanism for clients to find objects in an ORB based world. The naming service provides an initial naming context that functions as the root context for all names. Given this context clients can navigate in the name space.

Types that are declared on the CosNaming level are:

```
typedef string Istring;
struct NameComponent {
        Istring id;
        Istring kind;
};

typedef sequence <NameComponent> Name;
enum BindingType {nobject, ncontext};

struct Binding {
        Name binding_name;
        BindingType binding_type;
};

typedef sequence <Binding> BindingList;

To get access to the record definitions for the structs use:
-include_lib("orber/COSS/CosNaming.hrl")..
```

Names are not an ORB object but the can be structured in components as seen by the definition above. There are no requirements on names so the service can support many different conventions and standards.

There are two different interfaces supported in the service:

- NamingContext
- BindingIterator

IDL specification for CosNaming:

```
// Naming Service v1.0 described in CORBAservices:
// Common Object Services Specification, chapter 3
// OMG IDL for CosNaming Module, p 3-6
#pragma prefix "omg.org"
module CosNaming
{
```

```
typedef string Istring;
struct NameComponent {
 Istring id;
 Istring kind;
};
typedef sequence <NameComponent> Name;
enum BindingType {nobject, ncontext};
struct Binding {
 Name
         binding_name;
 BindingType binding_type;
};
typedef sequence <Binding> BindingList;
interface BindingIterator;
interface NamingContext;
interface NamingContext {
 enum NotFoundReason { missing_node, not_context, not_object};
 exception NotFound {
   NotFoundReason why;
   Name rest_of_name;
 };
 exception CannotProceed {
   NamingContext cxt;
   Name rest_of_name;
 };
 exception InvalidName{};
 exception AlreadyBound {};
 exception NotEmpty{};
 void bind(in Name n, in Object obj)
   raises(NotFound, CannotProceed, InvalidName, AlreadyBound);
 void rebind(in Name n, in Object obj)
   raises(NotFound, CannotProceed, InvalidName);
 void bind_context(in Name n, in NamingContext nc)
   raises(NotFound, CannotProceed,InvalidName, AlreadyBound);
 void rebind_context(in Name n, in NamingContext nc)
   raises(NotFound, CannotProceed, InvalidName);
 Object resolve (in Name n)
   raises(NotFound, CannotProceed, InvalidName);
 void unbind(in Name n)
   raises(NotFound, CannotProceed, InvalidName);
 NamingContext new_context();
 NamingContext bind_new_context(in Name n)
```

CosNaming_BindingIterator

Erlang Module

This interface allows a client to iterate over the Bindinglist it has been initiated with.

The type NameComponent used below is defined as:

```
-record('CosNaming_NameComponent', {id, kind=""}).
```

id and kind are strings.

The type Binding used below is defined as:

```
-record('CosNaming_Binding', {binding_name, binding_type}).
```

binding_name is a Name = [NameComponent] and binding_type is an enum which has the values nobject and ncontext.

Both these records are defined in the file CosNaming.hrl and it is included with:

```
-include_lib("orber/COSS/CosNaming/CosNaming.hrl").
```

Exports

next_one(BindinIterator) -> Return

Types:

- BindingIterator = #objref
- Return = {bool(), Binding}

This operation returns the next binding and a boolean. The latter is set to true if the binding is valid otherwise false. If the boolean is false there are no more bindings to retrieve.

next_n(BindinIterator, HowMany) -> Return

Types:

- BindingIterator = #objref
- HowMany = int()
- BindingList = [Binding]
- Return = {bool(), BindingList}

This operation returns a binding list with at most HowMany bindings. If there are no more bindings it returns false otherwise true.

destroy(BindingIterator) -> Return

Types:

• BindingIterator = #objref

• Return = ok

This operation destroys the binding iterator.

CosNaming_NamingContext

Erlang Module

This is the object that defines name scopes, names must be unique within a naming context. Objects may have multiple names and may exist in multiple naming contexts. Name context may be named in other contexts and cycles are permitted.

The type NameComponent used below is defined as:

```
-record('CosNaming_NameComponent', {id, kind=""}).
```

where id and kind are strings.

The type Binding used below is defined as:

```
-record('CosNaming_Binding', {binding_name, binding_type}).
```

where binding_name ia a Name and binding_type is an enum which has the values nobject and ncontext.

Both these records are defined in the file CosNaming.hrl and it is included with:

```
-include_lib("orber/COSS/CosNaming/CosNaming.hrl").
```

There are a number of exceptions that can be returned from functions in this interface.

· NotFound is defined as

· CannotProceed is defined as

• InvalidName is defined as

```
-record('CosNaming_NamingContext_InvalidName', {}).
```

· NotFound is defined as

```
-record('CosNaming_NamingContext_NotFound', {}).
```

· AlreadyBound is defined as

```
-record('CosNaming_NamingContext_AlreadyBound', {}).
```

• NotEmpty is defined as

```
-record('CosNaming_NamingContext_NotEmpty', {).
```

These exceptions are defined in the file CosNaming_NamingContext.hrl and it is included with:

```
-include_lib("orber/COSS/CosNaming/CosNaming_NamingContext.hrl").
```

Exports

bind(NamingContext, Name, Object) -> Return

Types:

- NameContext = #objref
- Name = [NameComponent]
- Object = #objref
- Return = ok

Creates a binding of a name and an object in the naming context. Naming contexts that are bound using *bind()* do not participate in name resolution.

rebind(NamingContext, Name, Object) -> Return

Types:

- NamingContext = #objref
- Name = [NameComponent]
- Object = #objref
- Return = ok

Creates a binding of a name and an object in the naming context even if the name is already bound. Naming contexts that are bound using *rebind()* do not participate in name resolution.

bind_context(NamingContext1, Name, NamingContex2) -> Return

Types:

- NamingContext1 = NamingContext2 =#objref
- Name = [NameComponent]
- Return = ok

The bind_context function creates a binding of a name and a naming context in the current context. Naming contexts that are bound using <code>bind_context()</code> participate in name resolution.

rebind_context(NamingContext1, Name, NamingContex2) -> Return

Types

- NamingContext1 = NamingContext2 = #objref
- Name = [NameComponent]
- Return = ok

The rebind_context function creates a binding of a name and a naming context in the current context even if the name already is bound. Naming contexts that are bound using *rebind_context()* participate in name resolution.

resolve(NamingContext, Name) -> Return

- NamingContext = #objref
- Name = [NameComponent]
- Return = Object

• Object = #objref

The resolve function is the way to retrieve an object bound to a name in the naming context. The given name must match exactly the bound name. The type of the object is not returned, clients are responsible for narrowing the object to the correct type.

unbind(NamingContext, Name) -> Return

Types:

- NamingContext = #objref
- Name = [NameComponent]
- Return = ok

The unbind operation removes a name binding from the naming context.

new_context(NamingContext) -> Return

Types:

- NamingContext = #objref
- Return = #objref

The new_context operation creates a new naming context.

bind_new_context(NamingContext, Name) -> Return

Types:

- NamingContext = #objref
- Name = [NameComponent]
- Return = #objref

The new_context operation creates a new naming context and binds it to Name in the current context.

destroy(NamingContext) -> Return

Types:

- NamingContext = #objref
- Return = ok

The destroy operation disposes the NamingContext object and removes it from the name server. The context must be empty e.g. not contain any bindings to be removed.

list(NamingContext, HowMany) -> Return

- NamingContext = #objref
- HowMany = int()
- Return = {ok, BindingList, BindingIterator}
- BindingList = [Binding]
- BindingIterator = #objref

The list operation returns a BindingList with a number of bindings upto HowMany from the context. It also returns a BindinIterator which can be used to step through the list. If the total number of existing bindings are less than, or equal to, the HowMany parameter a NIL object reference is returned.

Note:

One must destroy the BindingIterator, unless it is a NIL object reference, by using 'BindingIterator':destroy(). Otherwise one can get dangling objects.

CosNaming_NamingContextExt

Erlang Module

To get access to the record definitions for the structures use:

```
-include_lib("orber/COSS/CosNaming/CosNaming.hrl").
```

This module also exports the functions described in:

• CosNaming_NamingContext [page 117]

Exports

to_string(NamingContext, Name) -> Return

Types:

- NameContext = #objref
- Name = [NameComponent]
- Return = string() | {'EXCEPTION', NamingContext::InvalidName{}}

Stringifies a Name sequence to a string.

to_name(NamingContext, NameString) -> Return

Types:

- NameContext = #objref
- NameString = string()
- Return = [NameComponent] | {'EXCEPTION', NamingContext::InvalidName{}}

Converts a stringified Name to a Name sequence.

to_url(NamingContext, AddressString, NameString) -> Return

Types:

- NameContext = #objref
- Address = NameString = string()
- Return = URLString | {'EXCEPTION', NamingContext::InvalidName{}} | {'EXCEPTION', NamingContextExt::InvalidAddress{}}

This operation takes a corbaloc string and a stringified Name sequence as input and returns a fully formed URL string.

resolve_str(NamingContext, NameString) -> Return

Types

• NameContext = #objref

- NameString = string()
- Return = #objref | {'EXCEPTION', NamingContext::InvalidName{}} | {'EXCEPTION', NamingContext::NotFound{why, rest_of_name}} | {'EXCEPTION', NamingContext::CannotProceed{cxt, rest_of_name}}

This operation takes a stringified Name sequence as input and returns the associated, if any, object.

Module_Interface

Erlang Module

This module contains the stub/skeleton functions generated by IC. Starting a Orber server can be done in three ways:

- Normal when the server dies Orber forgets all knowledge of the server.
- Supervisor child adding the configuration parameter {sup_child, true} the oe_create_link/2 function returns {ok, Pid, ObjRef} which can be handled by the application *supervisor/stdlib-1.7* or later.
- Persistent object reference adding the configuration parameters {persistent, true} and {regname, {global, term()}} Orber will remember the object reference until the server terminates with reason *normal* or *shutdown*. Hence, if the server is started as a *transient* supervisor child we do not receive a 'OBJECT_NOT_EXIST' exception when it has crashed and is being restarted.

The Orber stub can be used to start a pseudo object, which will create a non-server implementation. A pseudo object introduce some limitations:

- The functions oe_create_link/2 is equal to oe_create/2, i.e., no link can or will be created.
- The BIF:s self() and process_flag(trap_exit, true) behaves incorrectly.
- The IC option {{impl, "M::I"}, "other_impl"} has no effect. The call-back functions must be implemented in a file called M_I_impl.erl
- The IC option from has no effect.
- The call-back functions must be implemented as if the IC option {this, "M::I"} was used.
- Server State changes have no effect. The user can provide information via the Env start parameter and the State returned from init/2 will be the State passed in following invocations.
- If a call-back function replies with the Timeout parameter set it have no effect.
- Operations defined as oneway are blocking until the operation replies.
- The option {pseudo, true} overrides all other start options.
- Only the functions, besides own definitions, init/2 (called via oe_create*/2) and terminate/2 (called via corba:dispose/1) must be implemented.

By adopting the rules for pseudo objects described above we can use oe_create/2 to create server or pseudo objects, by excluding or including the option {pseudo, true}, without changing the call-back module.

If you start a object without $\{regname, RegName\}$ it can only be accessed through the returned object key. Started with a $\{regname, RegName\}$ the name is registered locally or globally.

Warning:

To avoid flooding Orber with old object references start erlang using the flag *-orber objectkeys_gc_time Time*, which will remove all object references related to servers being dead for Time seconds. To avoid extra overhead, i.e., performing garbage collect if no persistent objects are started, the objectkeys_gc_time default value is *infinity*. For more information, see the orber and corba documentation.

Exports

Module_Interface:typeID() -> TypeId

Types:

• TypeId = string(), e.g., "IDL:Module/Interface:1.0" Returns the Type ID related to this stub/skeleton

Module_Interface:oe_create() -> ObjRef

Types:

• ObjRef = #object reference

Start a Orber server.

Module_Interface:oe_create_link() -> ObjRef

Types:

• ObjRef = #object reference

Start a linked Orber server.

Module_Interface:oe_create(Env) -> ObjRef

Types:

- Env = term()
- ObjRef = #object reference

Start a Orber server passing Env to init/1.

Module_Interface:oe_create_link(Env) -> ObjRef

Types:

- Env = term()
- ObjRef = #object reference

Start a linked Orber server passing Env to init/1.

Module_Interface:oe_create(Env, Options) -> ObjRef

- Env = term()
- ObjRef = #object reference

- Options = [{sup_child, false} | {persistent, Bool} | {regname, RegName} | {pseudo, Bool} | {local_typecheck, Bool} | {survive_exit, Bool} | {create_options, [CreateOpts]}]
- Bool = true | false
- RegName = {global, term()} | {local, atom()}
- CreateOpts = {debug, [Dbg]} | {timeout, Time}
- Dbg = trace | log | statistics | {log_to_file, FileName}

Start a Orber server passing Env to init/1.

If the option $\{pseudo, true\}$ is used, all other options are overridden. As default, this option is set to false.

This function cannot be used for starting a server as supervisor child. If started as persistent, the options [{persistent, true}, {regname, {global, term()}}] must be used and Orber will only forget the object reference if it terminates with reason normal or shutdown.

The option {local_typecheck, boolean()}, which overrides the Local Typechecking [page 18] environment flag, turns on or off typechecking. If activated, parameters, replies and raised exceptions will be checked to ensure that the data is correct, when invoking operations on CORBA Objects within the same Orber domain. Due to the extra overhead, this option MAY ONLY be used during testing and development.

{survive_exit, boolean()} overrides the EXIT Tolerance [page 18] environment flag. If activated, the server will not terminate, even though the call-back module returns EXIT.

Time specifies how long time, in milliseconds, the server is allowed to spend initializing. For more information about the Dbg options, see the sys module.

Module_Interface:oe_create_link(Env, Options) -> Return

Types:

- Env = term()
- Return = ObjRef | {ok, Pid, ObjRef}
- ObjRef = #object reference
- Options = [{sup_child, Bool} | {persistent, Bool} | {regname, RegName} | {pseudo, Bool} | {local_typecheck, Bool} | {survive_exit, Bool} | {create_options, [CreateOpts]}]
- Bool = true | false
- RegName = {global, term()} | {local, atom()}
- CreateOpts = {debug, [Dbg]} | {timeout, Time}
- Dbg = trace | log | statistics | {log_to_file, FileName}

•

•

•

Start a linked Orber server passing Env to init/1.

If the option {pseudo, true} is used, all other options are overridden and no link will be created. As default, this option is set to false.

This function can be used for starting a server as persistent or supervisor child. At the moment [{persistent, true}, {regname, {global, term()}}] must be used to start a server as persistent, i.e., if a server died and is in the process of being restarted a call to the server will not raise 'OBJECT_NOT_EXIST' exception. Orber will only forget

the object reference if it terminates with reason *normal* or *shutdown*, hence, the server must be started as *transient* (for more information see the supervisor documentation).

The options {local_typecheck, boolean()} and {survive_exit, boolean()} behaves in the same way as for oe_create/2.

Time specifies how long time, in milliseconds, the server is allowed to spend initializing. For more information about the Dbg options, see the sys module.

Module_Interface:own_functions(ObjRef, Arg1, ..., ArgN) -> Reply
Module_Interface:own_functions(ObjRef, Options, Arg1, ..., ArgN) -> Reply

Types:

- ObjRef = #object reference
- Options = [Option] | Timeout
- Option = {timeout, Timeout} | {context, [Context]}
- Timeout = infinity | integer(milliseconds)
- Context = #'ServiceContext'{context_id = CtxId, context_data = CtxData}
- CtxId = ?ORBER_GENERIC_CTX_ID
- CtxData = {interface, Interface} | {userspecific, term()}
- Interface = string()
- ArgX = specified in the IDL-code.
- Reply = specified in the IDL-code.

The default value for the Timeout option is infinity. IPv4 or IPv6 addresses are accepted as local Interface.

To gain access to #'ServiceContext'{} record and the ?ORBER_GENERIC_CTX_ID macro, you must add -include_lib("orber/include/corba.hrl"). to your module.

CALLBACK FUNCTIONS

The following functions should be exported from a CORBA callback module. Note, a complete template of the call-back module can be generated automatically by compiling the IDL-file with the IC option {be,erl_template}. One should also add the same compile options, for example this or from, used when generating the stub/skeleton modules.

Exports

Module_Interface_impl:init(Env) -> CallReply

- Env = term()
- CallReply = {ok, State} | {ok, State, Timeout} | ignore | {stop, StopReason}
- State = term()
- Timeout = int() \geq 0 | infinity
- StopReason = term()

Orber Reference Manual Module_Interface

Whenever a new server is started, *init/1* is the first function called in the specified call-back module.

Module_Interface_impl:terminate(Reason, State) -> ok

Types:

- Reason = term()
- State = term()

This call-back function is called whenever the server is about to terminate.

Module_Interface_impl:code_change(OldVsn, State, Extra) -> CallReply

Types:

- OldVsn = undefined | term()
- State = term()
- Extra = term()
- CallReply = {ok, NewState}
- NewState = term()

Update the internal State.

Module_Interface_impl:handle_info(Info, State) -> CallReply

Types:

- Info = term()
- State = term()
- CallReply = {noreply, State} | {noreply, State, Timeout} | {stop, StopReason, State}
- Timeout = int() >= 0 | infinity
- StopReason = normal | shutdown | term()

If the configuration parameter {{ handle_info, "Module::Interface"}, true} is passed to IC and process_flag(trap_exit,true) is set in the init() call-back this function must be exported.

Note:

To be able to handle the Timeout option in CallReply in the call-back module the configuration parameter $\{\{handle_info, "Module::Interface"\}, true\}$ must be passed to IC.

Module_Interface_impl:own_functions(From, State, Arg1, ..., ArgN) -> ExtCallReply

- This = the servers #object reference
- State = term()
- ArgX = specified in the IDL-code.

- CallReply = {reply, Reply, State} | {reply, Reply, State, Timeout} | {stop, StopReason, Reply, State} | {stop, StopReason, State} | corba:raise(Exception)
- ExtCallReply = CallReply | corba:reply(From, Reply), {noreply, State} | corba:reply(From, Reply), {noreply, State, Timeout}
- Reply = specified in the IDL-code.
- Timeout = int() \geq 0 | infinity
- StopReason = normal | shutdown | term()

All two-way functions must return one of the listed replies or raise any of the exceptions listed in the IDL code (i.e. raises(...)). If the IC compile options *this* and/or *from* are used, the implementation must accept the *This* and/or *From* parameters.

Module_Interface_impl:own_functions(State, Arg1, ..., ArgN) -> CastReply
Module_Interface_impl:own_functions(This, State, Arg1, ..., ArgN) -> CastReply

Types:

- This = the servers #object reference
- State = term()
- CastReply = {noreply, State} | {noreply, State, Timeout} | {stop, StopReason, State}
- ArgX = specified in the IDL-code.
- Reply = specified in the IDL-code.
- Timeout = int() \geq 0 | infinity
- StopReason = normal | shutdown | term()

All one-way functions must return one of the listed replies. If the IC compile option *this* is used, the implementation must accept the *This* parameter.

Orber Reference Manual any

any

Erlang Module

This module contains functions that gives an interface to the CORBA any type.

Note that the any interface in orber does not contain a destroy function because the any type is represented as an Erlang record and therefor will be removed by the garbage collector when not in use.

The type TC used below describes an IDL type and is a tuple according to the to the Erlang language mapping.

The type Any used below is defined as:

```
-record(any, {typecode, value}).
```

where typecode is a TC tuple and value is an Erlang term of the type defined by the typecode field.

Exports

```
create() -> Result
create(Typecode, Value) -> Result
```

Types:

- Typecode = TC
- Value = term()
- Result = Any

The create/0 function creates an empty any record and the create/2 function creates an initialized record.

set_typecode(A, Typecode) -> Result

Types:

- A = Any
- Typecode = TC
- Result = Any

This function sets the typecode of *A* and returns a new any record.

get_typecode(A) -> Result

- A = Any
- Result = TC

This function returns the typecode of A.

set_value(A, Value) -> Result

Types:

- A = Any
- Value = term()
- Result = Any

This function sets the value of A and returns a new any record.

get_value(A) -> Result

Types:

- A = Any
- Result = term()

This function returns the value of A.

Orber Reference Manual corba

corba

Erlang Module

This module contains functions that are specified on the CORBA module level. It also contains some functions for creating and disposing objects.

Exports

```
create(Module, TypeID) -> Object
create(Module, TypeID, Env) -> Object
create(Module, TypeID, Env, Optons1) -> Object
create_link(Module, TypeID) -> Object
create_link(Module, TypeID, Env) -> Object
create_link(Module, TypeID, Env, Options2) -> Reply
```

Types:

- Module = atom()
- TypeID = string()
- Env = term()
- Options1 = [{persistent, Bool} | {regname, RegName} | {local_typecheck, Bool}]
- Options2 = [{sup_child, Bool} | {persistent, Bool} | {regname, RegName} | {pseudo, Bool} | {local_typecheck, Bool}]
- RegName = {local, atom()} | {global, term()}
- Reply = #objref | {ok, Pid, #objref}
- Bool = true | false
- Object = #objref

These functions start a new server object. If you start it without *RegName* it can only be accessed through the returned object key. Started with a *RegName* the name is registered locally or globally.

TypeID is the repository ID of the server object type and could for example look like "IDL:StackModule/Stack:1.0".

Module is the name of the interface API module.

Env is the arguments passed which will be passed to the implementations *init* call-back function.

A server started with create/2, create/3 or create/4 does not care about the parent, which means that the parent is not handled explicitly in the generic process part.

A server started with create_link2, create_link/3 or create_link/4 is initially linked to the caller, the parent, and it will terminate whenever the parent process terminates, and with the same reason as the parent. If the server traps exits, the terminate/2 call-back

function is called in order to clean up before the termination. These functions should be used if the server is a worker in a supervision tree.

If you use the option {sup_child, true} create_link/4 will return {ok, Pid, #objref}, otherwise #objref, and make it possible to start a server as a supervisor child (stdlib-1.7 or later).

If you use the option {persistent, true} you also must use the option {regname, {global, Name}}. This combination makes it possible to tell the difference between a server permanently terminated or in the process of restarting.

The option {pseudo, true}, allow us to create an object which is not a server. Using {pseudo, true} overrides all other start options. For more information see section Module_Interface.

If a server is started using the option {persistent, true} the object key will not be removed unless it terminates with reason *normal* or *shutdown*. Hence, if persistent servers is used as supervisor childs they should be *transient* and the *objectkeys_gc_time* should be modified (default equals infinity).

The option {local_typecheck, boolean()}, which overrides the Local Typechecking [page 18] environment flag, turns on or off typechecking. If activated, parameters, replies and raised exceptions will be checked to ensure that the data is correct, when invoking operations on CORBA Objects within the same Orber domain. Due to the extra overhead, this option *MAY ONLY* be used during testing and development.

Example:

dispose(Object) -> ok

Types:

• Object = #objref

This function is used for terminating the execution of a server object. Invoking this operation on a NIL object reference, e.g., the return value of corba:create_nil_objref/0, always return ok. For valid object references, invoking this operation more than once, will result in a system exception.

create_nil_objref() -> Object

Types:

• Object = #objref representing NIL.

Creates an object reference that represents the NIL value. Attempts to invoke operations using the returned object reference will return a system exception.

create_subobject_key(Object, Key) -> Result

- Object = #objref
- Key = term()
- Result = #objref

Orber Reference Manual corba

This function is used to create a subobject in a server object. It can for example be useful when one wants unique access to separate rows in a mnesia or an ETS table. The *Result* is an object reference that will be seen as a unique reference to the outside world but will access the same server object where one can use the <code>get_subobject_key/1</code> function to get the private key value.

Key is stored in the object reference *Object*. If it is a binary it will be stored as is and otherwise it is converted to a binary before storage.

get_subobject_key(Object) -> Result

Types:

- Object = #objref
- Result = #binary

This function is used to fetch a subobject key from the object reference *Object*. The result is a always a binary, if it was an Erlang term that was stored with <code>create_subobject_key/2</code> one can to do <code>binary_to_term/1</code> to get the real value.

get_pid(Object) -> Result

Types:

- Object = #objref
- Result = #pid | {error, Reason} | {'EXCEPTION',E}

This function is to get the process id from an object, which is a must when CORBA objects is started/handled in a supervisor tree. The function will throw exceptions if the key is not found or some other error occurs.

raise(Exception)

Types:

Exception = record()

This function is used for raising corba exceptions as an Erlang user generated exit signal. It will throw the tuple $\{'EXCEPTION', Exception\}$.

reply(To, Reply) -> true

Types:

- To = client reference
- Reply = IDL type

This function can be used by a CORBA object to explicitly send a reply to a client that invoked a two-way operation. If this operation is used, it is *not* possible to return a reply in the call-back module.

To must be the *From* argument provided to the callback function, which requires that the IC option *from* was used when compiling the IDL-file.

resolve_initial_references(ObjectId) -> Object
resolve_initial_references(ObjectId, Contexts) -> Object

- ObjectId = string()
- Contexts = [Context]

- Context = #'ServiceContext'{context_id = CtxId, context_data = CtxData}
- CtxId = ?ORBER_GENERIC_CTX_ID
- CtxData = {interface, Interface} | {userspecific, term()}
- Interface = string()
- Object = #objref

This function returns the object reference associated with the given object id. Initially, only "NameService" is available. To add or remove services use add_initial_service/2 or remove_initial_service/1.

add_initial_service(ObjectId, Object) -> boolean()

Types:

- ObjectId = string()
- Object = #objref

This operation allows us to add initial services, which can be accessed by using resolve_initial_references/1 or the corbaloc schema. If using an Id defined by the OMG, the given object must be of the correct type; for more information see the Interoperable Naming Service [page 49]. Returns false if the given id already exists.

remove_initial_service(ObjectId) -> boolean()

Types:

• ObjectId = string()

If we don not want a certain service to be accessible, invoking this function will remove the association. Returns true if able to terminate the binding. If no such binding existed false is returned.

list_initial_services() -> [ObjectId]

Types:

• ObjectId = string()

This function returns a list of allowed object id's.

resolve_initial_references_remote(ObjectId, Address) -> Object
resolve_initial_references_remote(ObjectId, Address, Contexts) -> Object

- ObjectId = string()
- Address = [RemoteModifier]
- RemoteModifier = string()
- Contexts = [Context]
- Context = #'ServiceContext'{context_id = CtxId, context_data = CtxData}
- CtxId = ?ORBER_GENERIC_CTX_ID
- CtxData = {interface, Interface} | {userspecific, term()}
- Interface = string()
- Object = #objref

Orber Reference Manual corba

This function returns the object reference for the object id asked for. The remote modifier string has the following format: "iiop://host:port".

Warning:

This operation is not supported by most ORB's. Hence, use corba:string_to_object/1 instead.

list_initial_services_remote(Address) -> [ObjectId]
list_initial_services_remote(Address, Contexts) -> [ObjectId]

Types:

- Address = [RemoteModifier]
- RemoteModifier = string()
- Contexts = [Context]
- Context = #'ServiceContext'{context_id = CtxId, context_data = CtxData}
- CtxId = ?ORBER_GENERIC_CTX_ID
- CtxData = {interface, Interface} | {userspecific, term()}
- Interface = string()
- ObjectId = string()

This function returns a list of allowed object id's. The remote modifier string has the following format: "iiop://host:port".

Warning:

This operation is not supported by most ORB's. Hence, avoid using it.

object_to_string(Object) -> IOR_string

Types:

- Object = #objref
- IOR_string = string()

This function returns the object reference as the external string representation of an IOR.

string_to_object(IOR_string) -> Object
string_to_object(IOR_string, Contexts) -> Object

- IOR_string = string()
- Contexts = [Context]
- Context = #'ServiceContext'{context_id = CtxId, context_data = CtxData}
- CtxId = ?ORBER_GENERIC_CTX_ID
- CtxData = {interface, Interface} | {userspecific, term()}
- Interface = string()

• Object = #objref

This function takes a corbaname, corbaloc or an IOR on the external string representation and returns the object reference.

To lookup the NameService reference, simply use

"corbaloc:iiop:1.20123.0.0.012:4001/NameService"

We can also resolve an object from the NameService by using

"corbaname:iiop:1.20123.0.0.012:4001/NameService#org/Erlang/MyObj"

For more information about corbaname and corbaloc, see the User's Guide (Interoperable Naming Service).

How to handle the interface context is further described in the User's Guide.

 $\label{eq:print_object(Data [, Type]) -> ok | {'EXCEPTION', E} | {'EXIT', R} | string()$

Types:

- Data = IOR_string | #objref (local or external) | corbaloc/corbaname string
- Type = IoDevice | error_report | {error_report, Reason} | info_msg | {info_msg, Comment} | string
- IoDevice = see the io-module
- Reason = Comment = string()

The object represented by the supplied data is dissected and presented in a more readable form. The Type parameter is optional; if not supplied standard output is used. For error_report and info_msg the error_logger module is used, with or without Reason or Comment. If the atom string is supplied this function will return a flat list. The IoDevice is passed to the operation io:format/2.

If the supplied object is a local reference, the output is equivalent to an object exported from the node this function is invoked on.

add_alternate_iiop_address(Object, Host, Port) -> NewObject | {'EXCEPTION', E}

Types:

- Object = NewObject = local #objref
- Host = string()
- Port = integer()

This operation creates a new instance of the supplied object containg an ALTERNATE_IIOP_ADDRESS component. Only the new instance contains the new component. When this object is passed to another ORB, which supports the ALTERNATE_IIOP_ADDRESS, requests will be routed to the alternate address if it is not possible to communicate with the main address.

The ALTERNATE_IIOP_ADDRESS component requires that IIOP-1.2 is used. Hence, make sure both Orber and the other ORB is correctly configured.

Note:

Make sure that the given Object is accessible via the alternate Host/port. For example, if the object is correctly started as local or pseudo, the object should be available on all nodes within a multi-node Orber installation. Since only one instance exists for other object types, it will not be possible to access it if the node it was started on terminates.

Orber Reference Manual corba

 $\verb|orb_init(KeyValueList)| -> \verb|ok| | \{ \texttt{'EXIT'}, \ \texttt{Reason} \} \\$

Types:

- KeyValueList = [{Key, Value}]
- Key = any key listed in the configuration chapter
- Value = allowed value associated with the given key

This function allows the user to configure Orber in, for example, an Erlang shell. Orber may NOT be started prior to invoking this operation. For more information, see configuration settings [page 14] in the User's Guide.

corba_object

Erlang Module

This module contains the CORBA Object interface functions that can be called for all objects.

Exports

get_interface(Object) -> InterfaceDef

Types:

- Object = #objref
- InterfaceDef = term()

This function returns the full interface description for an object.

```
is_nil(Object) -> boolean()
```

Types:

• Object = #objref

This function checks if the object reference has a nil object value, which denotes no object. It is the reference that is tested and no object implementation is involved in the test.

```
is_a(Object, Logical_type_id) -> Return
is_a(Object, Logical_type_id, Contexts) -> Return
```

- Object = #objref
- Logical_type_id = string()
- Contexts = [Context]
- Context = #'ServiceContext'{context_id = CtxId, context_data = CtxData}
- CtxId = ?ORBER_GENERIC_CTX_ID
- CtxData = {interface, Interface} | {userspecific, term()}
- Interface = string()
- Return = boolean() | {'EXCEPTION', E}

The *Logical_type_id* is a string that is a share type identifier (repository id). The function returns true if the object is an instance of that type or an ancestor of the "most derived" type of that object.

Note: Other ORB suppliers may not support this function completely according to the OMG specification. Thus, a *is_a* call may raise an exception or respond unpredictable if the Object is located on a remote node.

```
is_remote(Object) -> boolean()
```

Types:

Object = #objref

This function returns true if an object reference is remote otherwise false.

```
non_existent(Object) -> Return
non_existent(Object, Contexts) -> Return
```

Types:

- Object = #objref
- Contexts = [Context]
- Context = #'ServiceContext'{context_id = CtxId, context_data = CtxData}
- CtxId = ?ORBER_GENERIC_CTX_ID
- CtxData = {interface, Interface} | {userspecific, term()}
- Interface = string()
- Return = boolean() | {'EXCEPTION', E}

This function can be used to test if the object has been destroyed. It does this without invoking any application level code. The ORB returns true if it knows that the object is destroyed otherwise false.

Note: The OMG have specified two different operators, _not_existent (CORBA version 2.0 and 2.2) and _non_existent (CORBA version 2.3), to be used for this function. It is not mandatory to support both versions. Thus, a *non_existent* call may raise an exception or respond unpredictable if the Object is located on a remote node. Depending on which version, ORB:s you intend to communicate with supports, you can either use this function or not_existent/1.

```
not_existent(Object) -> Return
not_existent(Object, Contexts) -> Return
```

Types:

- Object = #objref
- Contexts = [Context]
- Context = #'ServiceContext'{context_id = CtxId, context_data = CtxData}
- CtxId = ?ORBER_GENERIC_CTX_ID
- CtxData = {interface, Interface} | {userspecific, term()}
- Interface = string()
- Return = boolean() | {'EXCEPTION', E}

This function is implemented due to Interoperable purposes. Behaves as non_existent except the operator _not_existent is used when communicating with other ORB:s.

```
is_equivalent(Object, OtherObject) -> boolean()
```

Types:

- Object = #objref
- OtherObject = #objref

This function is used to determine if two object references are equivalent so far the ORB easily can determine. It returns *true* if the target object reference is equal to the other object reference and *false* otherwise.

hash(Object, Maximum) -> int()

Types:

- Object = #objref
- Maximum = int()

This function returns a hash value based on the object reference that not will change during the lifetime of the object. The *Maximum* parameter denotes the upper bound of the value.

Orber Reference Manual fixed

fixed

Erlang Module

This module contains functions that gives an interface to the CORBA fixed type. The type Fixed used below is defined as:

```
-record(fixed, {digits, scale, value}).
```

where digits is the total amount of digits it consists of and scale is the number of fractional digits. The value field contains the actual Fixed value represented as an integer. The limitations of each field are:

- Digits integer(), -1 > Digits < 32
- Scale integer(), -1 > Scale =< Digits

Since the Value part is represented by an integer, it is vital that the Digits and Scale values are correct. This also means that trailing zeros cannot be left out in some cases:

- fixed<5,3> eq. 03.140d eq. 3140
- fixed<3,2> eq. 3.14d eq. 314

Leading zeros can be left out.

For your convenience, this module exports functions which handle unary (-) and binary (+-*/) operations legal for the Fixed type. Since a unary + have no effect, this module do not export such a function. Any of the binary operations may cause an overflow (i.e. more than 31 significant digits; leading and trailing zeros are not considered significant). If this is the case, the Digit and Scale values are adjusted and the Value truncated (no rounding performed). This behavior is compliant with the OMG CORBA specification. Each binary operation have the following upper bounds:

- Fixed1 + Fixed2 fixed < max(d1-s1,d2-s2) + max(s1,s2) + 1, max(s1,s2) >
- Fixed1 Fixed2 fixed < max(d1-s1, d2-s2) + max(s1, s2) + 1, max(s1, s2) >
- Fixed1 * Fixed2 fixed<d1+d2, s1+s2>
- Fixed1 / Fixed2 fixed<(d1-s1+s2) + Sinf ,Sinf >

A quotient may have an arbitrary number of decimal places, which is denoted by a scale of Sinf.

Exports

create(Digits, Scale, Value) -> Result

Types:

• Result = Fixed Type | {'EXCEPTION', #'BAD_PARAM'{}}

This function creates a new instance of a Fixed Type. If the limitations is not fulfilled (e.g. overflow) an exception is raised.

get_typecode(Fixed) -> Result

Types:

• Result = TypeCode | {'EXCEPTION', #'BAD_PARAM'{}}

Returns the TypeCode which represents the supplied Fixed type. If the parameter is not of the correct type, an exception is raised.

add(Fixed1, Fixed2) -> Result

Types:

Result = Fixed1 + Fixed2 | {'EXCEPTION', #'BAD_PARAM'{}}

Performs a Fixed type addition. If the parameters are not of the correct type, an exception is raised.

subtract(Fixed1, Fixed2) -> Result

Types:

• Result = Fixed1 - Fixed2 | {'EXCEPTION', #'BAD_PARAM'{}}

Performs a Fixed type subtraction. If the parameters are not of the correct type, an exception is raised.

multiply(Fixed1, Fixed2) -> Result

Types:

• Result = Fixed1 * Fixed2 | {'EXCEPTION', #'BAD_PARAM'{}}

Performs a Fixed type multiplication. If the parameters are not of the correct type, an exception is raised.

divide(Fixed1, Fixed2) -> Result

Types:

• Result = Fixed1 / Fixed2 | {'EXCEPTION', #'BAD_PARAM'{}}

Performs a Fixed type division. If the parameters are not of the correct type, an exception is raised.

unary_minus(Fixed) -> Result

Types:

• Result = -Fixed | {'EXCEPTION', #'BAD_PARAM'{}}

Negates the supplied Fixed type. If the parameter is not of the correct type, an exception is raised.

interceptors

Erlang Module

This module contains the mandatory functions for user supplied native interceptors and their intended behaviour. See also the User's Guide.

Warning:

Using Interceptors may reduce the through-put significantly if the supplied interceptors invoke expensive operations. Hence, one should always supply interceptors which cause as little overhead as possible.

Warning:

It is possible to alter the Data, Bin and Args parmeter for the in_reply and out_reply, in_reply_encoded, in_request_encoded, out_reply_encoded and out_request_encoded, in_request and out_request respectively. But, if it is done incorrectly, the consequences can be serious.

Note:

The Extra parameter is set to 'undefined' by Orber when calling the first interceptor and may be set to any erlang term. If an interceptor change this parameter it will be passed on to the next interceptor in the list uninterpreted.

Note:

The Ref parameter is set to 'undefined' by Orber when calling new_in_connection or new_out_connection using the first interceptor. The user supplied interceptor may set NewRef to any erlang term. If an interceptor change this parameter it will be passed on to the next interceptor in the list uninterpreted.

Exports

new_in_connection(Ref, Host, Port) -> NewRef

Types:

- Ref = term() | undefined
- Host = string(), e.g., "myHost@myServer" or "012.345.678.910"
- Port = integer
- NewRef = term() | {'EXIT', Reason}

When a new connection is requested by a client side ORB this operation is invoked. If more than one interceptor is supplied, e.g., {native, ['myInterceptor1', 'myInterceptor2']}, the return value from 'myInterceptor1' is passed to 'myInterceptor2' as Ref. Initially, Orber uses the atom 'undefined' as Ref parameter when calling the first interceptor. The return value from the last interceptor, in the example above 'myInterceptor2', is passed to all other functions exported by the interceptors. Hence, the Ref parameter can, for example, be used as a unique identifier to mnesia or ets where information/restrictions for this connection is stored.

The Host and Port variables supplied is the peer data of the client ORB which requested a new connection.

If, for some reason, we do not allow the client ORB to connect simply invoke exit(Reason).

new_out_connection(Ref, Host, Port) -> NewRef

Types:

- Ref = term() | undefined
- Host = string(), e.g., "myHost@myServer" or "012.345.678.910"
- Port = integer
- NewRef = term() | {'EXIT', Reason}

When a new connection is set up this function is invoked. Behaves just like new_in_connection; the only difference is that the Host and Port variables identifies the target ORB's bootstrap data.

closed_in_connection(Ref) -> NewRef

Types:

- Ref = term()
- NewRef = term()

When an existing connection is terminated this operation is invoked. The main purpose of this function is to make it possible for a user to clean up all data associated with the associated connection.

The input parameter Ref is the return value from new_in_connection/3.

closed_out_connection(Ref) -> NewRef

- Ref = term()
- NewRef = term()

When an existing connection is terminated this operation is invoked. The main purpose of this function is to make it possible for a user to clean up all data associated with the associated connection.

The input parameter Ref is the return value from new_out_connection/3.

in_reply(Ref, Obj, Ctx, Op, Data, Extra) \rightarrow Reply

Types:

- Ref = term()
- Obj = #objref
- Ctx = [#'IOP_ServiceContext'{}]
- Op = atom()
- Data = [Result, OutParameter1, ..., OutPramaterN]
- Reply = {NewData, NewExtra}

When replies are delivered from the server side ORB to the client side ORB this operation is invoked. The Data parameter is a list in which the first element is the return value value from the target object and the rest is a all parameters defined as out or inout in the IDL-specification.

in_reply_encoded(Ref, Obj, Ctx, Op, Bin, Extra) -> Reply

Types:

- Ref = term()
- Obj = #objref
- Ctx = [#'IOP_ServiceContext'{}]
- Op = atom()
- Bin = #binary
- Reply = {NewBin, NewExtra}

When replies are delivered from the server side ORB to the client side ORB this operation is invoked. The Bin parameter is the reply body still uncoded.

in_request(Ref, Obj, Ctx, Op, Args, Extra) -> Reply

Types:

- Ref = term()
- Obj = #objref
- Ctx = [#'IOP_ServiceContext'{}]
- Op = atom()
- Args = [Argument] defined in the IDL-specification
- Reply = {NewArgs, NewExtra}

When a new request arrives at the server side ORB this operation is invoked.

in_request_encoded(Ref, Obj, Ctx, Op, Bin, Extra) -> Reply

- Ref = term()
- Obj = #objref
- Ctx = [#'IOP_ServiceContext'{}]
- Op = atom()

- Bin = #binary
- Reply = {NewBin, NewExtra}

When a new request arrives at the server side ORB this operation is invoked before decoding the request body.

out_reply(Ref, Obj, Ctx, Op, Data, Extra) -> Reply

Types:

- Ref = term()
- Obj = #objref
- Ctx = [#'IOP_ServiceContext'{}]
- Op = atom()
- Data = [Result, OutParameter1, ..., OutPramaterN]
- Reply = {NewData, NewExtra}

After the target object have been invoked this operation is invoked with the result. The Data parameter is a list in which the first element is the return value value from the target object and the rest is a all parameters defined as out or inout in the IDL-specification.

out_reply_encoded(Ref, Obj, Ctx, Op, Bin, Extra) -> Reply

Types:

- Ref = term()
- Obj = #objref
- Ctx = [#'IOP_ServiceContext'{}]
- Op = atom()
- Bin = #binary
- Reply = {NewBin, NewExtra}

This operation is similar to out_reply; the only difference is that the reply body have been encoded.

out_request(Ref, Obj, Ctx, Op, Args, Extra) -> Reply

Types:

- Ref = term()
- Obj = #objref
- Ctx = [#'IOP_ServiceContext'{}]
- Op = atom()
- Args = [Argument] defined in the IDL-specification
- Reply = {NewArgs, NewExtra}

Before a request is sent to the server side ORB, out_request is invoked.

out_request_encoded(Ref, Obj, Ctx, Op, Bin, Extra) -> Reply

- Ref = term()
- Obj = #objref
- Ctx = [#'IOP_ServiceContext'{}]

Orber Reference Manual interceptors

- Op = atom()
- Bin = #binary
- Reply = {NewBin, NewExtra}

This operation is similar to out_request; the only difference is that the request body have been encoded.

lname

Erlang Module

This interface is a part of the names library which is used to hide the representation of names. In orbers Erlang mapping the pseodo-object names and the real IDL names have the same representation but it is desirable that the clients uses the names library so they will not be dependent of the representation. The lname interface supports handling of names e.g. adding and removing name components.

Note that the lname interface in orber does not contain a destroy function because the Names are represented as standard Erlang lists and therefor will be removed by the garbage collector when not in use.

The type NameComponent used below is defined as:

```
-record('CosNaming_NameComponent', {id, kind=""}).
```

id and kind are strings.

The record is defined in the file CosNaming.hrl and it is included with:

```
-include_lib("orber/COSS/CosNaming/CosNaming.hrl").
```

Exports

create() -> Return

Types:

• Return = [NameComponent]

This function returns a new name.

insert_component(Name, N, NameComponent) -> Return

Types:

- Name = [NameComponent]
- N = int()
- Return = Name

This function returns a name where the new name component has been inserted as component ${\tt N}$ in Name.

get_component(Name, N) -> Return

- Name = [NameComponent]
- N = int()
- Return = NameComponent

Orber Reference Manual Iname

This function returns the N:th name compnent in Name.

delete_component(Name, N) -> Return

Types:

- Name = [NameComponent]
- N = int()
- Return = Name

This function deletes the N:th name component from Name and returns the new name.

num_components(Name) -> Return

Types:

- Name = [NameComponent]
- Return = int()

This function returns a the number of name components in Name.

equal(Name1, Name2) -> Return

Types:

- Name1 = Name2 = [NameComponent]
- Return = bool()

This function returns true if the two names are equal and false otherwise.

less_than(Name1, Name2) -> Return

Types:

- Name1 = Name2 = [NameComponent]
- Return = bool()

This function returns true if Name1 are lesser than Name2 and false otherwise.

to_idl_form(Name) -> Return

Types:

- Name = [NameComponent]
- Return = Name

This function just checks if Name is a correct IDL name before returning it because the name representation is the same for pseudo and IDL names in orber.

from_idl_form(Name) -> Return

Types:

- Name = [NameComponent]
- Return = Name

This function just returns the Name because the name representation is the same for pseudo and IDL names in orber.

lname_component

Erlang Module

This interface is a part of the name library, which is used to hide the representation of names. In orbers Erlang mapping the pseodo-object names and the real IDL names have the same representation but it is desirable that the clients uses the names library so they will not be dependent of the representation. The lname_component interface supports handling of name components e.g. set and get of the struct members.

Note that the lname_component interface in orber does not contain a destroy function because the NameComponents are represented as Erlang records and therefor will be removed by the garbage collector when not in use.

The type NameComponent used below is defined as:

```
-record('CosNaming_NameComponent', {id, kind=""}).
```

id and kind are strings.

The record is defined in the file CosNaming.hrl and it is included with:

```
-include_lib("orber/COSS/CosNaming/CosNaming.hrl").
```

Exports

create() -> Return

Types:

• Return = NameComponent

This function returns a new name component.

get_id(NameComponent) -> Return

Types:

Return = string()

This function returns the id string of a name component.

set_id(NameComponent, Id) -> Return

Types:

- Id = string()
- Return = NameComponent

This function sets the id string of a name component and returns the component.

get_kind(NameComponent) -> Return

Types:

• Return = string()

This function returns the id string of a name component.

set_kind(NameComponent, Kind) -> Return

Types:

- Kind = string()
- Return = NameComponent

This function sets the kind string of a name component and returns the component.

orber

Erlang Module

This module contains the functions for starting and stopping the application. It also has some utility functions to get some of the configuration information from running application.

Exports

```
start() -> ok
start(Type) -> ok
```

Types:

• Type = temporary | permanent

Starts the Orber application (it also starts mnesia if it is not running). Which Type parameter is supplied determines the behavior. If not supplied Orber is started as temporary. See the Reference Manual *application(3)* for further information.

start_lightweight() -> ok

Starts the Orber application as lightweight.

Preconditions:

- Erlang started on the node using the option -orber lightweight, e.g., erl -orber lightweight Addresses.
- The Addresses must be a list of RemoteModifiers, equal to the orber:resolve_initial_references_remote/2 argument. The list must contain Orber nodes addresses, to which we have access and are not started as lightweight.

start_lightweight(Addresses) -> ok

Types:

- Addresses = [Address]
- Address =
- RetVal = ok | exit()

Starts the Orber application as lightweight.

Preconditions:

• If Erlang is started using the configuration parameter -orber lightweight, e.g., erl -orber lightweight Address, the argument supplied to this function will override the configuration parameter. Hence, this function must be used carefully.

Orber Reference Manual orber

• The Addresses must be a list of RemoteModifiers, equal to the orber:resolve_initial_references_remote/2 argument. The list must contain Orber nodes addresses, to which we have access and are not started as lightweight.

```
jump_start(Port) -> ok | {'EXIT', Reason}
```

Types:

• Port = integer()

Installs and starts the Orber and the Mnesia applications with the configuration parameters domain and iiop_port set to "IP-number:Port" and the supplied Port respectively. Theses settings are in most cases sufficient to ensure that no clash with any other Orber instance occur. If this operation fails, check if the listen port (iiop_port) is already in use. This function *MAY ONLY* be used during development and tests; how Orber is configured when using this operation may change at any time without warning.

stop() -> ok

Stops the Orber application.

```
info() -> ok
info(IoType) -> ok | {'EXIT', Reason} | string()
```

Types:

• IoType = info_msg | string | io | {io, IoDevice}

Generates an Info Report, which contain Orber's configuration settings. If no IoType is supplied, info_msg is used (see the error_logger documentation). When the atom string is supplied this function will return a flat list. For io and {io, IoDevice}, io:format/1 and io:format/3 is used respectively.

```
exception_info(Exception) -> {ok, string()} | {error, Reason}
```

Returns a printable string, which describes the supplied exception in greater detail. Note, this function is mainly intended for system exceptions.

```
is_lightweight() -> boolean()
```

This function returns the true if Orber is started as lightweight, false otherwise.

```
get_lightweight_nodes() -> RemoteModifierList | false
```

This function returns false if Orber is not started as lightweight, otherwise a list of Remote Modifiers.

```
get_tables() -> [Tables]
```

Returns a list of the Orber specific Mnesia tables. This list is required to restore Mnesia if it has been partitioned.

```
get_ORBInitRef() -> string() | undefined
```

This function returns undefined if we will resolve references locally, otherwise a string describing which host we will contact if the Key given to corba:resolve_initial_references/1 matches the Key set in this configuration variable. For more information see the user's guide.

```
get_ORBDefaultInitRef() -> string() | undefined
```

This function returns undefined if we will resolve references locally, otherwise a string describing which host, or hosts, from which we will try to resolve the Key given to corba:resolve_initial_references/1. For more information see the user's guide.

```
domain() -> string()
```

This function returns the domain name of the current Orber domain as a string.

```
iiop_port() -> int()
```

This function returns the port-number, which is used by the IIOP protocol. It can be configured by setting the application variable *iiop_port*, if it is not set it will have the default number 4001.

```
iiop_out_ports() -> 0 | {Min, Max}
```

The return value of this operation is what the configuration parameter iiop_out_ports [page 14] have been set to.

```
iiop_ssl_port() -> int()
```

This function returns the port-number, which is used by the secure IIOP protocol. It can be configured by setting the application variable *iiop_ssl_port*, if it is not set it will have the default number 4002 if Orber is to configured to run in secure mode. Otherwise it returns -1.

```
iiop_timeout() -> int() (milliseconds)
```

This function returns the timeout value after which outgoing IIOP requests terminate. It can be configured by setting the application variable *iiop_timeout TimeVal (seconds)*, if it is not set it will have the default value *infinity*. If a request times out a system exception, e.g. *TIMEOUT*, is raised.

Note: the iiop_timeout configuration parameter (TimeVal) may only range between 0 and 1000000 seconds. Otherwise, the default value is used.

Note: Earlier IC versions required that the compile option {timeout,"module::interface"}, was used, which allow the user to add an extra timeout parameter, e.g., module_interface:function(ObjRef, Timeout, ... Arguments ...) or module_interface:function(ObjRef, [{timeout, Timeout}], ... Arguments ...), instead of module_interface:function(ObjRef, ... Arguments ...). This is no longer the case and if the extra Timeout is used, argument will override the configuration parameter iiop_timeout. It is, however, not possible to use infinity to override the Timeout parameter. The Timeout option is also valid for objects which resides within the same Orber domain.

```
iiop_connection_timeout() -> int() (milliseconds)
```

Orber Reference Manual orber

This function returns the timeout value after which outgoing IIOP connections terminate. It can be configured by setting the application variable <code>iiop_connection_timeout TimeVal (seconds)</code>, if it is not set it will have the default value <code>infinity</code>. The connection will not be terminated if there are pending requests.

Note: the iiop_connection_timeout configuration parameter (TimeVal) may only range between 0 and 1000000 seconds. Otherwise, the default value is used.

```
iiop_connections() -> Result
iiop_connections(Direction) -> Result
```

Types:

- Direction = in | out | inout
- Result = [{Host, Port}] | [{Host, Port, Interface}] | {'EXIT',Reason}
- Host = string()
- Port = integer()
- Interface = string()
- Reason = term()

The list returned by this operation contain tuples of remote hosts/ports Orber is currently connected to. If no Direction is not supplied, both incoming and outgoing connections are included.

If a specific local interface has been defined for the connection, this will be added to the returned tuple.

iiop_connections_pending() -> Result

Types

- Result = [{Host, Port}] | [{Host, Port, Interface}] | {'EXIT',Reason}
- Host = string()
- Port = integer()
- Interface = string()
- Reason = term()

In some cases a connection attempt (i.e. trying to communicate with another ORB) may block due to a number of reasons. This operation allows the user to check if this is the case. The returned list contain tuples of remote hosts/ports. Normally, the list is empty.

If a specific local interface has been defined for the connection, this will be added to the returned tuple.

```
iiop_in_connection_timeout() -> int() (milliseconds)
```

This function returns the timeout value after which incoming IIOP connections terminate. It can be configured by setting the application variable <code>iiop_in_connection_timeout TimeVal (seconds)</code>, if it is not set it will have the default value <code>infinity</code>. The connection will not be terminated if there are pending requests.

Note: the iiop_in_connection_timeout configuration parameter (TimeVal) may only range between 0 and 1000000 seconds. Otherwise, the default value is used.

```
iiop_acl() -> Result
```

- Result = [{Direction, Filter}] | [{Direction, Filter, [Interface]}]
- Direction = tcp_in | ssl_in | tcp_out | ssl_out
- Filter = string()
- Interface = string()

Returns the ACL configuration. The Filter uses a extended format of Classless Inter Domain Routing (CIDR). For example, "123.123.123.10" limits the connection to that particular host, while "123.123.123.10/17" allows connections to or from any host equal to the 17 most significant bits. Orber also allow the user to specify a certain port or port range, for example, "123.123.123.10/17#4001" and "123.123.123.10/17#4001/5001" respectively. IPv4 or none compressed IPv6 strings are accepted.

The list of Interfaces, IPv4 or IPv6 strings, are currently only used for outgoing connections and may only contain *one* address. If set and access is granted, Orber will use that local interface when connecting to the other ORB. The module orber_acl [page 162] provides operations for evaluating the access control for filters and addresses.

```
activate_audit_trail() -> Result
activate_audit_trail(Verbosity) -> Result
```

Types:

- Verbosity = stealth | normal | verbose
- Result = ok | {error, Reason}
- Reason = string()

Activates audit/trail for all existing incoming and outgoing IIOP connections. The Verbosity parameter, stealth, normal or verbose, determines which of the bulit in interceptors is used (orber_iiop_tracer_stealth, orber_iiop_tracer_silent or orber_iiop_tracer respectively). If no verbosity level is supplied, then the normal will be used.

In case Orber is configured to use other interceptors, the audit/trail interceptors will simply be added to that list.

deactivate_audit_trail() -> Result

Types:

- Result = ok | {error, Reason}
- Reason = string()

Deactivates audit/trail for all existing incoming and outgoing IIOP connections. In case Orber is configured to use other interceptors, those will still be used.

```
add_listen_interface(IP, Type) -> Result
add_listen_interface(IP, Type, Port) -> Result
```

- IP = string
- Type = normal | ssl
- Port = integer() > 0
- Result = {ok, Ref} | {error, Reason} | {'EXCEPTION', E}
- Ref = #Ref
- $E = \#'BAD_PARAM'\{\}$

Orber Reference Manual orber

• Reason = string()

Create a new process that handle requests for creating a new incoming IIOP connection via the given interface and port. If the latter is excluded, Orber will use the value of the <code>iiop_port</code> or <code>iiop_ssl_port</code> configuration parameters. The Type parameter determins if it is supposed to be IIOP or IIOP via SSL. If successful, the returned #Ref shall be passed to <code>orber:remove_listen_interface/1</code> when the connection shall be terminated.

If it is not possible to add a listener based on the supplied interface and port, the error message is one of the ones described in inet and/or ssl documentation.

remove_listen_interface(Ref) -> ok

Types:

• Ref = #Ref

Terminates the listen process, associated with the supplied #Ref, for incoming a connection. The Ref parameter is the return value from the orber:add_listen_interface/2/3 operation. When terminating the connection, all associated requests will not deliver a reply to the clients.

secure() -> no | ssl

This function returns the security mode Orber is running in, which is either no if it is an insecure domain or the type of security mechanism used. For the moment the only security mechanism is ssl. This is configured by setting the application variable *secure*.

ssl_server_certfile() -> string()

This function returns a path to a file containing a chain of PEM encoded certificates for the Orber domain as server. This is configured by setting the application variable *ssl_server_certfile*.

ssl_client_certfile() -> string()

This function returns a path to a file containing a chain of PEM encoded certificates used in outgoing calls in the current process. The default value is configured by setting the application variable *ssl_client_certfile*.

set_ssl_client_certfile(Path) -> ok

Types:

• Path = string()

This function takes a path to a file containing a chain of PEM encoded certificates as parameter and sets it for the current process.

 $ssl_server_verify() \rightarrow 0 \mid 1 \mid 2$

This function returns the type of verification used by SSL during authentication of the other peer for incoming calls. It is configured by setting the application variable *ssl_server_verify*.

 $ssl_client_verify() -> 0 | 1 | 2$

This function returns the type of verification used by SSL during authentication of the other peer for outgoing calls. The default value is configured by setting the application variable *ssl_client_verify*.

set_ssl_client_verify(Value) -> ok

Types:

• Value = 0 | 1 | 2

This function sets the SSL verification type for the other peer of outgoing calls.

ssl_server_depth() -> int()

This function returns the SSL verification depth for incoming calls. It is configured by setting the application variable *ssl_server_depth*.

ssl_client_depth() -> int()

This function returns the SSL verification depth for outgoing calls. The default value is configured by setting the application variable *ssl_client_depth*.

set_ssl_client_depth(Depth) -> ok

Types:

• Depth = int()

This function sets the SSL verification depth for the other peer of outgoing calls.

objectkeys_gc_time() -> int() (seconds)

This function returns the timeout value after which after which terminated object keys, related to servers started with the configuration parameter {persistent, true}, will be removed. It can be configured by setting the application variable *objectkeys_gc_time TimeVal (seconds)*, if it is not set it will have the default value *infinity*.

Objects terminating with reason *normal* or *shutdown* are removed automatically.

Note: the objectkeys_gc_time configuration parameter (TimeVal) may only range between 0 and 1000000 seconds. Otherwise, the default value is used.

orber_nodes() -> RetVal

Types:

• RetVal = [node()]

This function returns the list of node names that this orber domain consists of.

install(NodeList) -> ok
install(NodeList, Options) -> ok

- NodeList = [node()]
- Options = [Option]
- Option = {install_timeout, Timeout} | {ifr_storage_type, TableType} |
 {nameservice_storage_type, TableType} | {initialreferences_storage_type, TableType}
- Timeout = infinity | integer()

Orber Reference Manual orber

• TableType = disc_copies | ram_copies

This function installs all the necessary mnesia tables and load default data in some of them. If one or more Orber tables already exists the installation fails. The function *uninstall* may be used, if it is safe, i.e., no other application is running Orber.

Preconditions:

- a mnesia schema must exist before the installation
- mnesia is running on the other nodes if the new installation shall be a multi node domain

Mnesia will be started by the function if it is not already running on the installation node and if it was started it will be stopped afterwards.

The options that can be sent to the installation program is:

- {install_timeout, Timeout} this timeout is how long we will wait for the tables to be created. The Timeout value can be *infinity* or an integer number in milliseconds. Default is infinity.
- {ifr_storage_type, TableType} this option sets the type of tables used for the interface repository. The TableType can be disc_copies or ram_copies. Default is disc_copies.
- {initialreferences_storage_type, TableType} this option sets the type of table used for storing initial references. The TableType can be disc_copies or ram_copies. Default is ram_copies.
- {nameservice_storage_type, TableType} the default behavior of Orber is to install the NameService as ram_copies. This option makes it possible to change this to disc_copies. But the user should be aware of that if a node is restarted, all local object references stored in the NameService is not valid. Hence, you cannot switch to disc_copies and expect exactly the same behavior as before.

uninstall() -> ok

This function stops the Orber application, terminates all server objects and removes all Orber related mnesia tables.

Note: Since other applications may be running on the same node using mnesia *uninstall* will not stop the mnesia application.

add_node(Node, Options) -> RetVal

- Node = node()
- Options = IFRStorageType | [KeyValue]
- IFRStorageType = StorageType
- StorageType = disc_copies | ram_copies
- KeyValue = {ifr_storage_type, StorageType} | {initialreferences_storage_type, StorageType} | {nameservice_storage_type, StorageType} | {type, Type}
- Type = temporary | permanent
- $RetVal = ok \mid exit()$

This function add given node to a existing Orber node group and starts Orber on the new node. orber:add_node is called from a member in the Orber node group.

Preconditions for new node:

- Erlang started on the new node using the option -mnesia extra_db_nodes, e.g., erl -sname new_node_name -mnesia extra_db_nodes ConnectToNodes_List
- The new node's domain name is the same for the nodes we want to connect to.
- Mnesia is running on the new node (no new schema created).
- If the new node will use disc_copies the schema type must be changed using: mnesia:change_table_copy_type(schema, node(), disc_copies).

Orber will be started by the function on the new node.

Fails if:

- Orber already installed on given node.
- Mnesia not started as described above on the new node.
- Impossible to copy data in Mnesia tables to the new node.
- Not able to start Orber on the new node, due to, for example, the iiop_port is already in use.

The function do not remove already copied tables after a failure. Use orber:remove_node to remove these tables.

remove_node(Node) -> RetVal

Types:

- Node = node()
- RetVal = ok | exit()

This function removes given node from a Orber node group. The Mnesia application is not stopped.

configure(Key, Value) -> ok | {'EXIT', Reason}

Types:

- Key = orbDefaultInitRef | orbInitRef | giop_version | iiop_timeout | iiop_connection_timeout | iiop_setup_connection_timeout | iiop_in_connection_timeout | objectkeys_gc_time | orber_debug_level
- Value = allowed value associated with the given key

This function allows the user to configure Orber in, for example, an Erlang shell. It is possible to invoke configure at any time the keys specified above.

Any other key must be set before installing and starting Orber.

Trying to change the configuration in any other way is *NOT* allowed since it may affect the behavior of Orber.

For more information regarding allowed values, see configuration settings [page 14] in the User's Guide.

Orber Reference Manual orber

Note:

Configuring the IIOP timeout values will not affect already existing connections. If you want a guaranteed uniform behavior, you must set these parameters from the start.

orber_acl

Erlang Module

This module contains functions intended for analyzing Access Control List (ACL) filters. The filters uses a extended format of Classless Inter Domain Routing (CIDR). For example, "123.123.123.10" limits the connection to that particular host, while "123.123.10/17" allows connections to or from any host equal to the 17 most significant bits. Orber also allow the user to specify a certain port or port range, for example, "123.123.123.10/17#4001" and "123.123.10/17#4001/5001" respectively. IPv4 or none compressed IPv6 strings are accepted.

Exports

```
match(IP, Direction) -> boolean()
match(IP, Direction, GetInfo) -> Reply
```

Types:

- IP = tuple() | [integer()]
- Direction = tcp_in | ssl_in | tcp_out | ssl_out
- GetInfo = boolean()
- Reply = boolean() | {boolean(), [Interface], PortInfo}
- Interface = string()
- PortInfo = integer() | {integer(), integer()}

If GetInfo is not supplied or set to false, this operation returns a boolean which tells if the IPv4 or IPv6 address would pass the ACL filter, defined by the iiop_acl configuration parameter, or not. When GetInfo is set to true, a tuple which, besides the boolean that tells if access was granted, also include the defined interfaces and port(s). This operation requires that Orber is running and can be used on a live node to determine if Orber has been properly configured.

```
verify(IP, Filter, Family) -> Reply
```

- IP = string()
- Filter = string()
- Family = inet | inet6
- Reply = true | {false, From, To} | {error, string()}
- From = string()
- To = string()

Orber Reference Manual orber_acl

This operation returns true if the IPv4 or IPv6 address would pass the supplied ACL. If that is not the case, a tuple containing the accepted range is returned. This operation should only be used for test purposes.

range(Filter, Family) -> Reply

Types:

- Filter = string()
- Family = inet | inet6
- Reply = {ok, From, To} | {error, string()}
- From = string()
- To = string()

Returns the range of accepted IP addresses based on the supplied filter. This operation should only be used for test purposes.

orber_diagnostics

Erlang Module

This module contains functions which makes it possible to run simple tests.

Warning:

Functions exported by this module may only be used during test and development phase.

Exports

```
nameservice() -> Result
nameservice(Flags) -> Result
```

Types:

- Flags = integer()
- Result = ok | {'EXCEPTION', E}

Displays all objects stored in the NameService. Existent checks are, per default, also performed on all local objects. This can also be activated for external objects by setting the flag 16#01. The displayed information is the stringified Name described in CosNaming_NamingContextExt [page 121], non existent status (true | false | external | undefined) and the IFR-Id:

```
host/
host/resources/
host/resources/MyObj/ [false] IDL:MyMod/MyIntf:1.0
```

missing_modules() -> Count

Types:

• Count = integer()

This operation list missing modules generated by IC and required by Orber. Requires that all API:s are registered in the IFR.

Orber Reference Manual orber_ifr

orber_ifr

Erlang Module

This module contains functions for managing the Interface Repository (IFR). This documentation should be used in conjunction with the documentation in chapter 6 of *CORBA* 2.3. Whenever the term IFR object is used in this manual page, it refers to a pseudo object used only for interaction with the IFR rather than a CORBA object.

Initialisation of the IFR

The following functions are used to initialise the Interface Repository and to obtain the initial reference to the repository.

Exports

init(Nodes,Timeout) -> ok

Types:

- Nodes = list()
- Timeout = integer() | infinity

This function should be called to initialise the IFR. It creates the necessary mnesia-tables. A mnesia schema should exist, and mnesia must be running.

find_repository() -> #IFR_Repository_objref

Find the IFR object reference for the Repository. This reference should be used when adding objects to the IFR, and when extracting information from the IFR. The first time this function is called, it will create the repository and all the primitive definitions.

General methods

The following functions are the methods of the IFR. The first argument is always an #IFR_objref, i.e. the IFR (pseudo)object on which to apply this method. These functions are useful when the type of IFR object is not know, but they are somewhat slower than the specific functions listed below which only accept a particular type of IFR object as the first argument.

Exports

get_def_kind(Objref) -> Return

Types:

- Objref = #IFR_objref
- Return = atom() (one of dk_none, dk_all, dk_Attribute, dk_Constant, dk_Exception, dk_Interface, dk_Module, dk_Operation, dk_Typedef, dk_Alias, dk_Struct, dk_Union, dk_Enum, dk_Primitive, dk_String, dk_Wstring, dk_Fixed, dk_Sequence, dk_Array, dk_Repository)

Objref is an IFR object of any kind. Returns the definition kind of the IFR object.

destroy(Objref) -> Return

Types:

- Objref = #IFR_object
- Return = tuple()

Objref is an IFR object of any kind except IRObject, Contained and Container. Destroys that object and its contents (if any). Returns whatever mnesia:transaction returns.

get_id(Objref) -> Return

Types:

- Objref = #IFR_object
- Return = string()

Objref is an IFR object of any kind that inherits from Contained. Returns the repository id of that object.

set_id(Objref,Id) -> ok

Types:

- Objref = #IFR_object
- Id = string()

Objref is an IFR object of any kind that inherits from Contained. Sets the repository id of that object.

get_name(Objref) -> Return

Types:

- Objref = #IFR_object
- Return = string()

Objref is an IFR object of any kind that inherits from Contained. Returns the name of that object.

set_name(Objref,Name) -> ok

- Objref = #IFR_object
- Name = string()

Orber Reference Manual orber_ifr

Objref is an IFR object of any kind that inherits from Contained. Sets the name of that object.

get_version(Objref) -> Return

Types:

- Objref = #IFR_object
- Return = string()

Objref is an IFR object of any kind that inherits from Contained. Returns the version of that object.

set_version(Objref, Version) -> ok

Types:

- Objref = #IFR_object
- Version = string()

Objref is an IFR object of any kind that inherits from Contained. Sets the version of that object.

get_defined_in(Objref) -> Return

Types:

- Objref = #IFR_object
- Return = #IFR_Container_objref

Objref is an IFR object of any kind that inherits from Contained. Returns the Container object that the object is defined in.

get_absolute_name(Objref) -> Return

Types:

- Objref = #IFR_object
- Return = string()

Objref is an IFR object of any kind that inherits from Contained. Returns the absolute (scoped) name of that object.

get_containing_repository(Objref) -> Return

Types:

- Objref = #IFR_object
- Return = #IFR_Repository_objref

Objref is an IFR object of any kind that inherits from Contained. Returns the Repository that is eventually reached by recursively following the object's defined_in attribute.

describe(Objref) -> Return

- Objref = #IFR_object
- Return = tuple() (a contained_description record) | {exception, _}

Objref is an IFR object of any kind that inherits from Contained. Returns a tuple describing the object.

move(Objref,New_container,New_name,New_version) -> Return

Types:

- Objref = #IFR_objref
- New_container = #IFR_Container_objref
- New_name = string()
- New_version = string()
- Return = ok | {exception, _}

Objref is an IFR object of any kind that inherits from Contained. New_container is an IFR object of any kind that inherits from Container. Removes Objref from its current Container, and adds it to New_container. The name attribute is changed to New_name and the version attribute is changed to New_version.

lookup(Objref,Search_name) -> Return

Types:

- Objref = #IFR_objref
- Search_name = string()
- Return = #IFR_object

Objref is an IFR object of any kind that inherits from Container. Returns an IFR object identified by search_name (a scoped name).

contents(Objref,Limit_type,Exclude_inherited) -> Return

Types:

- Objref = #IFR_objref
- Limit_type = atom() (one of dk_none, dk_all, dk_Attribute, dk_Constant, dk_Exception, dk_Interface, dk_Module, dk_Operation, dk_Typedef, dk_Alias, dk_Struct, dk_Union, dk_Enum, dk_Primitive, dk_String, dk_Wstring, dk_Fixed, dk_Sequence, dk_Array, dk_Repository)
- Exclude_inherited = atom() (true or false)
- Return = list() (a list of IFR#_objects)

Objref is an IFR object of any kind that inherits from Container. Returns the contents of that IFR object.

- Objref = #IFR_objref
- Search_name = string()
- Levels_to_search = integer()
- Limit_type = atom() (one of dk_none, dk_all, dk_Attribute, dk_Constant, dk_Exception, dk_Interface, dk_Module, dk_Operation, dk_Typedef, dk_Alias, dk_Struct, dk_Union, dk_Enum, dk_Primitive, dk_String, dk_Wstring, dk_Fixed, dk_Sequence, dk_Array, dk_Repository)
- Exclude_inherited = atom() (true or false)

Orber Reference Manual orber_ifr

• Return = list() (a list of #IFR_objects)

Objref is an IFR object of any kind that inherits from Container. Returns a list of #IFR_objects with an id matching Search_name.

describe_contents(Objref,Limit_type,Exclude_inherited,Max_returned_objs) -> Return

Types:

- Objref = #IFR_objref
- Limit_type = atom() (one of dk_none, dk_all, dk_Attribute, dk_Constant, dk_Exception, dk_Interface, dk_Module, dk_Operation, dk_Typedef, dk_Alias, dk_Struct, dk_Union, dk_Enum, dk_Primitive, dk_String, dk_Wstring, dk_Fixed, dk_Sequence, dk_Array, dk_Repository)
- Exclude_inherited = atom() (true or false)
- Return = list() (a list of tuples (contained_description records) | {exception, _}

Objref is an IFR object of any kind that inherits from Container. Returns a list of descriptions of the IFR objects in this Container's contents.

create_module(Objref,Id,Name,Version) -> Return

Types:

- Objref = #IFR_objref
- Id = string()
- Name = string()
- Version = string()
- Return = #IFR_ModuleDef_objref

Objref is an IFR object of any kind that inherits from Container. Creates an IFR object of the type ModuleDef.

create_constant(Objref,Id,Name,Version,Type,Value) -> Return

Types:

- Objref = #IFR_objref
- Id = string()
- Name = string()
- Version = string()
- Type = #IFR_IDLType_objref
- Value = any()
- Return = #IFR_ConstantDef_objref

Objref is an IFR object of any kind that inherits from Container. Creates an IFR object of the type ConstantDef.

create_struct(Objref,Id,Name,Version,Members) -> Return

- Objref = #IFR_objref
- Id = string()
- Name = string()
- Version = string()
- Members = list() (list of structmember records)

• Return = #IFR_StructDef_objref

Objref is an IFR object of any kind that inherits from Container. Creates an IFR object of the type StructDef.

create_union(Objref,Id,Name,Version,Discriminator_type,Members) -> Return

Types:

- Objref = #IFR_objref
- Id = string()
- Name = string()
- Version = string()
- Discriminator_type = #IFR_IDLType_Objref
- Members = list() (list of unionmember records)
- Return = #IFR_UnionDef_objref

Objref is an IFR object of any kind that inherits from Container. Creates an IFR object of the type UnionDef.

create_enum(Objref,Id,Name,Version,Members) -> Return

Types:

- Objref = #IFR_objref
- Id = string()
- Name = string()
- Version = string()
- Members = list() (list of strings)
- Return = #IFR_EnumDef_objref

Objref is an IFR object of any kind that inherits from Container. Creates an IFR object of the type EnumDef.

create_alias(Objref,Id,Name,Version,Original_type) -> Return

Types:

- Objref = #IFR_objref
- Id = string()
- Name = string()
- Version = string()
- Original_type = #IFR_IDLType_Objref
- Return = #IFR_AliasDef_objref

Objref is an IFR object of any kind that inherits from Container. Creates an IFR object of the type AliasDef.

create_interface(Objref,Id,Name,Version,Base_interfaces) -> Return

- Objref = #IFR_objref
- Id = string()
- Name = string()
- Version = string()

Orber Reference Manual orber_ifr

- Base_interfaces = list() (a list of IFR_InterfaceDef_objrefs that this interface inherits from
- Return = #IFR_InterfaceDef_objref

Objref is an IFR object of any kind that inherits from Container. Creates an IFR object of the type InterfaceDef.

create_exception(Objref,Id,Name,Version,Members) -> Return

Types:

- Objref = #IFR_objref
- Id = string()
- Name = string()
- Version = string()
- Members = list() (list of structmember records)
- Return = #IFR_ExceptionDef_objref

Objref is an IFR object of any kind that inherits from Container. Creates an IFR object of the type ExceptionDef.

get_type(Objref) -> Return

Types:

- Objref = #IFR_objref
- Return = tuple() (a typecode tuple)

Objref is an IFR object of any kind that inherits from IDLType or an IFR object of the kind ConstantDef, ExceptionDef or AttributeDef. Returns the typecode of the IFR object.

lookup_id(Objref,Search_id) -> Return

Types:

- Objref = #IFR_Repository_objref
- Search_id = string()
- Return = #IFR_objref

Returns an IFR object matching the Search_id.

get_primitive(Objref,Kind) -> Return

Types:

- Objref = #IFR_Repository_objref
- Kind = atom() (one of pk_null, pk_void, pk_short, pk_long, pk_ushort, pk_ulong, pk_float, pk_double, pk_boolean, pk_char, pk_octet, pk_any, pk_TypeCode, pk_Principal, pk_string, pk_wstring, pk_fixed, pk_objref)
- Return = #IFR_PrimitiveDef_objref

Returns a PrimitiveDef of the specified kind.

create_string(Objref,Bound) -> Return

Types:

• Objref = #IFR_Repository_objref

- Bound = integer() (unsigned long /= 0)
- Return = #IFR_StringDef_objref

Creates an IFR objref of the type StringDef.

create_wstring(Objref,Bound) -> Return

Types:

- Objref = #IFR_Repository_objref
- Bound = integer() (unsigned long /= 0)
- Return = #IFR_WstringDef_objref

Creates an IFR objref of the type WstringDef.

create_fixed(Objref,Digits,Scale) -> Return

Types:

- Objref = #IFR_Repository_objref
- Digits = Scale = integer()
- Return = #IFR_FixedDef_objref

Creates an IFR objref of the type FixedDef.

create_sequence(Objref,Bound,Element_type) -> Return

Types:

- Objref = #IFR_Repository_objref
- Bound = integer() (unsigned long)
- Element_type = #IFR_IDLType_objref
- Return = #IFR_SequenceDef_objref

Creates an IFR objref of the type SequenceDef.

create_array(Objref,Length,Element_type) -> Return

Types:

- Objref = #IFR_Repository_objref
- Bound = integer() (unsigned long)
- Element_type = #IFR_IDLType_objref
- Return = #IFR_ArrayDef_objref

Creates an IFR objref of the type ArrayDef.

create_idltype(Objref,Typecode) -> Return

Types:

- Objref = #IFR_Repository_objref
- Typecode = tuple() (a typecode tuple)
- Return = #IFR_IDLType_objref

Creates an IFR objref of the type IDLType.

get_type_def(Objref) -> Return

Orber Reference Manual orber_ifr

- Objref = #IFR_objref
- Return = #IFR_IDLType_objref

Objref is an IFR object of the kind ConstantDef or AttributeDef. Returns an IFR object of the type IDLType describing the type of the IFR object.

set_type_def(Objref,TypeDef) -> Return

Types:

- Objref = #IFR_objref
- TypeDef = #IFR_IDLType_objref
- Return = ok | {exception, _}

Objref is an IFR object of the kind ConstantDef or AttributeDef. Sets the type_def of the IFR Object.

get_value(Objref) -> Return

Types:

- Objref = #IFR_ConstantDef_objref
- Return = any()

Returns the value attribute of an IFR Object of the type ConstantDef.

set_value(Objref, Value) -> Return

Types:

- Objref = #IFR_ConstantDef_objref
- Value = any()
- Return = ok | {exception, _}

Sets the value attribute of an IFR Object of the type ConstantDef.

get_members(Objref) -> Return

Types:

- Objref = #IFR_objref
- Return = list()

Objref is an IFR object the kind StructDef, UnionDef, EnumDef or ExceptionDef. For StructDef, UnionDef and ExceptionDef: Returns a list of structmember records that are the constituent parts of the object. For EnumDef: Returns a list of strings describing the enumerations.

set_members(Objref,Members) -> Return

- Objref = #IFR_objref
- Members = list()
- Return = ok | {exception, _}

Objref is an IFR object the kind StructDef, UnionDef, EnumDef or ExceptionDef. For StructDef, UnionDef and ExceptionDef: Members is a list of structmember records. For EnumDef: Members is a list of strings describing the enumerations. Sets the members attribute, which are the constituent parts of the exception.

get_discriminator_type(Objref) -> Return

Types:

- Objref = #IFR_UnionDef_objref
- Return = tuple() (a typecode tuple)

Returns the discriminator typecode of an IFR object of the type UnionDef.

get_discriminator_type_def(Objref) -> Return

Types:

- Objref = #IFR_UnionDef_objref
- Return = #IFR_IDLType_objref

Returns an IFR object of the type IDLType describing the discriminator type of an IFR object of the type UnionDef.

set_discriminator_type_def(Objref,TypeDef) -> Return

Types:

- Objref = #IFR_UnionDef_objref
- Return = #IFR_IDLType_objref

Sets the attribute discriminator_type_def, an IFR object of the type IDLType describing the discriminator type of an IFR object of the type UnionDef.

get_original_type_def(Objref) -> Return

Types:

- Objref = #IFR_AliasDef_objref
- Return = #IFR_IDLType_objref

Returns an IFR object of the type IDLType describing the original type.

set_original_type_def(Objref,TypeDef) -> Return

Types:

- Objref = #IFR_AliasDef_objref
- Typedef = #IFR_IDLType_objref
- Return = ok | {exception, _}

Sets the original_type_def attribute which describes the original type.

get_kind(Objref) -> Return

- Objref = #IFR_PrimitiveDef_objref
- Return = atom()

Orber Reference Manual orber_ifr

Returns an atom describing the primitive type (See CORBA 2.0 p 6-21).

get_bound(Objref) -> Return

Types:

- Objref = #IFR_objref
- Return = integer (unsigned long)

Objref is an IFR object the kind StringDef or SequenceDef. For StringDef: returns the maximum number of characters in the string. For SequenceDef: Returns the maximum number of elements in the sequence. Zero indicates an unbounded sequence.

set_bound(Objref,Bound) -> Return

Types:

- Objref = #IFR_objref
- Bound = integer (unsigned long)
- Return = ok | {exception, _}

Objref is an IFR object the kind StringDef or SequenceDef. For StringDef: Sets the maximum number of characters in the string. Bound must not be zero. For SequenceDef: Sets the maximum number of elements in the sequence. Zero indicates an unbounded sequence.

get_element_type(Objref) -> Return

Types:

- Objref = #IFR_objref
- Return = tuple() (a typecode tuple)

Objref is an IFR object the kind SequenceDef or ArrayDef. Returns the typecode of the elements in the IFR object.

get_element_type_def(Objref) -> Return

Types:

- Objref = #IFR_objref
- Return = #IFR_IDLType_objref

Objref is an IFR object the kind SequenceDef or ArrayDef. Returns an IFR object of the type IDLType describing the type of the elements in Objref.

set_element_type_def(Objref,TypeDef) -> Return

Types:

- Objref = #IFR_objref
- TypeDef = #IFR_IDLType_objref
- Return = ok | {exception, _}

Objref is an IFR object the kind SequenceDef or ArrayDef. Sets the element_type_def attribute, an IFR object of the type IDLType describing the type of the elements in Objref.

get_length(Objref) -> Return

Types:

- Objref = #IFR_ArrayDef_objref
- Return = integer() (unsigned long)

Returns the number of elements in the array.

set_length(Objref,Length) -> Return

Types:

- Objref = #IFR_ArrayDef_objref
- Length = integer() (unsigned long)

Sets the number of elements in the array.

get_mode(Objref) -> Return

Types:

- Objref = #IFR_objref
- Return = atom()

Objref is an IFR object the kind AttributeDef or OperationDef. For AttributeDef: Return is an atom ('ATTR_NORMAL' or 'ATTR_READONLY') specifying the read/write access for this attribute. For OperationDef: Return is an atom ('OP_NORMAL' or 'OP_ONEWAY') specifying the mode of the operation.

set_mode(Objref,Mode) -> Return

Types:

- Objref = #IFR_objref
- Mode = atom()
- Return = ok | {exception, _}

Objref is an IFR object the kind AttributeDef or OperationDef. For AttributeDef: Sets the read/write access for this attribute. Mode is an atom ('ATTR_NORMAL' or 'ATTR_READONLY'). For OperationDef: Sets the mode of the operation. Mode is an atom ('OP_NORMAL' or 'OP_ONEWAY').

get_result(Objref) -> Return

Types:

- Objref = #IFR_OperationDef_objref
- Return = tuple() (a typecode tuple)

Returns a typecode describing the type of the value returned by the operation.

get_result_def(Objref) -> Return

Types:

- Objref = #IFR_OperationDef_objref
- Return = #IFR_IDLType_objref

Returns an IFR object of the type IDLType describing the type of the result.

set_result_def(Objref,ResultDef) -> Return

Orber Reference Manual orber_ifr

Types:

- Objref = #IFR_OperationDef_objref
- ResultDef = #IFR_IDLType_objref
- Return = ok | {exception, _}

Sets the type_def attribute, an IFR Object of the type IDLType describing the result.

get_params(Objref) -> Return

Types:

- Objref = #IFR_OperationDef_objref
- Return = list() (list of parameter description records)

Returns a list of parameter description records, which describes the parameters of the OperationDef.

set_params(Objref,Params) -> Return

Types:

- Objref = #IFR_OperationDef_objref
- Params = list() (list of parameterdescription records)
- Return = ok | {exception, _}

Sets the params attribute, a list of parameter description records.

get_contexts(Objref) -> Return

Types:

- Objref = #IFR_OperationDef_objref
- Return = list() (list of strings)

Returns a list of context identifiers for the operation.

set_contexts(Objref,Contexts) -> Return

Types:

- Objref = #IFR_OperationDef_objref
- Contexts = list() (list of strings)
- Return = ok | {exception, _}

Sets the context attribute for the operation.

get_exceptions(Objref) -> Return

Types:

- Objref = #IFR_OperationDef_objref
- Return = list() (list of #IFR_ExceptionDef_objrefs)

Returns a list of exception types that can be raised by this operation.

set_exceptions(Objref,Exceptions) -> Return

Types:

- Objref = #IFR_OperationDef_objref
- Exceptions = list() (list of #IFR_ExceptionDef_objrefs)

• Return = ok | {exception, _}

Sets the exceptions attribute for this operation.

get_base_interfaces(Objref) -> Return

Types:

- Objref = #IFR_InterfaceDef_objref
- Return = list() (list of #IFR_InterfaceDef_objrefs)

Returns a list of InterfaceDefs from which this InterfaceDef inherits.

set_base_interfaces(Objref,BaseInterfaces) -> Return

Types:

- Objref = #IFR_InterfaceDef_objref
- BaseInterfaces = list() (list of #IFR_InterfaceDef_objrefs)
- Return = ok | {exception, _}

Sets the BaseInterfaces attribute.

is_a(Objref,Interface_id) -> Return

Types:

- Objref = #IFR_InterfaceDef_objref
- Interface_id = #IFR_InterfaceDef_objref
- Return = atom() (true or false)

Returns true if the InterfaceDef either is identical to or inherits from Interface_id.

describe_interface(Objref) -> Return

Types:

- Objref = #IFR_InterfaceDef_objref
- Return = tuple() (a fullinterfacedescription record)

Returns a full inter face description record describing the InterfaceDef.

create_attribute(Objref,Id,Name,Version,Type,Mode) -> Return

Types:

- Objref = #IFR_InterfaceDef_objref
- Id = string()
- Name = string()
- Version = string()
- Type = #IFR_IDLType_objref
- Mode = atom() ('ATTR_NORMAL' or 'ATTR_READONLY')
- Return = #IFR_AttributeDef_objref

Creates an IFR object of the type AttributeDef contained in this InterfaceDef.

Types:

Orber Reference Manual orber_ifr

- Objref = #IFR_InterfaceDef_objref
- Id = string()
- Name = string()
- Version = string()
- Result = #IFR_IDLType_objref
- Mode = atom() ('OP_NORMAL' or 'OP_ONEWAY')
- Params = list() (list of parameterdescription records)
- Exceptions = list() (list of #IFR_ExceptionDef_objrefs)
- Contexts = list() (list of strings)
- Return = $\#IFR_OperationDef_objref$

Creates an IFR object of the type OperationDef contained in this InterfaceDef.

orber_tc

Erlang Module

This module contains some functions that gives support in creating IDL typecodes that can be used in for example the any types typecode field. For the simple types it is meaningless to use this API but the functions exist to get the interface complete.

The type TC used below describes an IDL type and is a tuple according to the to the Erlang language mapping.

Exports

```
null() -> TC
void() -> TC
short() -> TC
unsigned_short() -> TC
long() -> TC
unsigned_long() -> TC
long_long() -> TC
unsigned_long_long() -> TC
wchar() -> TC
float() -> TC
double() -> TC
boolean() -> TC
char() -> TC
octet() -> TC
any() -> TC
typecode() -> TC
principal() -> TC
```

These functions return the IDL typecodes for simple types.

```
object_reference(Id, Name) -> TC
```

Types:

- Id = string() the repository ID
- Name = string() the type name of the object

Function returns the IDL typecode for object_reference.

```
struct(Id, Name, ElementList) -> TC
```

Orber Reference Manual orber_tc

Types:

- Id = string() the repository ID
- Name = string() the type name of the struct
- ElementList = [{MemberName, TC}] a list of the struct elements
- MemberName = string() the element name

Function returns the IDL typecode for struct.

union(Id, Name, DiscrTC, Default, ElementList) -> TC

Types:

- Id = string() the repository ID
- Name = string() the type name of the union
- DiscrTC = TC the typecode for the unions discriminant
- \bullet Default = integer() a value that indicates which tuple in the element list that is default (value <0 means no default)
- ElementList = [{Label, MemberName, TC}] a list of the union elements
- Label = term() the label value should be of the *DiscrTC* type
- MemberName = string() the element name

Function returns the IDL typecode for union.

enum(Id, Name, ElementList) -> TC

Types:

- Id = string() the repository ID
- Name = string() the type name of the enum
- ElementList = [MemberName] a list of the enums elements
- MemberName = string() the element name

Function returns the IDL typecode for enum.

string(Length) -> TC

Types:

• Length = integer() the length of the string (0 means unbounded)

Function returns the IDL typecode for string.

wstring(Length) -> TC

Types:

• Length = integer()
the length of the wstring (0 means unbounded)

Function returns the IDL typecode for wstring.

fixed(Digits, Scale) -> TC

Types:

• Digits = Scale = integer() the digits and scale parameters of a Fixed type

Function returns the IDL typecode for fixed.

sequence(ElemTC, Length) -> TC

Types:

• ElemTC = TC the typecode for the sequence elements

• Length = integer()
the length of the sequence (0 means unbounded)

Function returns the IDL typecode for sequence.

array(ElemTC, Length) -> TC

Types:

• ElemTC = TC the typecode for the array elements

• Length = integer() the length of the array

Function returns the IDL typecode for array.

alias(Id, Name, AliasTC) -> TC

Types:

- Id = string() the repository ID
- Name = string() the type name of the alias
- AliasTC = TC the typecode for the type which the alias refer to

Function returns the IDL typecode for alias.

exception(Id, Name, ElementList) -> TC

Types:

• Id = string() the repository ID Orber Reference Manual orber_tc

- Name = string() the type name of the exception
- ElementList = [{MemberName, TC}] a list of the exception elements
- MemberName = string() the element name

Function returns the IDL typecode for exception.

```
get_tc(Object) -> TC
get_tc(Id) -> TC
```

Types:

- Object = record()
 an IDL specified struct, union or exception
- Id = string() the repository ID

If the get_tc/1 gets a record that is and IDL specified struct, union or exception as a parameter it returns the typecode.

If the parameter is a repository ID it uses the Interface Repository to get the typecode.

```
check_tc(TC) -> boolean()
```

Function checks the syntax of an IDL typecode.

List of Figures

| 2.1 | Figure 1: Orber Dependencies and Structure | 6 |
|------|--|----|
| 2.2 | Figure 2: ORB interface between Java and Erlang Environment Nodes. | 7 |
| 2.3 | Figure 1: How the Object Request Broker works. | 8 |
| 2.4 | Figure 2: IIOP communication between domains and objects | 9 |
| 3.1 | TCP Firewall With NAT | 21 |
| 5.1 | Figure 1: Contextual object relationships using the Naming Service | 46 |
| 9.1 | The Invocation Order of Interceptor Functions. | 78 |
| 10.1 | The Menu Frame | 84 |
| 10.2 | Configuration Settings | 85 |
| 10.3 | Select Type | 86 |
| 10.4 | List Registered Exceptions | 87 |
| 10.5 | Add a New Context | 88 |
| 10.6 | Delete Context | 88 |
| 10.7 | Object Stored in the NameService | 89 |
| 10.8 | Object Data | 90 |
| 10.9 | Create a New Object. | 91 |

List of Tables

| 3.1 | Orber Configuration Parameters | 15 |
|-----|--|----|
| 3.2 | Orber Environment Flags | 19 |
| 4.1 | OMG IDL basic types | 25 |
| 4.2 | OMG IDL Template and Complex Declarators | 25 |
| 4.3 | OMG IDL constructed types | 28 |
| 4.4 | OMG IDL keywords | 42 |
| 4.5 | Type Code tuples | 44 |
| 5.1 | Currently reserved key strings | 51 |
| 5.2 | Stringified Name represenation | 51 |
| 8.1 | Table 1: System Exceptions Status | 73 |

Glossary

BindingIterator

The binding iterator (Like a book mark) indicates which objects have been read from the list. Local for chapter 5.

CORBA

A specification of an architecture for a distributed object system

CORBA

Common Object Request Broker Architecture is a common communication standard developed by the OMG (Object Management Group) Local for chapter 2.

domains

A domain allows a more efficient communication protocol to be used between objects not on the same node without the need of an ORB Local for chapter 2.

IDL

Interface Definition Language - IDL is the OMG specified interface definition language, used to define the CORBA object interfaces. Local for chapter 2.

IIOP

Internet-Inter ORB Protocol Local for chapter 2.

IOR

Interoperable Object Reference Local for chapter 1.

ORB

Object Request Broker - ORB open software bus architecture specified by the OMG which allows object components to communicate in a heterogeneous environment. Local for chapter 2.

Orber domain

A domain containing several Erlang nodes, which are communicating by using the Erlang internal format. An Orber domain looks as one ORB from the environment. Local for chapter 3.

Orber installation

is the structure of the ORB or ORBs as defined during the install process is called the "installation". Local for chapter 3.

Type Code

Type Code is a full definition of a type Local for chapter 4.

Type Codes

Type codes give a complete description of the type including all its components and structure. Local for chapter 4.

Index of Modules and Functions

Modules are typed in *this way*. Functions are typed in this way. CosNaming_NamingContext, 119 activate_audit_trail/0 orber, 156 boolean/0 activate_audit_trail/1 orber_tc, 180 orber, 156 char/0 add/2 orber_tc, 180 fixed, 142 check_tc/1 add_alternate_iiop_address/3 orber_tc, 183 corba, 136 closed_in_connection/1 add_initial_service/2 interceptors, 144 corba . 134 closed_out_connection/1 add_listen_interface/2 interceptors, 144 orber, 156 configure/2 add_listen_interface/3 orber, 160 orber, 156 contents/3 add_node/2 orber_ifr, 168 orber, 159 corba alias/3 add_alternate_iiop_address/3, 136 orber_tc, 182 add_initial_service/2, 134 any create/2.131 create/0, 129 create/3, 131 create/2, 129 create/4, 131 get_typecode/1, 129 create_link/2, 131 get_value/1, 130 create_link/3, 131 set_typecode/2, 129 create_link/4, 131 set_value/2, 130 create_nil_objref/0, 132 create_subobject_key/2, 132 any/0 dispose/1, 132orber_tc, 180 get_pid/1, 133 array/2 get_subobject_key/1, 133 orber_tc, 182 list_initial_services/0,134 list_initial_services_remote/1,135 bind/3 list_initial_services_remote/2, 135 $CosNaming_NamingContext$, 118 object_to_string/1, 135 orb_init/1, 137 bind_context/3 print_object/2, 136 CosNaming_NamingContext, 118 raise/1, 133 bind_new_context/2

| remove_initial_service/1, 134 reply/2, 133 resolve_initial_references/1, 133 resolve_initial_references/2, 133 resolve_initial_references_remote/2, 134 | create/3 corba, 131 fixed, 142 create/4 corba, 131 |
|---|--|
| resolve_initial_references_remote/3, 134 string_to_object/1,135 | create_alias/5 orber_ifr , 170 |
| string_to_object/2,135 | create_array/3 orber_ifr , 172 |
| corba_object get_interface/1,138 hash/2,140 | create_attribute/6 orber_ifr, 178 |
| is_a/2, 138 is_a/3, 138 | create_constant/6 orber_ifr, 169 |
| is_equivalent/2, 139 is_nil/1, 138 is_remote/1, 139 | create_enum/5 orber_ifr, 170 |
| non_existent/1, 139 non_existent/2, 139 | <pre>create_exception/5 orber_ifr, 171</pre> |
| not_existent/1, 139 not_existent/2, 139 | create_fixed/3 orber_ifr, 172 |
| CosNaming_BindingIterator destroy/1, 115 next_n/2, 115 | create_idltype/2 orber_ifr, 172 |
| next_one/1, 115 | create_interface/5 orber_ifr, 170 |
| CosNaming_NamingContext bind/3, 118 bind_context/3, 118 | create_link/2 corba,131 |
| <pre>bind_new_context/2, 119 destroy/1, 119 list/2, 119</pre> | create_link/3 corba,131 |
| new_context/1, 119 rebind/3, 118 | create_link/4 corba,131 |
| rebind_context/3, 118 resolve/2, 118 | create_module/4 orber_ifr, 169 |
| unbind/2, 119 CosNaming_NamingContextExt | create_nil_objref/0 corba,132 |
| resolve_str/2, 121 to_name/2, 121 to_string/2, 121 | create_operation/9 orber_ifr, 178 |
| to_ur1/3, 121 create/0 | create_sequence/3 orber_ifr, 172 |
| any , 129 Iname , 148 | create_string/2 orber_ifr, 171 |
| lname_component , 150 create/2 | create_struct/5 orber_ifr , 169 |
| any , 129 corba , 131 | create_subobject_key/2 corba,132 |

| create_union/6 orber_ifr, 170 | subtract/2, 142 unary_minus/1, 142 |
|---|---|
| create_wstring/2 orber_ifr, 172 | fixed/2 orber_tc, 182 |
| deactivate_audit_trail/0 orber, 156 delete_component/2 lname, 149 | float/0 orber_tc, 180 from_idl_form/1 lname, 149 |
| describe/1 orber_ifr, 167 | <pre>get_absolute_name/1 orber_ifr , 167</pre> |
| describe_contents/4 orber_ifr, 169 | get_base_interfaces/1 orber_ifr, 178 |
| describe_interface/1 orber_ifr, 178 | get_bound/1 orber_ifr, 175 |
| destroy/1 CosNaming_BindingIterator, 115 | get_component/2 Iname, 148 |
| CosNaming_NamingContext , 119 orber_ifr , 166 | <pre>get_containing_repository/1 orber_ifr, 167</pre> |
| dispose/1 corba, 132 | get_contexts/1 orber_ifr, 177 |
| divide/2 fixed, 142 | get_def_kind/1 orber_ifr, 166 |
| domain/0 orber, 154 | <pre>get_defined_in/1 orber_ifr, 167</pre> |
| double/0 orber_tc , 180 | get_discriminator_type/1 orber_ifr, 174 |
| enum/3 orber_tc, 181 | get_discriminator_type_def/1 orber_ifr, 174 |
| equal/2 Iname, 149 | <pre>get_element_type/1 orber_ifr , 175</pre> |
| exception/3 orber_tc, 182 | <pre>get_element_type_def/1 orber_ifr , 175</pre> |
| exception_info/1 orber, 153 | <pre>get_exceptions/1 orber_ifr , 177</pre> |
| find_repository/0 orber_ifr, 165 | get_id/1 lname_component , 150 orber_ifr , 166 |
| fixed add/2, 142 | get_interface/1 corba_object,138 |
| create/3, 142 divide/2, 142 get_typecode/1, 142 | get_kind/1 Iname_component , 150 orber_ifr , 174 |
| multiply/2, 142 | get_length/1 |

orber_ifr, 175 hash/2 corba_object, 140 get_lightweight_nodes/0 orber, 153 iiop_acl/0 get_members/1 orber, 155 orber_ifr, 173 iiop_connection_timeout/0 get_mode/1 orber, 154 orber_ifr, 176 iiop_connections/0 get_name/1 orber, 155 orber_ifr, 166 iiop_connections/1 get_ORBDefaultInitRef/0 orber, 155 orber, 154 iiop_connections_pending/0 get_ORBInitRef/0 orber, 155 orber, 153 iiop_in_connection_timeout/0 get_original_type_def/1 orber, 155 orber_ifr, 174 iiop_out_ports/0 get_params/1 orber, 154 orber_ifr, 177 iiop_port/0 get_pid/1 orber, 154 corba, 133 iiop_ssl_port/0 get_primitive/2 orber, 154 orber_ifr, 171 iiop_timeout/0 get_result/1 orber, 154 orber_ifr, 176 in_reply/6 get_result_def/1 interceptors, 145 orber_ifr, 176 in_reply_encoded/6 get_subobject_key/1 interceptors, 145 corba, 133 in_request/6 get_tables/0 interceptors, 145 orber, 153 in_request_encoded/6 get_tc/1 interceptors, 145 orber_tc, 183 info/0 get_type/1 orber, 153 orber_ifr, 171 info/1 get_type_def/1 orber, 153 orber_ifr, 172 init/2 get_typecode/1 orber_ifr, 165 any, 129 insert_component/3 fixed, 142 lname, 148 get_value/1 install/1 any, 130 orber, 158 orber_ifr, 173 install/2 get_version/1 orber, 158 orber_ifr, 167

| interceptors | less_than/2, 149 |
|---|---|
| closed_in_connection/1,144 | num_components/1, 149 |
| closed_out_connection/1, 144 | to_idl_form/1,149 |
| in_reply/6, 145 | Inama component |
| in_reply_encoded/6, 145 | Iname_component create/0, 150 |
| in_request/6, 145 | get_id/1, 150 |
| in_request_encoded/6, 145 | get_ld/1, 150 get_kind/1, 150 |
| new_in_connection/3, 144 | set_id/2, 150 |
| new_out_connection/3, 144 | set_kind/2, 151 |
| out_reply/6, 146 | 500_KIRQ/ 2, 101 |
| out_reply_encoded/6,146 | long/0 |
| out_request/6, 146 | orber_tc , 180 |
| out_request_encoded/6, 146 | long_long/0 |
| is_a/2 | orber_tc , 180 |
| corba_object , 138 | |
| orber_ifr , 178 | lookup/2 |
| | orber_ifr , 168 |
| is_a/3 | lookup_id/2 |
| corba_object , 138 | orber_ifr , 171 |
| is_equivalent/2 | lockup nomo/E |
| corba_object , 139 | lookup_name/5 orber_ifr, 168 |
| is lightweight/O | Olber III , 100 |
| is_lightweight/0 orber, 153 | |
| 01be1 , 133 | match/2 |
| is_nil/1 | orber_acl , 162 |
| corba_object , 138 | match/3 |
| is_remote/1 | orber_acl , 162 |
| corba_object , 139 | missing_modules/0 |
| 3 / | orber_diagnostics , 164 |
| jump_start/1 | |
| orber, 153 | Module_Interface |
| Olber, 193 | Module_Interface:oe_create/0, 124 |
| - 4- | Module_Interface:oe_create/1, 124 |
| less_than/2 | Module_Interface:oe_create/2, 124 |
| lname , 149 | <pre>Module_Interface:oe_create_link/0,</pre> |
| list/2 | 124 |
| CosNaming_NamingContext , 119 | <pre>Module_Interface:oe_create_link/1,</pre> |
| list_initial_services/0 | 124 |
| corba, 134 | Module_Interface:oe_create_link/2, |
| COIDA, 134 | 125 |
| <pre>list_initial_services_remote/1</pre> | Module_Interface:own_functions/4, 126 |
| corba , 135 | |
| list_initial_services_remote/2 | Module_Interface:own_functions/5, 126 |
| corba , 135 | |
| | Module_Interface:typeID/0,124 Module_Interface_impl:code_change/3, |
| lname | 127 |
| create/0, 148 | Module_Interface_impl:handle_info/2, |
| delete_component/2, 149 | 127 |
| equal/2, 149 | Module_Interface_impl:init/1,126 |
| from_idl_form/1,149 | Module_Interface_impl:own_functions/4, |
| get_component/2, 148 | 127, 128 |
| insert_component/3, 148 | • |

| Module_Interface_impl:own_functions/5, | orber_diagnostics , 164 |
|---|---|
| 127, 128 Module_Interface_impl:own_functions/6, 127 | nameservice/1 orber_diagnostics, 164 |
| Module_Interface_impl:terminate/2, 127 | new_context/1 CosNaming_NamingContext , 119 |
| Module_Interface:oe_create/0 Module_Interface, 124 | <pre>new_in_connection/3 interceptors, 144</pre> |
| Module_Interface:oe_create/1 Module_Interface, 124 | <pre>new_out_connection/3 interceptors, 144</pre> |
| Module_Interface:oe_create/2 Module_Interface, 124 | next_n/2 CosNaming_BindingIterator , 115 |
| Module_Interface:oe_create_link/0 Module_Interface, 124 | next_one/1 CosNaming_BindingIterator , 115 |
| Module_Interface:oe_create_link/1 Module_Interface, 124 | non_existent/1 corba_object, 139 |
| Module_Interface:oe_create_link/2 Module_Interface, 125 | non_existent/2 corba_object, 139 |
| Module_Interface:own_functions/4 Module_Interface, 126 | not_existent/1 corba_object, 139 |
| Module_Interface:own_functions/5 Module_Interface, 126 | not_existent/2 corba_object, 139 |
| Module_Interface:typeID/0 Module_Interface, 124 | null/0 orber_tc, 180 |
| Module_Interface_impl:code_change/3 Module_Interface, 127 | num_components/1 Iname, 149 |
| Module_Interface_impl:handle_info/2 Module_Interface, 127 | object_reference/2 orber_tc, 180 |
| Module_Interface_impl:init/1 Module_Interface, 126 | object_to_string/1 corba, 135 |
| Module_Interface_impl:own_functions/4 Module_Interface, 127, 128 | objectkeys_gc_time/0 orber, 158 |
| Module_Interface_impl:own_functions/5 Module_Interface, 127, 128 | octet/0 orber_tc, 180 |
| Module_Interface_impl:own_functions/6 Module_Interface, 127 | orb_init/1 corba, 137 |
| Module_Interface_impl:terminate/2 Module_Interface, 127 | orber activate_audit_trail/0, 156 |
| move/4 orber_ifr, 168 | activate_audit_trail/1, 156 activate_audit_trail/1, 156 add_listen_interface/2, 156 |
| multiply/2 fixed, 142 | add_listen_interface/3, 156 add_node/2, 159 configure/2, 160 |
| nameservice/0 | deactivate_audit_trail/0,156 domain/0,154 |

| exception_info/1, 153 | contents/3, 168 |
|---|--|
| <pre>get_lightweight_nodes/0, 153</pre> | create_alias/5,170 |
| get_ORBDefaultInitRef/0,154 | create_array/3, 172 |
| get_ORBInitRef/0,153 | create_attribute/6,178 |
| get_tables/0, 153 | create_constant/6, 169 |
| iiop_acl/0, 155 | create_enum/5, 170 |
| iiop_connection_timeout/0, 154 | create_exception/5,171 |
| iiop_connections/0, 155 | create_fixed/3, 172 |
| iiop_connections/1, 155 | create_idltype/2, 172 |
| iiop_connections_pending/0, 155 | create_interface/5, 170 |
| iiop_in_connection_timeout/0, 155 | create_module/4, 169 |
| iiop_out_ports/0, 154 | create_operation/9,178 |
| iiop_port/0, 154 | create_sequence/3, 172 |
| | <u>-</u> |
| iiop_ssl_port/0,154 | create_string/2,171 |
| iiop_timeout/0, 154 | create_struct/5, 169 |
| info/0, 153 | create_union/6,170 |
| info/1, 153 | create_wstring/2,172 |
| install/1, 158 | describe/1, 167 |
| install/2, 158 | describe_contents/4, 169 |
| is_lightweight/0,153 | describe_interface/1,178 |
| jump_start/1,153 | destroy/1, 166 |
| objectkeys_gc_time/0, 158 | find_repository/0,165 |
| orber_nodes/0, 158 | get_absolute_name/1, 167 |
| remove_listen_interface/1,157 | <pre>get_base_interfaces/1, 178</pre> |
| remove_node/1, 160 | get_bound/1, 175 |
| secure/0, 157 | get_containing_repository/1,167 |
| set_ssl_client_certfile/1,157 | get_contexts/1,177 |
| set_ssl_client_depth/1,158 | $\mathtt{get_def_kind/1}, 166$ |
| set_ssl_client_verify/1, 158 | <pre>get_defined_in/1, 167</pre> |
| ssl_client_certfile/0, 157 | <pre>get_discriminator_type/1, 174</pre> |
| ssl_client_depth/0, 158 | <pre>get_discriminator_type_def/1, 174</pre> |
| ssl_client_verify/0,157 | get_element_type/1,175 |
| ssl_server_certfile/0, 157 | get_element_type_def/1,175 |
| ssl_server_depth/0, 158 | get_exceptions/1,177 |
| ssl_server_verify/0,157 | get_id/1, 166 |
| start/0, 152 | get_kind/1, 174 |
| start/1, 152 | get_length/1,175 |
| start_lightweight/0,152 | get_members/1, 173 |
| start_lightweight/1, 152 | get_mode/1, 176 |
| stop/0, 153 | get_name/1, 166 |
| uninstall/0, 159 | get_original_type_def/1, 174 |
| | get_params/1, 177 |
| orber_acl | get_primitive/2,171 |
| $\mathtt{match/2},162$ | get_result/1, 176 |
| $\mathtt{match/3},162$ | get_result_def/1, 176 |
| range/2, 163 | get_type/1, 171 |
| verify/3, 162 | get_type/1,171 get_type_def/1,172 |
| orber_diagnostics | 9 7- |
| ĕ | get_value/1, 173 |
| missing_modules/0, 164 | get_version/1, 167 |
| nameservice/0, 164 | init/2, 165 |
| nameservice/1, 164 | is_a/2, 178 |
| orber_ifr | lookup/2, 168 |
| | lookup_id/2, 171 |

| lookup_name/5, 168 move/4, 168 | out_reply/6 interceptors, 146 |
|---|--|
| set_base_interfaces/2, 178 set_bound/2, 175 | <pre>out_reply_encoded/6 interceptors, 146</pre> |
| <pre>set_contexts/2, 177 set_discriminator_type_def/2, 174 set_element_type_def/2, 175</pre> | out_request/6 interceptors, 146 |
| set_exceptions/2,177 set_id/2,166 set_length/2,176 | out_request_encoded/6 interceptors, 146 |
| set_members/2, 173 set_mode/2, 176 | principal/0 orber_tc, 180 |
| <pre>set_name/2, 166 set_original_type_def/2, 174 set_params/2, 177 set_result_def/2, 176</pre> | print_object/2 corba, 136 |
| set_type_def/2, 173 set_value/2, 173 set_version/2, 167 | raise/1 corba, 133 |
| orber_nodes/0 orber, 158 | range/2 orber_acl, 163 |
| orber_tc | rebind/3 CosNaming_NamingContext, 118 |
| alias/3, 182 any/0, 180 array/2, 182 | rebind_context/3 CosNaming_NamingContext, 118 |
| boolean/0, 180 char/0, 180 | remove_initial_service/1 corba, 134 |
| check_tc/1, 183 double/0, 180 enum/3, 181 | remove_listen_interface/1 orber,157 |
| exception/3, 182 fixed/2, 182 float/0, 180 | remove_node/1 orber,160 |
| get_tc/1, 183 long/0, 180 | reply/2 corba, 133 |
| long_long/0, 180 null/0, 180 | resolve/2 CosNaming_NamingContext , 118 |
| object_reference/2, 180 octet/0, 180 principal/0, 180 | resolve_initial_references/1 corba, 133 |
| sequence/2, 182 short/0, 180 | resolve_initial_references/2 corba, 133 |
| string/1, 181 struct/3, 180 typecode/0, 180 | resolve_initial_references_remote/2 corba, 134 |
| union/5, 181 unsigned_long/0, 180 unsigned_long_long/0, 180 unsigned_short/0, 180 void/0, 180 | resolve_initial_references_remote/3 corba, 134 |
| | resolve_str/2 CosNaming_NamingContextExt, 121 |
| wchar/0, 180 wstring/1, 182 | secure/0 |
| | |

orber, 157 any, 129 sequence/2 set_value/2 orber_tc, 182 any, 130 orber_ifr, 173 set_base_interfaces/2 orber_ifr, 178 set_version/2 orber_ifr, 167 set_bound/2 orber_ifr, 175 short/0 orber_tc, 180 set_contexts/2 orber_ifr, 177 ssl_client_certfile/0 orber, 157 set_discriminator_type_def/2 orber_ifr, 174 ssl_client_depth/0 orber, 158 set_element_type_def/2 orber_ifr, 175 ssl_client_verify/0 orber, 157 set_exceptions/2 orber_ifr, 177 ssl_server_certfile/0 orber, 157 set_id/2 lname_component, 150 ssl_server_depth/0 orber_ifr, 166 orber, 158 set_kind/2 ssl_server_verify/0 lname_component, 151 orber, 157 set_length/2 start/0 orber_ifr, 176 orber, 152 set_members/2 start/1 orber_ifr, 173 orber, 152 start_lightweight/0 set_mode/2 orber_ifr, 176 orber, 152 set_name/2 start_lightweight/1 orber_ifr, 166 orber, 152 stop/0 set_original_type_def/2 orber_ifr, 174 orber, 153 set_params/2 string/1 orber_ifr, 177 orber_tc, 181 set_result_def/2 string_to_object/1 orber_ifr, 176 corba, 135 set_ssl_client_certfile/1 string_to_object/2 orber, 157 corba, 135 set_ssl_client_depth/1 struct/3 orber, 158 orber_tc, 180 set_ssl_client_verify/1 subtract/2 orber, 158 fixed, 142 set_type_def/2 to_idl_form/1 orber_ifr, 173 Iname, 149 set_typecode/2

```
to_name/2
    CosNaming_NamingContextExt, 121
to_string/2
    CosNaming_NamingContextExt, 121
    CosNaming_NamingContextExt , 121
typecode/0
    orber_tc, 180
unary_minus/1
    fixed, 142
unbind/2
    CosNaming_NamingContext, 119
uninstall/0
    orber, 159
union/5
    orber\_tc, 181
unsigned_long/0
    orber_tc, 180
unsigned_long_long/0
    orber_tc, 180
unsigned_short/0
    orber_tc, 180
verify/3
    orber_acl, 162
void/0
    orber_tc, 180
wchar/0
    orber_tc, 180
wstring/1
    orber_tc, 182
```